Document downloaded from:

http://hdl.handle.net/10251/194314

This paper must be cited as:

Longo, E.; Redondi, A.; Cesana, M.; Manzoni, P. (2022). BORDER: A Benchmarking Framework for Distributed MQTT Brokers. IEEE Internet of Things. 9(18):17728-17740. https://doi.org/10.1109/JIOT.2022.3155872



The final publication is available at https://doi.org/10.1109/JIOT.2022.3155872

Copyright Institute of Electrical and Electronics Engineers

Additional Information

2 3

8

9

10 11 12

13

14

15

16

17

18

19

20

21

22

23

24

25

26

27

28

29

30

31

32

33

34

35

36

37

38

39

40

41

42

43

44

45

46

47

48

49

50

51

52

53

54

55

56

57 58

# BORDER: a Benchmarking framewORk for DistributEd MQTT bRokers

Edoardo Longo\*, Alessandro E.C. Redondi\*, Matteo Cesana\*, and Pietro Manzoni<sup>‡</sup>

\*DEIB, Politecnico di Milano, Italy - Email: {edoardo.longo, alessandroenrico.redondi, matteo.cesana}@polimi.it <sup>‡</sup>DISCA, Universitat Politècnica de València, Spain - Email: pmanzoni@disca.upv.es

Abstract-MQTT, one of the most popular application layer protocols for the IoT, works according to a publish/subscribe paradigm where clients connect to a centralized broker. Sometimes (e.g., in high scalability and low latency applications), it is required to depart from such a centralized approach and move to a distributed one, where multiple MQTT brokers cooperate together. Many MQTT brokers (both open-source or commercially available) allows to create such a distributed environment: however, it is challenging to select the right solution due to the many available choices. This paper proposes therefore BORDER (Benchmarking framewORk for DistributEd MQTT bRokers), a framework for creating and evaluating distributed architectures of MOTT brokers with realistic and customizable network topologies. Based on isolated Docker containers and emulated network components, the framework provides quantitative metrics about the overall system performance, such as end-toend latency as well as network and physical resources consumed. We use BORDER to compare five of the most popular MQTT brokers that allow the creation of distributed architectures and we release it as an open-source project to allow for reproducible researches.

*Index Terms*—MQTT, benchmarking, distributed MQTT brokers, MQTT clustering, MQTT bridging

# I. INTRODUCTION

Boosted by applications needing a lightweight, reliable and straightforward communication protocol, the Message Queuing Telemetry Transport (MQTT) has become the standard de-facto for Internet of Things (IoT) applications and M2M (Machine-to-Machine) communications. As a matter of fact, all major cloud platforms (e.g., Amazon AWS, Microsoft Azure, IBM) expose their IoT services through MQTT, and many enterprises provide MQTT-based data collection and communication solutions.

Developed by IBM in 1999, MQTT aims to transport messages between devices requiring a small code footprint and with limited network bandwidth. A MQTT client is any device, from a microcontroller up to a server, that connects to an MQTT broker for exchanging messages. The communication follows a topic-based publish/subscribe pattern with a broker acting as messages dispatcher. The broker is a central entity in charge of handling clients' connections, clients' subscriptions and data publishing on specific topics. In this way, the broker allows to decouple data generation and data consumption both in space and time, removing direct communication between the publisher of the data and the receiver (subscriber). This aspect, combined with the protocol simplicity at the client-side and the support for reliability and quality of service (QoS), makes MQTT an ideal candidate for resource-constrained application.

However, the centralised fashion of MQTT also brings drawbacks. First, the broker is typically the single point of failure of the system: no MQTT communication is possible if the broker is unavailable. Second, it does not scale well considering the massive numbers of IoT devices forecasted in the next future. Third, a network architecture with a single central broker is partially at odds with the recent interest for edge architectures such as the one envisioned by 5G cellular technologies, in which cloud services (including any broker instance) are moved to the edge, closer to the user devices to support low-latency applications.

A possible solution foresees the cooperation of multiple distributed MQTT brokers, acting as a single entity. In particular, distributed brokers are deployed on different machines and connected together over a network. The result is a single logical broker that ensures high scalability, replication, elasticity and resiliency to failures. Specifically thought for being located in cloud-based enterprises datacentres, many commercial brokers (i.e., EMQX, HiveMQ and others) already provide message distribution and clustering capabilities. Clusters of brokers ensure publishes and subscriptions forwarding between the nodes as well as advanced features, such as broker discovery or failure recovery. As a consequence, the lightweight principle of MQTT goes lost, often making communication overhead between the brokers non-negligible or increasing latency. This is unfavourable in an IoT scenario where deployments are often in constrained or frugal environments with brokers located at the edge of the network.

Other brokers, for instance the popular open-source Mosquitto implementation, use a mechanism called *bridging* to exchange publications among distributed brokers. Bridging allows to interconnect brokers and distribute publications on specific topics among them, directly exploiting MQTT primitives. On the one hand, bridging makes the system simpler and entirely MQTT based; however, it generally relies on a static configurations that may not scale in complex environments or cause message loops if not configured correctly.

Such fragmented approaches may lead to noticeably different system performance based on the environment characteristics, i.e., underlying topology, network latency, clients distribution, etc. Even if the scalability of MQTT brokers connected in a cluster has already been demonstrated, it is not clear how the network and hardware characteristics could

2

3

4

5

6

7

8

9

10

11

12

13

14

15

16

17

18

19

20

21

22

23

24

25

26

27

28

29

30

31

32

33

34

35

36

37

38

39

40

41

42

43

44

45

46

47

48

49

50

51

52

53

54

55

56

57 58 affect the overall performance.

Therefore, in this work, we present BORDER (Benchmarking framewORk for DistributEd MQTT bRokers), a framework capable of creating and evaluating clusters of MQTT brokers on an emulated realistic network that can be tuned according to the user's needs. Our contribution is twofold: first, we explain in details the benchmarking framework, which is based on the *Containernet* network emulator; second, we use BORDER to compare four popular MQTT brokers that support native clustering and two bridge-based brokers ensembles, including MQTT-ST, a distribution protocol based on the Mosquitto broker [1]. We evaluate the results using quantitative metrics about the system latency as well as network and physical resources consumed in the cluster. We release BORDER as an open source framework at *https://github.com/ANTLabpolimi/BORDER*.

The remainder of this paper is organised as follows: Section II describes the related works; Section III provides an overview of MQTT distributed scenarios as well as a detailed description of the broker implementations tested in this work. Section V describes the BORDER framework architecture as well as the evaluation metrics; in Section VI the performed experiments are described and performance among the different brokers are compared. Finally, Section VII contains concluding remarks and future research directions.

## II. RELATED WORK

Comparisons studies of the performance of MQTT brokers have been actively performed by researchers and companies. Most works focus on the benchmarking methodologies and KPIs to determine the operational performance of MQTT brokers in an IoT scenario [2], [3].

Several authors have performed comparative analyses between protocols for the IoT, discussing the criteria for selecting protocols such as MQTT, CoAP, AMQP, and HTTP [4]– [7]. The main focus of such works is generally to study the performance of the protocols in terms of end-to-end delay, bandwidth consumption and supported devices. For instance, Sommer et al. [8] leveraged a peer-to-peer communication model to select which MOM (Message-Oriented-Middleware) to use for industrial applications. They find out that AMQP, KAFKA and ZeroMQ can achieve a throuhghput of more than 1000 mps (messages per second) while MQTT (with the Ecliplse Mosquitto implementation) cannot. In particular, compared to the other candidates, Mosquitto has a lower overhead but higher latency.

In [9], the authors analyse the performance of Mosquitto and RabbitMQ in a Smart City environment. Utilizing cloudlocated brokers and Raspberry Pis as clients, authors compare the two brokers with different configurations (payload size, number of packets, bandwidth). Their results show that the server hardware features and the bandwidth consumed significantly impact the message latency, suggesting RabbitMQ for robust and low-latency applications, while Mosquitto for low data-flow ones.

The work in [10] puts Mosquitto, BevyWiseMQTT, and HiveMQ in a small-scale, single broker cloud scenario comparing their performance by subscription throughput using mqtt-stresser<sup>1</sup> and mqtt-bench<sup>2</sup>, two public available tools for MQTT benchmarking. They find no significant difference in performance when MQTT brokers are applied to small deployment scenarios. In [11], Bertrand et al. classify nine different open-source brokers by the ISO/IEC 25010 normative using a single machine testbed. From their evaluation, which includes statistical metrics but also portability, usability and maintainability, the authors recognise Mosquitto as the optimal broker between the contenders. Simulated environments are proposed in [12], where Thangavel et al. compare the traffic generated and the average delay for MOTT and CoAP changing the network packet loss rate through a network emulator (WANEM). In a withe paper, Scaleagent.com [13] benchmarks single node MQTT brokers including Mosquitto, RabbitMQ, ActiveMQ, JoramMQ to evaluate the client scalability in a multi-publisher scenario, including up to 1000 publishers and one subscriber. Similarly to our work, they evaluated the CPU usage of the server, the end-to-end latency (called message transmission latency) and the delivered throughput. With 100.000 publishers producing 100.000 messages per second, they discover that JoramMQ is the only one capable of handling such a massive amount of traffic.

Similarly, the work in [14] demonstrates that a cluster of HiveMQ brokers can handle 10 millions concurrent connections and up to 1.74 mln/sec messages in a cluster of MQTT brokers. The scenario reflects a Fan-Out test case with 10 million clients subscribing and 40 publishing clients connected to 40 HiveMQ nodes deployed on as many AWS c4.2xlarge instances. The authors perform the test, providing also insights on consumed RAM, CPU and bandwidth.

In order to solve throughput and latency problems, researchers have made multiple brokers cooperating between themselves, creating clusters of brokers [1], [15]-[22]. Table I summarises the main research contributions and products that provide such kind of distributed architectures. Distributed MQTT brokers can find several applications, from high availability and scalability clusters for massive data handling to low-latency applications developed at the edge of the network. Even if efforts to create heterogeneous clusters have been made, brokers are only supported to function for homogeneous clusters, i.e., only MQTT brokers from a single vendor cooperating with each other. Typically, each broker runs on a dedicated Virtual Machine located either on an on-premise data centre or cloud infrastructures like Amazon Web Services (AWS), Microsoft Azure or Google Cloud. Then, they are connected to each other through the network for cluster communication.

Benchmarking architectures with distributed brokers can be found in [23]–[25]. Koziolek et al. [23] created a cluster of two MQTT brokers in redundant edge gateway servers

<sup>&</sup>lt;sup>1</sup>https://github.com/inovex/mqtt-stresser

<sup>&</sup>lt;sup>2</sup>https://github.com/takanorig/mqtt-bench

 Table I

 DISTRIBUTED FEATURES OF THE MOST POPULAR MQTT BROKERS.

Broker	Cluster	Bridge	Purpose	Language	Ref.
ActiveMQ	$\checkmark$	$\checkmark$	Product	Java	[27]
D-MQTT		$\checkmark$	Research	С	[17]
DM-MQTT	Rendezv	ous system	Research	-	[18]
Emitter	$\checkmark$		Product	Go	[28]
Emma		Dynamic	Research	Java	[19]
EMQX	$\checkmark$	$\checkmark$	Product	Erlang	[29]
FogMQ	Bridg	ge-based	Research	-	[20]
HiveMQ	$\checkmark$	$\checkmark$	Product	Java	[30]
HbMQTT			Project	Python	[31]
ILDM	Exter	nal Tool	Research	-	[26]
Aedes	$\checkmark$	$\checkmark$	Project	Javascript	[32]
Mosquitto		$\checkmark$	Product	C	[33]
Moquette-io			Project	Java	[34]
MQTT-NEG	Exter	nal Tool	Research	Python	[22]
MQTT-ST		$\checkmark$	Research	С	[1]
RabbitMQ	$\checkmark$	$\checkmark$	Product	Erlang	[35]
Schmit et Al.		Dynamic	Research	С	[21]
VerneMQ	$\checkmark$	$\checkmark$	Product	Erlang	[36]

running the open-source edge virtualization platform StarlingX and orchestrated by Kubernetes (K8s). Tests with MZBench<sup>3</sup> showed that, among HiveMQ, VerneMQ and EMQX, the latter shows the highest throughput when the cluster is deployed in an 8 CPU cores limited scenario. Koziolek included additional metrics for the brokers' evaluation, such as availability, resilience, security and extensibility. Finally, Banno [26] proposes a mechanism called ILDM that enables heterogeneous MQTT brokers to cooperate with each other. In a testbed with five Mosquitto brokers, the system can improve the throughput up to four times than a single Mosquitto instance.

Rather than focusing on MQTT absolute performance, as done in the state of the art, this work offers BORDER, a benchmarking framework dedicated explicitly to real development applications for constrained/edge architectures for the IoT. To this end, in our work, we provide customization for MQTT brokers with interchangeable and isolated Docker containers and a fully personalized configuration of the network topology.

## **III. DISTRIBUTED MQTT BROKERS**

The MQTT brokers' ecosystem provides a wide range of choices, available in many different implementations and programming models. According to MQTT.org<sup>4</sup>, about 30 broker implementations are available to date, indicating the incredible success MQTT is experiencing in the last few years. Most of these brokers support natively both MQTT v3.1.1 and MQTT v5 (introduced by OASIS in 2019). In addition, other popular message platforms not originally built for MQTT (e.g., RabbitMQ, Apache Kafka), support the protocol through the addition of plug-ins to integrate the protocol functionalities.

Despite evolution and improvements, MQTT still remains a centralised protocol, with the broker acting as a single message dispatcher. This architecture may not fit well future Internet of Things applications which require scalability, location awareness, reliability and low latency. To circumvent

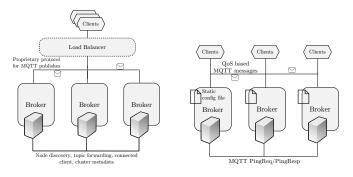


Figure 1. Distributed MQTT brokers approaches

such a single point of failure in the systems, a distributed ensemble of MQTT brokers may be created. Currently, the MQTT standard does not define any specific procedure to create such a distributed architecture; however, in the research literature as well as in products available commercially, two main design techniques are present (Figure 1): (i) clustering and (ii) bridging.

1) Clustering: A cluster of MQTT brokers is a set of brokers working together to create a single logical MOTT broker. Each broker in the cluster is generally run on a different virtual machine, usually on the cloud, and connected through the network. Load balancers are often used together with MOTT clusters to have a single entry point for all the clients. This is useful when brokers are located in data servers handling many clients with elevated message rates. As regards message distribution inside the cluster, broker vendors often use proprietary protocols and encrypted communication, making the message exchange invisible to the user. As shown in Figure 1.a, MQTT brokers clustering may also expose extra features, such as broker discovery, failure detection, message replication or other cluster status metadata. For these reasons, the clustering approach is likely to consume high volume of bandwidth and internal resources of the machine hosting the broker.

2) Bridging: In addition to clustering, MQTT provides a native (but non-standardized) mechanism to exchange messages among brokers. This mechanism is called bridging, or bridge extension, and allows a broker to forward publish messages directly to other brokers following the MQTT communication pattern. Using configuration files, it is possible to specify the IP addresses and ports of the brokers that are going to be connected to the instance that is started with that specific configuration. Once two or more brokers are connected, they can communicate with each other, forwarding publishes on specific topics. For example, a broker A, willing to receive publishes from a broker B, can subscribe to a topic (wildcard included) as a standard client. It is important to note that bridging only covers message routing between brokers, unlike clustering. Indeed, clients cannot resume their persistent sessions on other broker instances and cannot receive queued messages or unfinished QoS 1 and 2 message flows. Moreover, beyond its static nature, this approach lacks in terms of effi-

<sup>&</sup>lt;sup>3</sup>https://github.com/satori-com/mzbench

<sup>&</sup>lt;sup>4</sup>https://github.com/mqtt/mqtt.org/wiki/brokers

ciency since bridging forwards the messages on each specified connection, without the possibility of knowing a priori the topic circulating among the nodes of the system. This can also cause message loops among the brokers connected through the bridging.

## IV. EVALUATION TOOLS

For our evaluation, we select five, among the most popular, MQTT brokers to create a multi-broker environment using clustering or bridging. The candidates are implemented in different programming languages, fully supporting MQTT v3.1.1 and MQTT v5. All candidates brokers provide a free version, in some cases open-source.

1) EMOX: EMO X (Erlang/Enterprise/Elastic MOTT Broker) was launched in 2013 as an open-source project. It provides different products: an open-source broker, an enterpriseready broker, an IoT Cloud Hub. Moreover, it offers customised extendible plug-ins and compatibility with other IoT protocols such as MQTT-SN, CoAP, LwM2M. EMQX is based on the Erlang/OTP (Open Telecom Platform) platform that guarantees high availability, reliability and scalability of the implementation. EMQX supports clustering exploiting the Erlang Distribution Protocol (ErlDP) for the intra-broker message exchange. Nodes communicate over TCP/IP on port 4370 (or adjacents), periodically checking the cluster health with specific pings. Inside the cluster, brokers forward each others clients connection/disconnection, subscription/unsubscriptions; as regards message publication, the the broker forwards publishes only to the interested nodes in the cluster. EMQX implements both MQTT V3.1/V3.1.1 and V5.0 protocol specifications, and the open-source implementations are licensed under the Apache Version 2.0. EMQX products also include a lightweight variant called *EMQ X Edge* for resourceconstrained edge devices, however, the edge variant does not support clustering features.

2) VerneMQ: Developed at Octavo Labs AG in Zurich (Switzerland) in 2015. VerneMO is the successor company of Erlio GmbH. It is an open-source project (Apache License 2.0) with no commercial versions, but the company offer commercial support for enterprises; for example, among the costumers there are Microsoft and Volkswagen. VerneMQ supports clustering between MQTT brokers utilising a masterless clustering approach. In particular, there are no special nodes like masters or slaves to consider when the topology changes or nodes are removed or added. VerneMQ offers two ready Docker images based on Debian and Alpine, supporting MQTT versions up to V5.0. Similarly to EMQX, it is developed in Erlang (Erlang/OTP 21.2) and uses the ErlDP for the intra-broker message distribution over TCP/IP on the default port 4369. Also VerneMO nodes share with the others the clients' connection/disconnection, subscription/unsubscription and other session metadata.

*3) RabbitMQ:* RabbitMQ is a multi-protocol messaging broker developed from Rabbit Technologies Ltd since 2007. It initially implemented only the AMQP protocol but, now, it provides plug-ins to support STOMP and MQTT v3.1.1.

It is an open-source project and the code is released under the Mozilla Public License. In addition to the broker module, RabbitMQ includes several libraries for creating clients in different programming languages (i.e., Python, Java, PHP, C#, Go, etc.). It also provides Enterprise & Cloud Ready versions for private and public clouds. For example, it is used by the messaging platform of T-Mobile, Adidas Runtastic and other several commercial customers. Similarly to VerneMQ and EMQX, also the RabbitMQ server program is developed with the Erlang programming language and is built on the OTP framework for clustering and failover. RabbitMQ brokers are equal peers with no special nodes, where data and clients states are replicated across all the nodes in the cluster.

4) HiveMO: HiveMO is a Java-based MOTT broker that supports MQTT 3.x and MQTT 5. The company, formerly named dc-square, started in Germany in 2012 with a commercial MQTT broker. It evolves to HiveMQ in 2018 releasing the Community Edition, an open-source variant licensed under Apache 2. At present, HiveMO is available in three different editions: HiveMO Enterprise, HiveMO Professional and HiveMQ Community. With regards to commercial editions, they are available for personal evaluation with a limited number of client connections. In addition, HiveMQ provides an IoT cloud platform variant with hourly subscription fees and a Java MQTT client. The company declare to have over 130 customers including BMW and Deutsche Telekom. HiveMQ also provides a rich blog about MQTT use-cases, best practices and tutorials. Although the company claims that HiveMQ can also run on embedded devices, it has some minimum hardware requirements to work adequately: at least 4GB of RAM, 4 or more CPUs, 100GB or more free disk space. A key feature of the HiveMQ broker is the possibility to use and create custom extensions using a specific SDK. With the Cluster Discovery extension is possible to create an MQTT broker cluster that discovers automatically the components in the network. Also, the HiveMQ DNS discovery plug-in uses DNS discovery to add or remove brokers instances to the cluster at runtime. As regards cluster messages transport, HiveMQ communicates by default using TCP on port 8000 but also offers the selection between UDP and secure TCP. In addition to the clustering, HiveMQ supports bridging with a specific enterprise extension.

5) Mosquitto & MQTT-ST: Mosquitto is probably the most popular open-source MQTT broker for the IoT. Eclipse Foundation has recently released Mosquitto version 2.0, which implements the MQTT protocol versions 5.0, 3.1.1 and 3.1. Mosquitto is extremely lightweight and it is suitable both for low power single board computers and full servers. The whole broker is written in C language and the Mosquitto project also provides a C library for implementing MQTT clients. Moreover, it offers command line MQTT clients, mosquittopub and mosquittosub. Unlike the brokers above, Mosquitto does not support broker clustering; nevertheless, bridging can be used to interconnect multiple Mosquitto broker instances. In order to handle dynamically different topology, we will use MQTT-ST [1] to create a tree of brokers in a distributed fashion. In particular, MQTT-ST is a distribution protocol able to create

2

3

4

5

6

7

8

9

10

11

12

13

14

15

16

17

18

19

20

21

22

23

24

25

26

27

28

29

30

31

32

33

34

35

36

37

38

39

40

41

42

43

44

45

46

47

48

49

50

51

52

53

54

55

56

57

such a distributed architecture of brokers organised through a spanning tree. The protocol uses in-band signalling (i.e., reuses MOTT primitives for the control messages) and allows for full message replication among brokers, as well as robustness against failures. The tree of brokers is created automatically by the brokers, taking into account parameters such as interbroker latency and computational/memory resources for the optimal path computation. MQTT-ST reuses and integrates the original Mosquitto source code, directly adding the additional features for the message distribution in the broker's logic. In particular, to achieve such a distribution, MQTT-ST replaces standard CONNECT and PINGREQ/PINGRESP messages with custom ones. In a nutshell, a broker willing to create a bridge with another one transmits a crafted MOTT CONNECT message containing all the node information (e.g., IP address and port); after the connection, to create and maintain the broker tree MQTT-ST reuses PING messages as STP BPDUs. Crafted PING messages are composed of IP address of the root broker, the broker capability value, and a root path cost. Once the tree is created, MOTT-ST message distribution relies only on MQTT publish messages. In this way, the ensemble creation, management and message dissemination are entirely transparent from the clients' and users' points of view.Moreover, the tree is robust to broker failures, and it can reconfigure automatically upon malfunctions mimicking the cluster behaviour.

# V. BORDER FRAMEWORK SCENARIO

The proposed framework, called BORDER, provides an easy way for creating distributed environments of MQTT brokers for in deep performance evaluation and experimenting with topologies. In order to allow extensibility as well as isolation between the framework components, BORDER orchestrates Docker Containers in a virtual network with real end-code as well as real Linux kernel and network stack. In a nutshell, a Docker container image is a lightweight, standalone and executable package of software that includes code, system tools, system libraries and settings. BORDER nodes are MQTT brokers and clients that become containers running in the Docker Engine, bundling the image core process with configuration files and environmental variables. In such a way, Containers isolate the software from its environment and ensure that BORDER works uniformly despite hardware differences between development and staging. Furthermore, BORDER Docker images are hosted on a dedicated DockerHub cloud repository (https://hub.docker.com/ repository/docker/antlabpolimi/BORDER) for easy management and sharing of the components.

### A. Containernet

The backbone of BORDER is Containernet [37], a fork of the Mininet<sup>5</sup> network emulator. Containernet inherits all the Mininet characteristics, i.e., creating a network of virtual hosts, switches, controllers, and links for custom topologies

<sup>5</sup>http://mininet.org

testing. Furthermore, it uses Docker containers as hosts in a Mininet emulated network. In such a way, Containernet can replicate real-world environments allowing to move testbeds to real systems with minimal code changes. Using Containernet, BORDER creates flexible MQTT clusters topologies, with the possibility of adding, removing or replacing containers. Moreover, Containernet allows replacing the docker image of a specific node or pass to the container different custom configuration files. This allows BORDER to support interconnections among MQTT brokers with different topologies configurations. As regards hardware emulation, exploiting the Docker API, the proposed framework provides resource limitation to the machine, CPU control, as well as fine tuning of the RAM and pyhisical memory of each node.

# B. BORDER Architecture

The BORDER framework has been developed in Python 3.8 language exploiting the Containernet/Mininet API and the Python Docker SDK for the creations and the management of the framework components. It also uses the Containernet CLI for runtime management and control of the environment.

The framework aims at reflecting as closely as possible the network topology and the physical resources of a distributed MQTT brokers deployment. For this reason, each MQTT broker resides in a dedicated network, isolated from the others. As shown in Figure 2, the architecture is composed of three main items:

- *Router*: The router is in charge of forwarding data packets between different broker networks. BORDER separates the broker instances in different networks; thus, packets forwarding occurs thanks to routers. Each broker has a dedicated router that is in charge of the communication with the external networks. Technically, a BORDER router is a Linux node instance with IP forwarding towards the other networks enabled. Routers use IPv4 notation; at boot time the framework assigns the IP addresses following the pattern 10.R.0.0, with R the sequential ID of the router.
- *Switch*: Real networks use switches for data packets forwarding directly between devices. As one can see from Fig. 2, in BORDER, the switch act as a network dispatcher between upper layers (i.e., routers) and lower layers (i.e., MQTT broker and clients). Moreover, the switch allows to handle multiple brokers in the same local network for advanced architectures (e.g., horizontal clustering in the same network).
- *Node*: Nodes represent the server where the broker is deployed. Here, Docker images run to become containers with all the MQTT broker functionalities. BORDER passes to the node the broker configuration file (according to the instance deployed), the dedicated hostname, the IP address, port bindings and environmental variables. Also MQTT clients are deployed on dedicated nodes, separated from the MQTT broker. In this case, the instance runs a specific docker image containing the clients' functionalities.

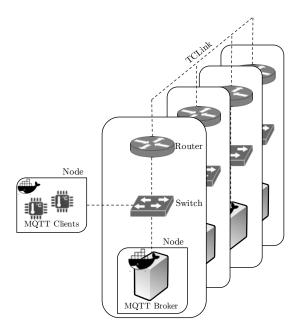


Figure 2. Details of the proposed BORDER framework architecture.

Finally, the framework items are connected through a Timing Compensated High-Speed Optical Link (TCLink), with adjustable link delay and link bandwidth parameters. In this configuration, the brokers are isolated between each other and connected only to their associated router. On top, routers are connected between themselves with a TCLink for routing between the lower layers.

#### C. BORDER broker images

We built BORDER docker images on top of the pre-existing candidates' ones, i.e. EMQX, VerneMQ, RabbitMQ, HiveMQ, Mosquitto. Except for HiveMQ, which use a custom base image, all Dockers parent images are based on Alpine Linux version 3, a lightweight and resource-efficient Linux distribution. In order to keep the docker images as close as the original ones, we only installed the networking packages needed for fulfilling the Containernet requirements<sup>6</sup> (i.e., iproute2, iperf, tcpdump, etc.). In Table II, we summarise the main characteristic of the Docker images used. As one can see, apart from HiveMQ, the other candidates use the same base OS, thus presenting minimal differences.

# D. Framework Configuration

We designed the BORDER framework to allow for different MQTT brokers hardware configurations as well as network topologies. The Python program which orchestrates BORDER generates multiple MQTT broker instances according to the parameter passed via the CLI (e.g., number of brokers and broker type). As regards network topologies, the program automatically generates a fully meshed network of brokers, where links have adjustable RTT and bandwidth. Table III

Container-Requirements-and-Compatibility

resumes the exact parameters accepted by the BORDER framework. For the simulation, the user can also define, among the others, number of publishers and subscribers connected to the brokers, publishing message rate and message number.

Taking as example the parameters used in the experiment scenario (Section VI), the framework will:

- Start the Linux Network Controller on the default port (6654);
- 2) Define the IP address for the routers in the range  $[10.100.0.0, 10.(100\langle+brokers\rangle).0.0]$ , and create the corresponding routers;
- Create switches, defining the network interface name and IP addresses;
- Start the MQTT brokers containers in the IP range [10.0.0, 10.(router).0.(brokers)]. RAM and CPU are defined by the CLI parameters.
- 5) Create the router-router, router-switch and switch-broker links with users' input parameters;
- 6) Run the Docker entrypoint of the MQTT brokers image and enable the node network interfaces;
- After a fixed time interval, check brokers networking with pings ensuring the cluster health;
- 8) Start the MQTT clients (100 subscribers and 1 publishers) and link them to the respective switches;
- 9) Finally, start the messaging process logging metrics and producing results as explained in Section VI.

### E. Metrics

The metrics used for the evaluation of the distributed MQTT brokers in an IoT scenario are the following:

a) End-to-End delay: End-to-End (E2E) delay refers to the time in seconds that a MQTT message takes to be transmitted from a publisher p to a subscriber s. In a distributed scenario, this includes: (i) the time for a message to be received by a broker, (ii) the broker queueing and processing time, (iii) the intra-broker communication (if any), and (iv) the brokersubscriber time. The delay is calculated taking the difference between the publishing timestamp and receiving timestamp at the subscriber side. Low E2E delay is fundamental in many IoT applications, especially when the latency is a concern, like edge applications where real-time actions are required (e.g., connected cars).

b) Physical Resources: Processing huge dataflows and handling the cluster of MQTT brokers are expected to be resource-intensive. This can affect the normal operation of the system to the point of creating a performance bottleneck if server resources are not dimensioned correctly. For this purpose, we evaluate the average RAM and CPU consumption of the cluster of MQTT brokers.

c) Overhead traffic: In addition to the MQTT traffic, the cluster of brokers generates a high volume of additional traffic for internal communication between the nodes of the group. The overhead traffic is composed by multiple factors: e.g. forwarding MQTT messages in the cluster, notifying new

<sup>&</sup>lt;sup>6</sup>https://github.com/containernet/containernet/wiki/

Page 7 of 12

Table II
DOCKER IMAGES OF THE MQTT BROKERS CANDIDATES.

	EMQX	VerneMQ	RabbitMQ	HiveMQ	Mosquito
Parent Image	erlang:21.3.6-alpine	alpine:3.9	alpine:3.12	openjdk:11-jre-slim	alpine:3.12
Image compressed size	56.67 MB	99.04MB	61.03 MB	222.67 MB	12.21MB
OS/arch	linux/amd64	linux/amd64	linux/amd64	linux/amd64	linux/amd64

Table III MOST RELEVANT BORDER PARAMETERS.

Parameter	Value
Number of brokers	5
RTT delay router-router link	5, 50 ms
RTT delay switch-router link	0 ms
RTT delay broker-switch link	0 ms
Broker RAM upper limit	2 GB
Number of CPU per broker	2
Number of published messages	50
Number of subscribers	100
Number of publishers	1
MQTT broker port	1883
Message publishing rate	1 msg/s
Topics name	dst/mqtt/
Message size	18 bytes
Number of simulations	10
Quality of Service (QoS)	0,1,2

clients connection, forwards client subscriptions or simply checking the cluster health. An excessive volume of traffic among the brokers may cause network saturation, increasing packets queue and system overloading.

# VI. EXPERIMENTAL RESULTS & DISCUSSION

# A. Test Infrastructure

To evaluate the broker candidates, we set up the BORDER framework on a single machine equipped with an Intel(R) Xeon(R) CPU E5-1660 with 16 CPU @ 3.00GHz and 16GB of RAM running Ubuntu 18.04. For what concern the testbed environment, each framework component is isolated in a dedicated Docker container. For each broker, we allow to use two cores and we allocated 2GB of RAM and 1GB of swap memory. As for clients (publisher and subscribers), they can use all the remaining host machine resources. As explained in Section V-C, brokers are built from their base Docker image and then embedded in the framework. For what concerns clients, the publishers are built on top of the open-source *mqtt-benchmark* tool<sup>7</sup> developed in *golang* language, whilst the subscribers exploit the *paho-mqtt* 1.5.1 library for Python 3.8.

For each scenario, tests have been run for all the MQTT QoS levels: (0,1,2) and repeated ten times to average the values and exclude outliers. The execution works as follow. First, the BORDER is started, then:

• A specific number of homogeneous MQTT brokers is started. As explained in Section V-B, each one is connected to its correspondent switch/router, and eventually, the routers are connected to each other. The architecture

<sup>7</sup>https://github.com/krylovsk/mqtt-benchmark

*broker-router-switch* is connected through emulated link creating a full mesh topology, i.e., each broker has connections to all the others through routers. We vary the RTT (Round-Trip-Time) between the routers in the range  $\{5, 50\}$ ms and we set the number of brokers in the cluster to 5. Subsequently, we wait a defined amount of rest time to allow the brokers to connect correctly.

- Upon the timer expiration, a fixed number of MQTT clients (i.e., publishers and subscribers) are connected to their correspondent broker. Clients are organised according to a fan-out configuration, with a single publisher and 100 subscribers. The topic used by clients is dst/mqtt/ corresponding to 9 bytes of overhead in the request header.
- BORDER ensures the scenario correct behaviour. Each component checks the connectivity with the others through a PING request/response exchange. If all the pings are correctly received the test-bed can start.
- A specific number of messages are published on the topic mentioned above. The publisher sends a burst of 50 messages with a constant rate of 1msg/sec with a payload of 18 bytes containing the message creation timestamp. Finally, when the subscribers receive the publications, results are logged for further evaluation and clients are disconnected.

# B. Clients' localities

To evaluate different traffic scenarios, we consider three different client configurations according to publishers and subscribers location, as shown in Figure 3:

- *Locality 100%*: this is the maximum degree of locality, meaning that all publishers and all subscribers are connected to the same broker.
- *Locality 0%*: conversely, this case represents the scenario with the minimum degree of locality, where all publishers are connected to one broker and all subscribers are connected to a different broker.
- Locality 50%: we also test an intermediate case, where publishers and subscribers are randomly distributed among the 5 brokers. In this case, we repeat the test 10 times changing each time the distribution of publishers and subscribers and we show average results with their standard deviation.

# C. Results

1) End-to-end message delay: First, we analyse the Endto-End (E2E) message delay that, as explained in Section V-E, is the average time from the generation of the publish to

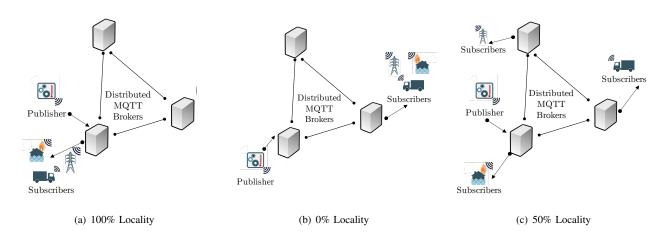


Figure 3. Distributed MQTT brokers configurations. Clients positions represent different locality scenarios.

the arrival of the message at the subscribers. The End-to-End delay is calculated at the subscriber side; when the publisher generates the message, it incapsulates into the payload the timestamp. Upon reception, the subscriber subtracts the current timestamp with the received one, obtaining the total message delay. (It is important to remember that, since all Docker containers share the same host machine clock, brokers and clients are synchronized in time). Figure 6 summarises the end-to-end delay results for each broker. The average values are shown with the 95%-confidence intervals as an indication for variations across experiments. As one can see, the two configurations, 5ms and 50ms RTT delay have a similar pattern emphasising the differences when the delay between the brokers become higher. As regards locality 100%, all the different clusters show a very limited delay, especially when the QoS is 0. RabbitMQ and VerneMQ clusters get almost double E2E message delay in the cases when locality is 100% and QoS increases to 1 and 2; however, they generally outperform the rivals in all the other scenarios. MQTT-ST, which is the only broker using the bridging approach, has different results. On the one side, when locality is high (100%), it can deliver messages extremely efficiently, serving first the client subscribers and then the other brokers connected. On the other side, when subscribers are far away, the multi-step fashion of the bridging fails, obtaining the worst average end-to-end delay among the candidates. In particular, in cases when QoS > 0, the total delay is even higher, due to the multiples ACKs between the brokers. Indeed, it is important to remind that the bridging approach re-uses the MOTT message standard, thus, a broker has to wait for the internal MQTT ACKs between the brokers (e.g. PUBACK for QoS 1, PUBREL and PUBCOMP for QoS 2) before delivering the messages to the clients.

In our simulation scenario, HiveMQ brokers (cluster based and bridging based) do not satisfy the suggested system requirements explained in Section IV. This results in message queue overload and eventually in significantly high end-toend message delay. Without penalising HiveMQ, we decided to exclude it from the end-to-end delay comparison.

2) Traffic Overhead: In a distributed scenario, rather than publisher/subscriber traffic which in our experiments is constant, is important to take into account the traffic generated by the intra-broker communication. Our test shows that distributed MQTT brokers can become extremely talkative and this might cause network resource depletion. Brokers in an MQTT cluster have to communicate continuously to advertise their presence to the other counterparts, disseminate clients connections and subscriptions. As explained in Section III, intra-broker communication may be achieved in different ways: clustering approach with or without master nodes, or bridging brokers.

In order to deeply analyse the traffic in distributed brokers, we split the analysis into three different broker phases:

- *Control-communication*: it corresponds to the overhead traffic flowing after the ensemble formation process. In this phase the brokers are still in an idle state, without any clients connected, nor any messages exchanged.
- Subscriptions-forwarding: it is the traffic originated by the subscribers connection and subscriptions; at this moment, cluster-based brokers disseminate to the other brokers clients connections and clients subscriptions containing among the others topic, will message, keep alive, retain message.
- *Publish-exchange:* it is the traffic generated by the dissemination of the publish messages inside the ensemble.

Traffic data is captured through the tcpdump tool, listening on the routers inbound network interfaces, thus capturing only the intra-brokers traffic. Moreover, to make the comparison fair, the byte amount is normalized over the duration of the simulation. As one can see from Figure 4, HiveMQ and RabbitMQ<sup>8</sup> result in the worst in terms of traffic overhead, consuming roughly more than 10 times compared to EMQX

60

<sup>&</sup>lt;sup>8</sup>RabbitMQ supports compression for inter-node traffic in the commercial VMware Tanzu RabbitMQ version. RabbitMQ claims that bandwidth usage might be reduced by 16 times.

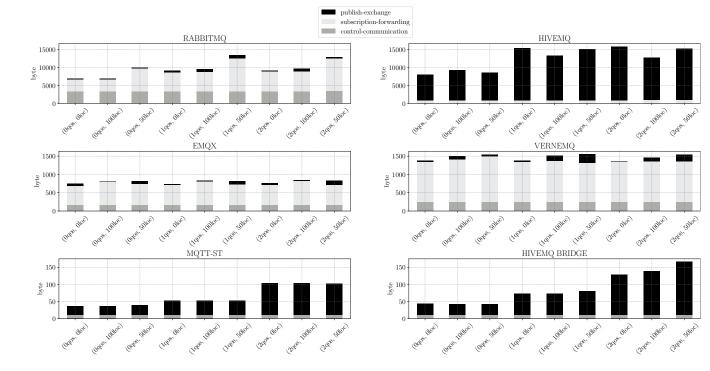


Figure 4. Traffic overhead: average bandwidth used by the brokers ensemble communication.

and VerneMQ in most of the configurations. In clustered brokers, the control-communication consume a non negligible amount of channel, around the 15% of the overall. Such communication of control messages is mainly used for maintaining the cluster active and inform nodes about each other's presence. Moreover, since each broker has to notify the others for clients connection and clients subscription, most of the traffic comes from the subscriptions-forwarding, while the publish-exchange contributes only for the 7% of the total, on average.

With regards to the bridging extension (MQTT-ST and HiveMQ briding-version), we can notice an extremely reduced traffic overhead compared to the native-cluster approach of the other brokers. The main reason behind this lies in the naive message exchange of the bridging. In this case, no clients connection and subscriptions are notified to the others and, for MQTT-ST, new brokers joining or leaving the ensemble are advertised with a custom PING message with a minimal packet overhead. Conversely, pure MQTT publish-exchange increase considerably the traffic overhead in cases where multiple ACKs are needed, e.g., QOS > 0.

*3) Physical Resources:* Other authors have already provided scalability tests with a high number of clients connected to a single broker or a cluster of MQTT brokers, demonstrating theoretical unlimited scalability [14], [23]. However, in scenarios where server resources are a concern (e.g., edge gateways), unlimited horizontal scalability over the cluster is not possible.

In our test, we focus on resources consumed by the broker on the host machine, assigning limited resources to our cluster (2 GB RAM, 2 CPU per node). Resources are logged using the built-in docker stats tool obtaining the resource usage statistics of the running MQTT brokers in a live stream fashion. As for the traffic overhead, we split the analysis into the same three different phases: (i) control-communication, (ii) subscriptions-forwarding, (iii) publish-exchange.

Fig. 5 shows the CPU utilization (y-axis) over the RAM utilization (x-axis), having the best candidate on the lower left side of the graph. As one can see, just handling the cluster is the most resource-consuming task, while the other two phases only add a slight increase in the resources utilization. As expected, MQTT-ST shows the best resource performance. First, it is built on top of Mosquitto, fully developed in C language, guaranteeing a lightweight code; second, it relies on the bridging for the distribution and only on MQTT primitives for the brokers' ensemble creation, discarding advanced features implemented by the other competitors. Similar results are also visible for HiveMQ with the bridging extension. Erlang based brokers (RabbitMQ, EMQX, VerneMQ) behave similarly having a reasonable amount of resources consumed. The only exception is EMQX with a high use of CPU compared to the others two rivals. HiveMQ, which is the only one implemented in Java, is reasonably resources eager when the clustering comes into play, especially regarding RAM consumption. The reason behind this may reflect the Java Garbage Collector behaviour.

## D. Discussion

From the analyses of the experimental results, it is clear that cluster-based approaches and broker bridges have significant differences. Such dissimilarities are mainly caused

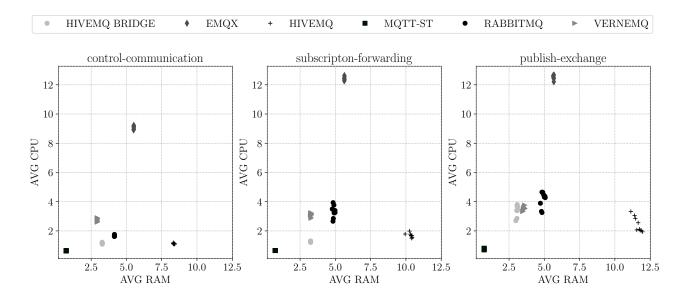


Figure 5. Physical resources: Average RAM and average CPU consumed by the ensemble of brokers.

by the distribution approach they provide: in-band MQTT for the bridging and out-band for proper brokers' clusters. MQTT brokers bridging outperforms the clustering approach in terms of traffic overhead and generally for machine resources consumption. Thus, the bridge approach is suitable for IoT-constrained and frugal environments, where network traffic and broker resource/energy consumption are a concern. However, the bridging fails in terms of robustness, for instance, in scenarios needing extreme low latency with high message Ouality of Service (e.g., OoS = 2), high availability of the node, and message replication between the nodes. Such usecases are ideal for an MQTT broker that provide clustering. In our scenarios, among the analysed cluster-based brokers, we found minimal differences: EMQX and VerneMQ showed a minor network consumption, while RabbitMQ and VerneMQ had a slightly lower end-to-end delay than the other candidates.

The Mosquitto broker (with the MQTT-ST enhancement) shows adequate performances, especially in low resources scenarios. Moreover, since the Mosquitto project is released as an open-source license, it is suitable for innovative protocols integration, testing, and starting point for future works. Similarly, HiveMQ and EMQX provide bridge extension support and additional customisable plug-ins.

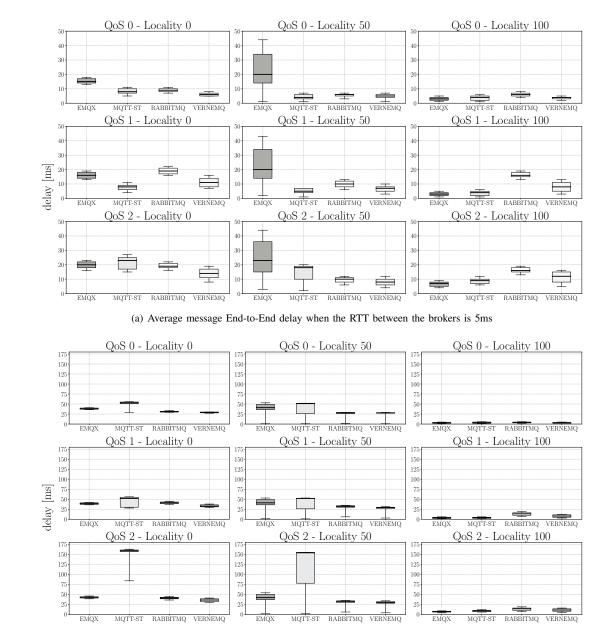
## VII. CONCLUSION

This paper proposed BORDER, a Python-based framework for easily creating and benchmarking topologies of distributed MQTT brokers. The framework exploits Docker containers for the broker deployments and the Containernet tool for the network emulation. We have tested five of the most popular MQTT brokers that allow distribution in various scenarios, in particular showing the differences between cluster-based and bridging-based MQTT distribution approaches. Results showed that the bridging approach might significantly reduce the traffic overhead and resource consumption compared to some popular MQTT clusters. However, MQTT bridging fails when robustness and end-to-end delay are a concern. Future work direction will target the analysis of more complex MQTT broker architectures (e.g., multi-level trees) and the introduction of new metrics, such as failure recovery time and reliability. The BORDER project is available for download at *https://github.com/ANTLab-polimi/BORDER*.

#### REFERENCES

- [1] E. Longo, A. E. Redondi, M. Cesana, A. Arcia-Moret, and P. Manzoni, "MQTT-ST: a spanning tree protocol for distributed MQTT brokers," in *ICC 2020 - 2020 IEEE International Conference* on Communications (ICC). IEEE, Jun. 2020. [Online]. Available: https://doi.org/10.1109/icc40277.2020.9149046
- [2] I.-D. Gheorghe-Pop, A. Kaiser, A. Rennoch, and S. Hackel, "A performance benchmarking methodology for MQTT broker implementations," in 2020 IEEE 20th International Conference on Software Quality, Reliability and Security Companion (QRS-C). IEEE, Dec. 2020. [Online]. Available: https://doi.org/10.1109/qrs-c51114. 2020.00090
- [3] B. Aichernig and R. Schumi, "How fast is mqtt? statistical model checking and testing of iot protocols," in *Quantitative Evaluation of Systems - 15th International Conference, QEST 2018.* Springer, 2018, 15th International Conference on Quantitative Evaluation of SysTems (QEST 2018) ; Conference date: 04-09-2018 Through 07-09-2018. [Online]. Available: http://www.qest.org/qest2018/
- [4] Y. Sueda, M. Sato, and K. Hasuike, "Evaluation of message protocols for IoT," in 2019 IEEE International Conference on Big Data, Cloud Computing, Data Science & Engineering (BCD). IEEE, May 2019. [Online]. Available: https://doi.org/10.1109/bcd.2019.8884975
- [5] A. Shukla, S. Chaturvedi, and Y. Simmhan, "RIoTBench: An IoT benchmark for distributed stream processing systems," *Concurrency* and Computation: Practice and Experience, vol. 29, no. 21, p. e4257, Oct. 2017. [Online]. Available: https://doi.org/10.1002/cpe.4257
- [6] Y. Sasaki and T. Yokotani, "Performance Evaluation of MQTT as a Communication Protocol for IoT and Prototyping," Advances in Technology Innovation, vol. 4, no. 1, pp. 21–29, Jan. 2019. [Online]. Available: https://ojs.imeti.org/index.php/AITI/article/view/2522
- [7] F. Palmese, E. Longo, A. E. C. Redondi, and M. Cesana, "CoAP vs. MQTT-SN: comparison and performance evaluation in publish-subscribe environments," in 2021 IEEE 7th World Forum on Internet of Things (WF-IoT). IEEE, Jun. 2021.

1



(b) Average message End-to-End delay when the RTT between the brokers is 50ms

Figure 6. Average message End-to-End delay for EMQX, VerneMQ, HiveMQ and MQTT-ST. HiveMQ and HiveMQ bridging are excluded because, in our simulation, they did not satisfy the minimal hardware requirements.

- [8] P. Sommer, F. Schellroth, M. Fischer, and J. Schlechtendahl, "Messageoriented middleware for industrial production systems," in 2018 IEEE 14th International Conference on Automation Science and Engineering (CASE), 2018, pp. 1217–1223.
- [9] D. L. de Oliveira, A. F. da S. Veloso, J. V. V. Sobral, R. A. L. Rabelo, J. J. P. C. Rodrigues, and P. Solic, "Performance evaluation of MQTT brokers in the internet of things for smart cities," in 2019 4th International Conference on Smart and Sustainable Technologies (SpliTech). IEEE, Jun. 2019. [Online]. Available: https://doi.org/10.23919/splitech.2019.8783166
- [10] B. Mishra, "Performance evaluation of mqtt broker servers," in *Computational Science and Its Applications ICCSA 2018*, O. Gervasi, B. Murgante, S. Misra, E. Stankova, C. M. Torre, A. M. A. Rocha, D. Taniar, B. O. Apduhan, E. Tarantino, and Y. Ryu, Eds. Cham: Springer International Publishing, 2018, pp. 599–609.
- [11] E. Bertrand-Martinez, P. D. Feio, V. de Brito Nascimento, F. Kon,

and A. Abelém, "Classification and evaluation of IoT brokers: A methodology," *International Journal of Network Management*, vol. 31, no. 3, Jun. 2020. [Online]. Available: https://doi.org/10.1002/nem.2115

- [12] D. Thangavel, X. Ma, A. Valera, H.-X. Tan, and C. K.-Y. Tan, "Performance evaluation of mqtt and coap via a common middleware," in 2014 IEEE Ninth International Conference on Intelligent Sensors, Sensor Networks and Information Processing (ISSNIP), 2014, pp. 1–6.
- [13] Scalagent. (2015, Jan.) Benchmark of MQTT servers. [Online]. Available: http://www.scalagent.com/IMG/pdf/Benchmark\_ MQTT\_servers-v1-1.pdf
- [14] HiveMQ. (2017, Oct.) 10,000,000 MQTT Clients. [Online]. Available: https://www.hivemq.com/benchmark-10-million/
- [15] R. Kawaguchi and M. Bandai, "A distributed MQTT broker system for location-based IoT applications," in 2019 IEEE International Conference on Consumer Electronics (ICCE). IEEE, Jan. 2019. [Online]. Available: https://doi.org/10.1109/icce.2019.8662069

- [16] K. Terada, S. Ohno, H. Mukai, K. Ishibashi, and T. Yokotani, "An icn system focusing on distributed mqtt brokers for iot services," in 2019 7th International Japan-Africa Conference on Electronics, Communications, and Computations, (JAC-ECC), 2019, pp. 28–31.
- [17] L. Stagliano, E. Longo, and A. E. C. Redondi, "D-MQTT: design and implementation of a pub/sub broker for distributed environments," in 2021 IEEE COINS: IEEE International Conference on Omni-layer Intelligent systems (COINS). IEEE, Aug. 2021.
- [18] J.-H. Park, H.-S. Kim, and W.-T. Kim, "DM-MQTT: An efficient MQTT based on SDN multicast for massive IoT communications," *Sensors*, vol. 18, no. 9, p. 3071, Sep. 2018. [Online]. Available: https://doi.org/10.3390/s18093071
- [19] T. Rausch, S. Nastic, and S. Dustdar, "EMMA: Distributed QoS-aware MQTT middleware for edge computing applications," in 2018 IEEE International Conference on Cloud Engineering (IC2E). IEEE, Apr. 2018. [Online]. Available: https://doi.org/10.1109/ic2e.2018.00043
- [20] S. Abdelwahab and B. Hamdaoui, "Fogmq: A message broker system for enabling distributed, internet-scale iot applications over heterogeneous cloud platforms," *CoRR*, vol. abs/1610.00620, 2016. [Online]. Available: http://arxiv.org/abs/1610.00620
- [21] A. Schmitt, F. Carlier, and V. Renault, "Dynamic bridge generation for IoT data exchange via the MQTT protocol," *Procedia Computer Science*, vol. 130, pp. 90–97, 2018. [Online]. Available: https: //doi.org/10.1016/j.procs.2018.04.016
- [22] P. Manzoni, E. Hernández-Orallo, C. T. Calafate, and J.-C. Cano, "A proposal for a publish/subscribe, disruption tolerant content island for fog computing," in *Proceedings of the 3rd Workshop on Experiences with the Design and Implementation of Smart Objects* - SMARTOBJECTS '17. ACM Press, 2017. [Online]. Available: https://doi.org/10.1145/3127502.3127511
- [23] H. Koziolek, S. Grüner, and J. Rückert, "A comparison of MQTT brokers for distributed IoT edge computing," in *Software Architecture*. Springer International Publishing, 2020, pp. 352–368. [Online]. Available: https://doi.org/10.1007/978-3-030-58923-3\_23
- [24] R. Banno, J. Sun, M. Fujita, S. Takeuchi, and K. Shudo, "Dissemination of edge-heavy data on heterogeneous mqtt brokers," in 2017 IEEE 6th International Conference on Cloud Networking (CloudNet), 2017, pp. 1–7.
- [25] R. Banno, K. Ohsawa, Y. Kitagawa, T. Takada, and T. Yoshizawa, "Measuring performance of MQTT v5.0 brokers with MQTTLoader," in 2021 IEEE 18th Annual Consumer Communications & Networking Conference (CCNC). IEEE, Jan. 2021. [Online]. Available: https: //doi.org/10.1109/ccnc49032.2021.9369467
- [26] R. Banno, J. Sun, S. Takeuchi, and K. Shudo, "Interworking layer of distributed MQTT brokers," *IEICE Transactions on Information and Systems*, vol. E102.D, no. 12, pp. 2281–2294, Dec. 2019. [Online]. Available: https://doi.org/10.1587/transinf.2019pak0001
- [27] Apace Software Foundation, "Apache activemq." [Online]. Available: http://activemq.apache.org
- [28] Emitter Studios B.V., "Emitter." [Online]. Available: https://emitter.io
- [29] EMQ Technologies Co., Ltd., "Emqx." [Online]. Available: https: //www.emqx.io
- [30] HiveMQ GmbH, "Hivemq." [Online]. Available: https://www.hivemq.
- [31] BeerFactory, "Hbmqtt." [Online]. Available: https://github.com/ beerfactory
- [32] MoscaJS, "Aedes." [Online]. Available: https://github.com/moscajs/ aedes
- [33] Eclipse Foundation, "Mosquitto." [Online]. Available: http://mosquitto. org
- [34] Moquette, "Moquette." [Online]. Available: https://github.com/ moquette-io/moquette
- [35] VMware, Inc., "Rabbitmq." [Online]. Available: https://www.rabbitmq. com/mqtt.html
- [36] Octavo Labs AG, "Vernemq." [Online]. Available: https://vernemq.com
- [37] M. Peuster, H. Karl, and S. van Rossem, "Medicine: Rapid prototyping of production-ready network services in multi-pop environments," in 2016 IEEE Conference on Network Function Virtualization and Software Defined Networks (NFV-SDN), Nov 2016, pp. 148–153.



Edoardo Longo is currently a Ph.D. student at Politecnico di Milano, Department of Electronics, Information and Bioengineering in the area of Telecommunications at the Advanced Network Technologies Laboratory (ANTLab). He received his MS in Computer Science and Engineering in 2017 from Politecnico di Milano. From October 2021 to March 2022, Edoardo was a visiting researcher at the Computer and Communication Systems (CSS) Labs of the Technische Universität Berlin (TU Berlin). His research activities include distributed commu-

nication protocol for IoT systems, mobile edge computing and constraints devices.



Alessandro Enrico Cesare Redondi is currently Assistant Professor with the Dipartimento di Elettronica, Informazione e Bioingegneria of the Politecnico di Milano, Italy. He received the MS in Computer Engineering in July 2009 and the Ph.D. in Information Engineering in February 2014, both from Politecnico di Milano. From September 2012 to April 2013 Alessandro was a visiting student at the EEE Department of the University College of London (UCL). His research activities are focused on the design and optimization of IoT systems and

on network data analytics.



Matteo Cesana is currently an Associate Professor with the Dipartimento di Elettronica, Informazione e Bioingegneria of the Politecnico di Milano, Italy. He received his MS degree in Telecommunications Engineering and his Ph.D. degree in Information Engineering from Politecnico di Milano in July 2000 and in September 2004, respectively. From September 2002 to March 2003 he was a visiting researcher at the Computer Science Department of the University of California in Los Angeles (UCLA). His research activities are in the field of design,

optimization and performance evaluation of wireless networks with a specific focus on communication technologies for the Internet of Things and Future Generation Cellular Networks. Dr. Cesana is an Associate Editor of the Ad Hoc Networks Journal (Elsevier).



**Pietro Manzoni** (Senior Member, IEEE) received the master's degree in computer science from the Università degli Studi of Milan, Italy, in 1989, and the Ph.D. degree in computer science from the Politecnico di Milano, Italy, in 1995. Between November 1992 and February 1993, he did an internship at Bellcore Laboratories, Red Bank, NJ, USA, and between February 1994 and November 1994, he was a Visiting Researcher with the International Computer Science Institute (ICSI), Berkeley, CA, USA. He is currently a Full Professor of computer

engineering with the Universitat Politècnica de València, Spain. He is a Coordinator of the Computer Networks Research Group (GRC), Department of Computer Engineering (DISCA). His research interests include networking and mobile systems and applied to intelligent transport systems (ITSs), smart cities and the Internet of Things, and community networks (mesh).

35

36

37

38

39

40

41

42

43

44

45

46

47

48

49

50

51

52

53

54

55

56 57 58

2

3

4

5

6

7