**RESEARCH PAPERS** 

# Validation of a mechanistic model for predicting fruit scab infection on different loquat cultivars

ELISA GONZÁLEZ-DOMÍNGUEZ<sup>1</sup>, VITTORIO ROSSI<sup>1</sup>, VITTORIO FARINA<sup>2</sup>, GIUSEPPE GIANGUZZI<sup>2</sup>, MÓNICA BERBEGAL<sup>3</sup> and JOSEP ARMENGOL<sup>3</sup>

<sup>1</sup> Department of Sustainable Crop Production - DI.PRO.VE.S., Facoltà di Scienze Agrarie, Alimentari e Ambientali, Università Cattolica del Sacro Cuore, Via Emilia Parmense, 84, 29122 Piacenza, Italy

<sup>2</sup> Dipartimento Scienze Agrarie, Alimentari e Forestali, Università degli Studi di Palermo, Viale delle Scienze, Edif. 4-H, 90128 Palermo, Italy

<sup>3</sup> Instituto Agroforestal Mediterráneo, Universitat Politècnica de València, Camino de Vera s/n, 46022 Valencia, Spain

**Summary.** Scab, caused by *Fusicladium eriobotryae*, is the main disease affecting loquat (*Eriobotrya japonica*) in the Mediterranean basin. A mechanistic epidemiological model developed in Spain to predict infection of loquat fruit by conidia was assessed in the main loquat cultivated area of Italy (Sicily). A 3-year study (2014–2016) was carried out in an experimental orchard on three loquat cultivars: Algerie, Peluche and San Filipparo. For each cultivar, output of the model was compared with observed scab development on fruits. The scab epidemics observed were different in different years and cultivars, representing a suitable data set for model validation. The model correctly predicted loquat scab, as demonstrated by the goodness of fit between model predictions and observed disease incidence on fruits ( $R^2 > 0.85$ ), confirming the accuracy and robustness of the model for predicting scab development in loquat orchards. The use of the model for fungicide scheduling against *F. eriobotryae* may improve the management of loquat scab by reducing the number of required fungicide applications.

Key words: Fusicladium eriobotryae, Eriobotrya japonica, integrated pest management, disease forecast.

#### Introduction

Scab, caused by *Fusicladium eriobotryae* (Cavara) Sacc., is the main disease affecting loquat (*Eriobotrya japonica* Lindl.) in the Mediterranean basin (Sánchez-Torres *et al.*, 2009). This fungus can infect young twigs, leaves and fruits of loquat, causing circular olive-coloured spots (Sánchez-Torres *et al.*, 2009; González-Domínguez *et al.*, 2014c). Scabby fruit are unsuitable for sale, resulting in significant economic losses (Soler *et al.*, 2007).

In recent years, several studies have focused on the biology and epidemiology of *F. eriobotryae* (Sánchez-Torres *et al.*, 2009; González-Domínguez *et al.*, 2013; González-Domínguez *et al.*, 2014c), and its life cycle has been described (González-Domínguez et al., 2014b). The fungus oversummers in lesions that remain in trees after harvest; in the autumn, under favourable conditions, these lesions produce conidia, which are the primary inoculum. Conidia are dispersed by splashing rain to nearby fruits and leaves, where, under suitable temperature and moisture conditions, they germinate and penetrate host tissues (González-Domínguez et al., 2013; González-Domínguez et al., 2014c). Once infection has occurred, the fungus grows in the host tissues, and, after a latent period, produces conidiophores and new conidia, which form secondary inoculum. These secondary conidia cause infections throughout the growing season, when environmental conditions are suitable (González-Domínguez et al., 2014c).

This information was used to develop a dynamic, weather-driven model to predict infection of fruit

ISSN (print): 0031-9465 ISSN (online): 1593-2095 www.fupress.com/pm © Firenze University Press

Corresponding author: J. Armengol

E-mail: jarmengo@eaf.upv.es

by F. eriobotryae conidia (González-Domínguez et al., 2014b). The model uses a mechanistic approach to describe the infection process (Rossi et al., 2010), and was validated with data from the main loquat cultivation area of Spain (Callosa d'En Sarrià, Alicante province). For this purpose, epidemic information from 3 years (2011-2013) and two loquat orchards (cv. Algerie) was used. The model correctly predicted the occurrence of infection periods, and the severity of any infection period (González-Domínguez et al., 2014b). The model therefore potentially provides improved loquat scab management; i.e., it should optimize scab management by helping loquat growers in the timing, and probably reduction, of fungicide applications. The model is currently used in the main cooperative of loquat farmers in Spain to schedule fungicide applications (González-Domínguez et al., 2014a).

This model could be used in other regions of the Mediterranean basin where loquat is cultivated, such as Italy, Turkey or Morocco (Caballero and Fernández, 2002). However, before recommending its use in new loquat-growing areas, the model needs to be validated to assess accuracy (i.e., closeness of predicted to observed values) and robustness (i.e., capacity to perform well across different environmental conditions) (Rossi *et al.*, 2010). Moreover, model validation should include the main cultivars growing in the new area, which may differ in susceptibility to the pathogen.

The objective of the study reported here was to validate the accuracy and robustness of the model for scab infection in Sicily, the main loquat production area of Italy. Experiments were conducted during a 3-year period on three different loquat cultivars.

## **Materials and methods**

#### Orchard characteristics and disease assessment

The 3-year study (2014–2016) was carried out in an experimental loquat orchard of the Dipartimento di Scienze Agrarie, Alimentari e Forestali, Università degli Studi di Palermo, located inside the 'Lo Giudice Farm' (38°04'N; 13°25'E; Sicily, Italy). Experiments were carried out on 20-25 year-old loquat trees of cultivars Algerie, Peluche and San Filipparo (also known as Sanfilippara), all grafted onto loquat seedlings. During the experiment, the orchard received no fungicides for scab control, but standard cultural practices otherwise were performed during the growing season.

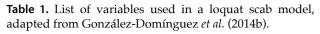
Air temperature (T, °C), relative humidity (% RH), and total rainfall (R, mm), were registered every 30 min using a weather station (HMP-45, Campbell Scientific) located close the experimental orchard. The weather station sensors were located at 2.00 m above ground level. Wetness duration (WD, in hours) (i.e., free water on the surfaces of the loquat fruit caused by either rain or dew), was assumed for any hour when R > 0 mm, or RH > 89%, or vapour pressure deficit (VPD) > 1 hPa. VPD was calculated using T and RH, as indicated by Buck (1981).

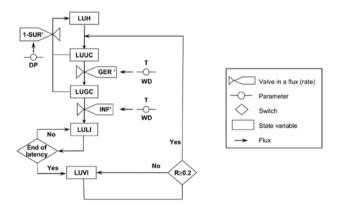
For each year and loquat variety, scab incidence on fruit of six randomly selected trees was assessed every 2-3 weeks, from growth stage BBCH-701 (fruit size c. 10% of final size) to BBCH-805 (increased cultivar-specific fruit colouring) (Martinez-Calvo et al., 1999). In total, seven disease assessments were performed in 2014, eight in 2015 and six in 2016, from mid-January to mid-May. In each tree, five shoots were randomly tagged, and the numbers of fruit per shoot were counted. Fruit on the tagged shoots were classified as healthy or diseased. A fruit was considered diseased if at least one visible scab lesion was present on its surface. Disease incidence was expressed as a percentage (diseased fruit/total fruit × 100). Disease incidence data were used to calculate the area under the disease progress curve (AUDPC) for each year and each loquat variety.

#### Model structure

The weather data were used to operate the model, as described in González-Domínguez et al. (2014b). The model splits the disease cycle of F. eriobotryae into different state variables, which change from one state to the following one based on rate variables or switches, that depend on the environmental conditions by means of mathematical equations (Figure 1 and Table 1). The model starts at fruit set (growth stage BBCH-701) and ends at harvest (BBCH-807). The model assumes that conidia of *F. eriobotryae* are always present in the loquat-growing season and then in the orchard. The model considers that any measurable rain (i.e., R > 0.2 mm in 1 h) causes dispersal and deposition of conidia on loquat fruit, and triggers infection processes. Each site on the fruit that is occupied by a conidium is considered a potential infection site and is referred to as a lesion unit

Acronym	Description
Т	Air temperature
R	Rainfall
WD	Wetness duration
DP	Dry period
LUH	Unit of loquat fruit surface without conidia of <i>Fusicladium eriobotryae</i>
LUUC	Unit of loquat fruit surface with ungerminated conidia of <i>F. eriobotryae</i>
LUGC	Unit of loquat fruit surface with germinated conidia of <i>F. eriobotryae</i>
LULI	Unit of loquat fruit surface with latent infection by <i>F. eriobotryae</i>
LUVI	Unit of loquat fruit surface with visible scab lesions
GER'	Conidium germination rate
INF'	Pathogen infection rate
SUR'	Pathogen survival rate





**Figure 1.** Relational diagram of the model simulating infection of loquat fruit by *Fusicladium eriobotryae*, adapted from González-Domínguez *et al.* (2014b).

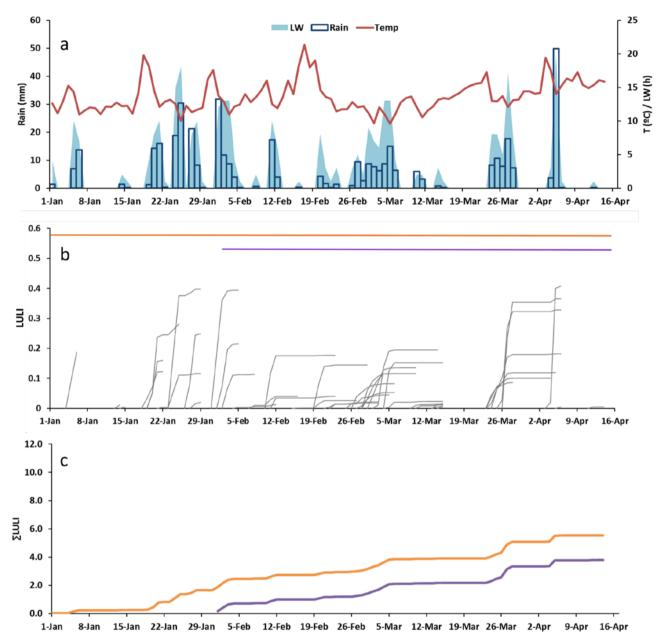
(LU). During the infection process, an LU is initially healthy (LUH) and then becomes occupied by: an ungerminated conidium (LUUC) at the time of conidial dispersal; a germinated conidium (LUGC) at the time of conidial germination (following a germination rate: GER'); latent infections (LULI) after host penetration (following an infection rate: INF'); and visible and sporulating scab lesions at the end of latency (LUVI). Both LUUC and LUGC can fail to progress (following a survival rate: SUR'), and these LUs then return to being healthy, i.e., LUHs (Figure 1 and Table 1; González-Domínguez *et al.*, 2014b). GER' and INF' are influenced by temperature and wetness duration, and are calculated at hourly intervals; SUR' is influenced by dry periods (González-Domínguez *et al.*, 2013; 2014b). The model considers that any further rain event causes further dispersal and deposition of conidia if >5 h have passed after the previous dispersal event.

#### Data analysis

Model validation was performed by comparing model output (LULI in Figure 1) with observed data of disease incidence (DI). To take into account the lag between infection and onset of disease symptoms (i.e., the latent period), DI was shifted back 21 d (Sánchez-Torres et al., 2009), as in the validation performed by González-Domínguez et al. (2014b). For each year and loquat variety, LULI values at the time of each disease assessment in the orchard were rescaled to the  $\Sigma$ LULI at harvest. Disease incidence was also rescaled to the final disease incidence (González-Domínguez et al., 2014b). For each loquat variety, a linear regression was used to compare the predicted and observed data of the three years. A ttest was used to test the null hypotheses that "a" (the regression line intercept) was equal to 0 and that "b" (the regression line slope) was equal to 1 (Teng, 1980). The concordance correlation coefficient (CCC) and the coefficient of residual mass (CRM) were also calculated (Madden et al., 2007; Rossi et al., 2010). CCC is a measure of model accuracy (CCC = 1 indicates perfect agreement), and CRM is a measure of the tendency of the model to overestimate or underestimate the observed values (a negative CRM indicates a tendency of the model toward overestimation).

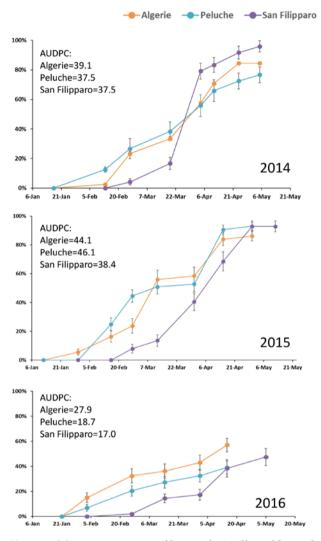
## Results

In 2014, the model was operated between 1 January and 14 April, for cv. Algerie and Peluche. In this period, 401 mm of rain was recorded, triggering 57 infection periods (Figures 2a and b). For cv. San Filipparo, the model was operated between 1 Febru-



**Figure 2.** Weather data and model output for 2014. a: daily weather data; b: predicted increase of latent infections (LULI) for each infection period; c: predicted seasonal dynamics of the cumulative values of LULI ( $\sum$ LULI) for cv. Peluche and Algerie (orange line) and for cv. San Filipparo (purple line). Coloured lines at the top in b represent the periods in which the model was operated for cv. Peluche and Algerie (orange line) and for cv. San Filipparo (purple line).

ary and 14 April, with less rain (267 mm recorded) and 45 infection periods. Although infections periods were distributed through the recording season, they were more frequent during three periods: the last 2 weeks of January, and the first and last week of March (Figure 2b). In this year, high levels of scab incidence were observed in the loquat experimental orchard in all three cultivars (Figure 3). Symptoms appeared first on cv. Peluche and Algerie, and then on cv. San Filipparo. In mid-March, disease incidence



**Figure 3.** Mean percentages of loquat fruit affected by scab in three different cultivars and years. Whiskers indicate standard errors. Values of area under disease progress curve (AUDPC) are indicated for each cultivar and year.

was greater for cv. Algerie and Peluche (respectively, 33 and 38% of fruit affected) than for cv. San Filipparo (17%). However, major increase in disease incidence was observed in cv. San Filipparo in the next week, and final disease incidence was greater for cv. San Filiparo (96% of fruit affected), than for cv. Algerie (84%) and Peluche (76%) (Figure 3).

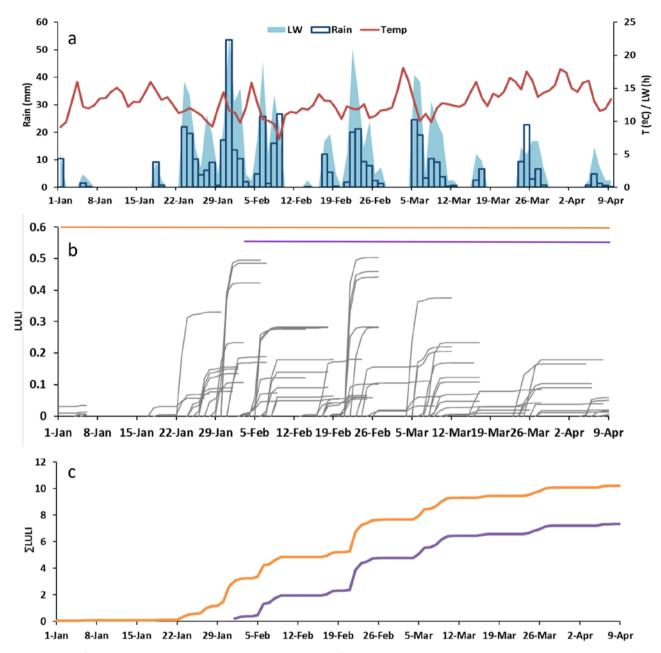
In 2015, the model was operated between 1 January and 9 April for cv. Algerie and Peluche, in which 479 mm of rain was recorded, triggering 87 infection periods (Figures 4a and b). For cv. San Filipparo, 62

infection periods were predicted by the model in the period between 1 February and 14 April, with 313 mm of rain recorded (Figures 4a and b). Distribution of these infection periods showed three peaks, the first at the end of January, then in mid-February and the beginning of March (Figure 4c). Scab symptoms on loquat trees appeared first on cv. Algerie and Peluche, with two periods of disease increase, in the last 2 weeks of February and the first 2 weeks of April (Figure 3). For cv. San Filipparo, disease incidence increased from the beginning of March until the end of April, when 93% of the fruits were affected (Figure 3).

In 2016, only 149 mm rain was recorded, from 1 January to 23 March (the period when the model was operated for cv. Algerie and Peluche), and 148 mm from 2 February to 15 April (the period for cv. San Filipparo) (Figures 5a and b). Although the number of infection periods were similar to those in 2014 (60 periods for cv. Algerie and Peluche, and 44 for cv. San Filipparo), the estimated severities of these periods (i.e., the value of LULI) were in general less than those observed in 2014 (Figures 2b and 5b). Consequently, low values of  $\Sigma$ LULI were predicted at the end of the 2016 season (Figures 2c and 5c), and only one important peak was predicted for cv. San Filipparo in the middle of March (Figure 5c). In this year, the lowest incidence of loquat scab was observed in all the cultivars (Figure 3). Scab symptoms began to appear in February on cv. Algerie and Peluche, and in March on cv. San Filipparo, and 40 to 50% of fruits were affected at the end of the season (Figure 3).

Overall, based on the AUDPC values, disease incidence was less in 2016 than in 2014 and 2015 (Figure 3). Cultivars Algerie and Peluche had similar AUDPC values in 2014 and 2015, although in 2016 fruit scab incidence was greater in Algerie (28%) than in Peluche (19%) (Figure 3).

The linear regression of model predictions ( $\Sigma$ LULI) versus observed data (loquat scab incidence) had high values of  $R^2$  and CCC for all the cultivars (Figure 6). For all the years,  $R^2$  was greater than 0.85, and CCC was greater than 0.9. For both parameters, the greatest values were obtained for cv. Peluche ( $R^2 = 0.895$ , CCC = 0.942). Moreover, for all three linear equations, the slopes were not significantly different from 1, and the intercepts were not significantly different from zero (data not show). Low values of CRM confirmed the goodness of fit of the datasets (Figure 6).

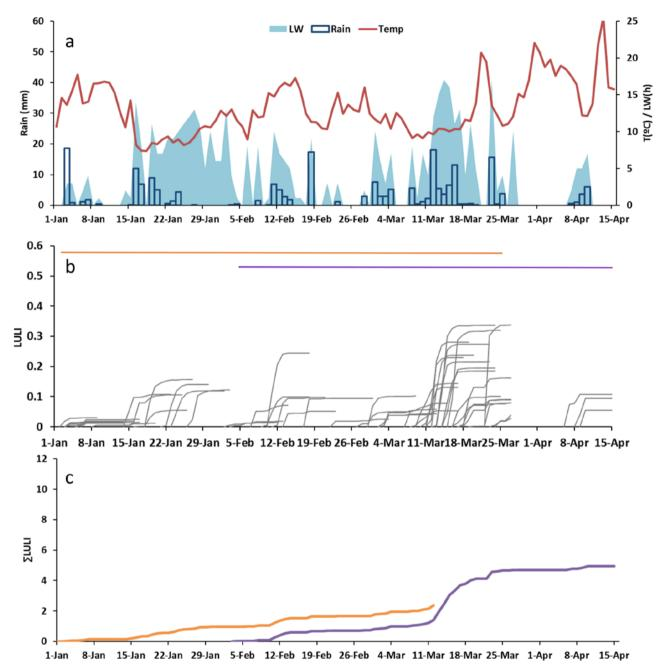


**Figure 4.** Weather data and model output for 2015. a: daily weather data; b: predicted increase of latent infections (LULI) for each infection period; c: predicted seasonal dynamics of the cumulative values of LULI ( $\Sigma$ LULI) for cv. Peluche and Algerie (orange line) and for cv. San Filipparo (purple line). Coloured lines at the top in b represent the periods in which the model was operated for cv. Peluche and Algerie (orange line) and for cv. San Filipparo (purple line).

## Discussion

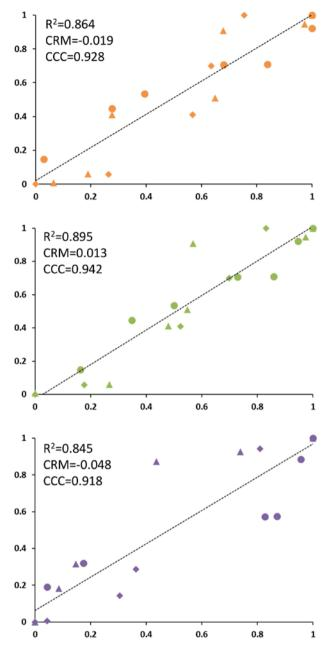
In this study, a recently published model (González-Domínguez *et al.*, 2014b) that predicts infection periods of loquat scab was validated during

a 3-year period (2014 to 2016), by comparing model output with disease development on fruits in a loquat orchard in Sicily, Italy, and on three loquat cultivars. The scab epidemics observed were different E. González-Domínguez et al.



**Figure 5.** Weather data and model output for 2016. a: daily weather data; b: predicted increase of latent infections (LULI) for each infection period; c: predicted seasonal dynamics of the cumulative values of LULI ( $\Sigma$ LULI) for cv. Peluche and Algerie (orange line) and for cv. San Filipparo (purple line). Coloured lines at the top in b represent the periods in which the model was operated for cv. Peluche and Algerie (orange line) and for cv. San Filipparo (purple line).

in the different years and cultivars, so they represent a suitable data set for model validation. The model correctly predicted loquat scab, as demonstrated by the goodness of fit between model predictions and observed disease incidence on fruits. These results from Italy, together with those previously reported



**Figure 6.** Plots of predicted versus observed values of loquat scab fruit infection for cv. Algerie (orange), Peluche (green) and San Filipparo (purple) in 2013 (dot symbols), 2014 (triangle symbols) and 2015 (diamond symbols). Goodness of fit parameters ( $R^2$ , CRM and CCC) are indicated for each cultivar.

by González-Domínguez *et al.* (2014b) in Spain, confirm the accuracy and robustness of the model for predicting loquat scab development in orchards.

Mechanistic disease prediction models are known to provide more accurate and robust outputs than empirical models (Rossi et al., 2010). A mechanistic approach includes multiple sub-stages of a disease cycle, and each of these is modelled independently by extracting information from experiments in controlled conditions (De Wolf and Isard, 2007). This approach lets the model integrate all the complexity simulated in laboratory experiments. Empirical models, in contrast, are developed using data collected under specific field conditions so that their accuracy and robustness are very dependent on the extent by which the datasets represent all possible situations in which a pathogen can develop and affect its host (Caffi et al., 2007). Results from the present study reflect the robustness and accuracy of mechanistic models developed for other plant diseases, including as downy mildew (Caffi et al., 2007) or black-rot (Onesti et al., 2016) of grapevine.

This study also demonstrates that the loquat scab model may be used to predict development of the disease in three different loquat cultivars, Algerie, Peluche and San Filipparo, which are among the main cultivars grown in Spain and Italy (Caballero and Fernández, 2002; Farina *et al.*, 2016). The differences observed in disease development, mainly between Algerie and San Filipparo, are probably related to their differences in periods of fruiting, and the model has been able to account for these.

In the absence of specific information, the loquat scab model validated here assumes that inoculum sources are always present in scab-affected loquat orchards, and that viable conidia of *F. eriobotryae* are always present at fruit set (González-Domínguez *et al.*, 2014b). Specific field experiments are under development to identify the main sources of *F. eriobotryae* inoculum at fruit set and before (i.e., during flowering). Because of its mechanistic structure, this information could be easily incorporated into the model, once obtained (Rossi *et al.*, 2010).

Even without this improvement, the present model can contribute to the practical management of loquat scab in Sicily, the main cultivated area loquat in Italy. Currently, control of loquat scab in Sicily is based on copper or dodine fungicide applications. At least one application is carried out at flowering. Extra applications, if considered by the growers, are applied after the appearance of disease symptoms, and are scheduled by the calendar, or when growers empirically consider that the environmental conditions are suitable for disease development (Calabrese, 1993). Consequently, these management practices can lead to unnecessary fungicide applications and/or inefficient control of the disease. The use of the present model for fungicide scheduling against *F. eriobotryae* may improve the management of the loquat scab, reducing the number of fungicide applications required for effective disease control.

## Acknowledgements

This research was supported by 'Instituto Nacional de Investigaciones Agrarias (INIA)' grant number RTA2013-00004-C03-03, and FEDER Funds. The authors thank Dr. Giuseppe Lo Giudice, owner of the farm in which the experiments were conducted, for his collaboration.

## Literature cited

- Buck A.L., 1981. New equations for computing vapor pressure and enhancement factor. *Journal of Applied Meteorology* 20, 1527–1532.
- Caballero P. and M.A. Fernández, 2002. Loquat, production and market. *Options Mediterranies* 58, 11–20.
- Caffi T., V. Rossi, A. Cossu and F. Fronteddu, 2007. Empirical vs. mechanistic models for primary infections of *Plasmopara viticola*. *EPPO Bulletin* 37, 261–271.
- Calabrese F. 1993. Frutticoltura tropicale e subtropicale II: fruttiferi legnosi. Edagricole, Milano, IT, 488 pp.
- De Wolf E.D. and S.A. Isard, 2007. Disease cycle approach to plant disease prediction. *Annual Review of Phytopathology* 45, 203–220.
- Farina V., G. Gianguzzi and A. Mazzaglia, 2016. Fruit quality evaluation of affirmed and local loquat (*Eriobotrya japonica* Lindl.) cultivars using instrumental and sensory analyses. *Fruits* 71, 105–113.
- González-Domínguez E., J. Armengol, J. García-Jiménez and V. Rossi, 2014a. Desarrollo y validación de un modelo

epidemiológico para predecir el moteado causado por el hongo *Fusicladium eriobotryae* sobre frutos de níspero. *Phytoma* 263, 15.

- González-Domínguez E., J. Armengol and V. Rossi, 2014b. Development and validation of a weather-based model for predicting infection of loquat fruit by *Fusicladium eriobotryae*. *PLoS One* 9, e107547.
- González-Domínguez E., V. Rossi, S.J. Michereff, J. García-Jiménez and J. Armengol, 2014c. Dispersal of conidia of *Fusicladium eriobotryae* and spatial patterns of scab in loquat orchards in Spain. *European Journal of Plant Pathology* 139, 849–861.
- González-Domínguez E., V. Rossi, J. Armengol and J. García-Jiménez, 2013. Effect of environmental factors on mycelial growth and conidial germination of *Fusicladium eriobotryae*, and the infection of loquat leaves. *Plant Disease* 97, 1331–1338.
- Madden L.V, G. Hughes, F. van den Bosch, 2007. *The study of plant disease epidemics*. American Phytopathological Society Press, St. Paul, USA, 421 pp.
- Martinez-Calvo B.J., M.L. Badenes, G. Llacer, H. Bleiholder, H. Hack and U. Meier, 1999. Phenological growth stages of loquat tree (*Eriobotrya japonica* (Thunb.) Lindl.). *Annals of applied Biology* 134, 353–357.
- Onesti G., E. González-Domínguez and V. Rossi, 2016. Accurate prediction of black-rot epidemics in vineyards using a weather-driven disease model. *Pest Management Science* 72, 2321–2329.
- Rossi V., S. Giosuè, and T. Caffi, 2010. Modelling plant diseases for decision making in crop protection, in: *Precision Crop Protection - the Challenge and Use of Heterogeneity* (eds. E.-C. Oerke, R. Gerhards, G. Menz, R.A. Sikora), Springer Netherlands, Dordrecht, Netherlands, 241–258.
- Sánchez-Torres P., R. Hinarejos and J.J. Tuset, 2009. Characterization and pathogenicity of *Fusicladium eriobotryae*, the fungal pathogen responsible for loquat scab. *Plant Disease* 93, 1151–1157.
- Soler E., J. Martínez-Calvo, G. Llácer and M.L. Badenes, 2007. Loquat in Spain: Production and Marketing. Acta Horticulturae 750, 45–47.
- Teng P., 1980. Validation of computer models of plant disease epidemics: a review of philosophy and methodology. *Journal of Plant Disease Protection* 88, 49–63.

Accepted for publication: October 20, 2017