

12TH INTERNATIONAL CONFERENCE OF EDUCATION, RESEARCH AND INNOVATION



SEVILLE (SPAIN) 11-13 NOVEMBER 2019



12TH INTERNATIONAL CONFERENCE OF EDUCATION, RESEARCH AND INNOVATION

CONFERENCE PROCEEDINGS

SEVILLE (SPAIN) 11-13 NOVEMBER 2019 **Published by** IATED Academy iated.org

ICERI2019 Proceedings

12th International Conference of Education, Research and Innovation November 11th-13th, 2019 — Seville, Spain

Edited by L. Gómez Chova, A. López Martínez, I. Candel Torres IATED Academy

ISBN: 978-84-09-14755-7 ISSN: 2340-1095 V-2804-2019

Book cover designed by J.L. Bernat

All rights reserved. Copyright © 2019, IATED

The papers published in these proceedings reflect the views only of the authors. The publisher cannot be held responsible for the validity or use of the information therein contained.

ICERI2019 COMMITTEE AND ADVISORY BOARD

Adriana Agnes Repellin-Moreno		Jose F. Cabeza	SPAIN
Agustín López		Jose Luis Bernat	SPAIN
Aileen Cotter		Joyce Malyn-Smith	UNITED STATES
Alan Belcher	UNITED STATES	, ,	SPAIN
Alexandru Marin		Judith Szerdahelyi	UNITED STATES
Alia Ammar	UNITED STATES	,	GERMANY
Amparo Girós		Julie Byrne	IRELAND
Ana Henriques		Laila Nordstrand Berg	NORWAY
Ana Paula Lopes		Lamya Amleh	CANADA
Ana Tomás		Laurie Henry	UNITED STATES
Anna Romagnuolo		Liisa Wallenius	FINLAND
Anne Brasier		Linda Colburn	UNITED STATES
Antonio García		Lorena López	SPAIN
Breno Deffanti		Lori Severino	UNITED STATES
Brian Garibaldi	UNITED STATES		SWITZERLAND
Catherine O'Donnell	UNITED KINGDOM		BRAZIL
Chelo González		Luis Gómez Chova	SPAIN
Christian Grévisse	LUXEMBOURG		PORTUGAL
Christopher Evans	UNITED KINGDOM	5	UNITED STATES
Christopher Mattatall		M. Karina Maldonado-Mariscal	SWITZERLAND
Craig Loewen		Mª Jesús Suesta	SPAIN
Cynthia Rosas Magallanes		Maria Porcel	SPAIN
Daniel Abrahams		Martha Leal-Gonzalez	MEXICO
Darius Singh	NEW ZEALAND		GERMANY
David Jennings		Mayaugust Finkenberg	UNITED STATES
David Martí		Michael Flannery	IRELAND
Detta Melia		Miguel Peiró	SPAIN
Dorota Anna Krawczyk		Miranda Lin	UNITED STATES
Eduardo Figueira		Norma Barrachina	SPAIN
Eladio Duque		Paul Fenn	UNITED KINGDOM
Elizabeth Franklin 	UNITED STATES		UNITED STATES
Elmaziye Özgür		Peter Gabor	CANADA
Emily Thrush	UNITED STATES		AUSTRIA
Ewa Bogacz-Wojtanowska		Peter Mazohl	AUSTRIA
Faye Taylor	UNITED KINGDOM		FINLAND
Fernando Enrique Ortiz Rodriguez		Remigijus Bubnys	LITHUANIA
Francesca Maria Ugliotti		Robert Shea	CANADA
Francesco Galati	ITALY	Rosa Cendros Araujo	CANADA
Gudrun Marci-Boehncke	GERMANY	Salman Azhar	UNITED STATES
Halvard Øysæd	NORWAY	Sergio Pérez	SPAIN
Helena Rodrigues	PORTUGAL	Shannon White	UNITED KINGDOM
Helmut Woellik	AUSTRIA	Sinead McCotter	UNITED KINGDOM
Hiroyuki Obari	JAPAN	Sylvia Dempsey	IRELAND
Ieva Brence	LATVIA	Taija Votkin	FINLAND
Ignacio Ballester	SPAIN	Taketoshi Yokemura	JAPAN
Ignacio Candel	SPAIN	Tammy Ladwig	UNITED STATES
Iréne Bernhard	SWEDEN	Terry Filer	UNITED KINGDOM
Iván Martínez	SPAIN	Thomas Lavery	UNITED KINGDOM
Jaroslaw Kujawski	POLAND	Vic Lally	UNITED KINGDOM
Javier Domenech	SPAIN	Victor Fester	NEW ZEALAND
Javier Martí	SPAIN	Victor Harari	MEXICO
Jenny Eppard	UNITED ARAB EMIRATES	Victoria Kompanets	FINLAND
Joanna Lees	FRANCE	Wendy Gorton	UNITED STATES
Joanna Richardson	UNITED KINGDOM	Xavier Lefranc	FRANCE
John Craft	UNITED STATES	Xema Pedrós	SPAIN

CONFERENCE SESSIONS

ORAL SESSIONS, 11th November 2019

Interactive Learning Environments Flipped Learning Game-based Learning and Gamification (1) University-Industry Cooperation (1) 21st Century Skills Student Support and Motivation (1) Special Education (1) 3D Design Learning Problem Based Learning (1) An International View on the Transformative Value of Prison Based Educational Programs

Robots for Learning Flipped Learning in STEM Game-based Learning and Gamification (2) Blended Learning (1) Technology Enhanced Learning Teacher Training in STEM Inclusive Education Challenges (1) Architecture Educational Experiences Problem Based Learning (2) Primary and Secondary Education

Virtual and Augmented Reality (1) Critical Thinking Teacher is Present! – Guidance and Feedback in Online Language Learning Problem and Challenge Based Learning Assessment of Student Learning Professional Development of Teachers (1) Inclusive Education Challenges (2) Engineering Education ICT for Language Learning Early and Primary Education

Virtual and Augmented Reality (2) Pedagogical Innovations Game-based Learning and Gamification (3) Active Learning Experiences Peer Assessment Experiences Professional Development of Teachers (2) Universal Design for Learning Teaching Programming and Coding Skills Foreign Language Learning (1) Student Support and Motivation (2)

POSTER SESSIONS, 11th November 2019

New Trends and Experiences in Education

Technology in Education and Research

ORAL SESSIONS, 12th November 2019

Design Thinking and Creativity Links between Education and Research Education for Sustainability Accreditation and Quality in Education e-Learning Experiences (1) Digital Literacy and ICT Skills (1) ICT Skills among Teachers (1) Game-based Learning in Primary and Secondary Foreign Language Learning (2) Health Sciences Education (1)

Learning Analytics Internships and Workplace Learning Service Learning New Challenges for the Higher Education Area Online Assessment Challenges of Digitalization in Education ICT Skills among Teachers (2) Cultural Literacy and Intercultural Understanding Foreign Languages for Special Purposes Health Sciences Education (2)

Learning Management Systems Bridges between Education and Employment Tutoring and Mentoring University-Industry Cooperation (2) Digital Literacy and ICT Skills (2) Adult Education ICT Skills among Teachers (3) Multicultural Education Challenges Pre-service Teacher Experiences Computer Science Education

Videos for Learning Business Education Student Support and Wellbeing (1) Language Learning Challenges and Innovations (1) Students and Teaching Staff Exchange Programmes Lifelong Learning and Continuing Education Teacher Training Experiences Special Education (2) Professional Development of Language Teachers STEM Education (1)

m-Learning: Mobile Applications and Technologies Blended Learning (2) Student Support and Wellbeing (2) Leadership and Educational Management e-Learning Experiences (2) Distance Education Gender and Equality in Education Educating At-Risk Students Language Learning Challenges and Innovations (2) STEM Education (2)

POSTER SESSIONS, 12th November 2019

Pedagogical Innovations

Challenges in Education

VIRTUAL SESSIONS

21st Century Skills Academic Research Projects Accreditation and Quality in Education Active and Experiential Learning Adult Education Advanced Classroom Applications and Technologies Assessment of Student Learning Barriers to Learning Blended Learning and Flipped Classroom Collaborative and Problem-based Learning Community Engagement and Youth participation Creativity and Design Thinking Critical Thinking and Problem Solving Curriculum Design E-content Management and Development e-Learning Experiences Early Childhood Education Educating Individuals with Intellectual Disabilities Educating Individuals with Sensory and Motor Disabilities Educating the Educators Education for Sustainability Education Practice Trends and Issues Education, Research and Globalization Educational/Serious Games and Software Employability Issues and Trends Erasmus+ Programme Experiences Flipped Learning Game-based Learning and Gamification Gender and Equality in Education ICT and Digital Skills ICT Skills Development In-service Teacher Training Inclusive Learning, Cultural Diversity and Special Education Informal Learning International Projects Language Learning Innovations Leadership and Educational Management Learning and Teaching Innovations Learning Management Systems (LMS) Life-long learning Links between Education and Research m-Learning: Mobile Applications and Technologies Massive Open Online Courses (MOOC) Multicultural Inclusion and Indigenous Perspectives New challenges for the Higher Education Area Open Universities and Distance Education Pedagogical Innovations Post-graduate Education Pre-service Teacher Experiences Primary and Secondary Education Professional Development of Teachers Refugees, Migrants and Minorities Inclusion **Research Methodologies** Research on Technology in Education STEM Education Experiences Student Support and Motivation Students and Teaching Staff Exchange Programmes Technology in Teaching and Learning Tutoring and Mentoring Undergraduate Education Universal Design for Learning University-Industry Cooperation Videos for Learning and Educational Multimedia Virtual and Augmented Reality Virtual Learning Environments (VLE) Vocational Training Web 2.0 and Social Networking

ABOUT ICERI2019 Proceedings

HTML Interface: Navigating with the Web browser

This USB Flash drive includes all presented papers at ICERI2019 conference. It has been formatted similarly to the conference Web site in order to keep a familiar environment and to provide access to the papers trough your default Web browser (open the file named "ICERI2019_Proceedings.html").

An Author Index, a Session Index, and the Technical Program are included in HTML format to aid you in finding conference papers. Using these HTML files as a starting point, you can access other useful information related to the conference.

The links in the Session List jump to the corresponding location in the Technical Program. The links in the Technical Program and the Author Index open the selected paper in a new window. These links are located on the titles of the papers and the Technical Program or Author Index window remains open.

Full Text Search: Searching ICERI2019 index file of cataloged PDFs

If you have Adobe Acrobat Reader version 6 or later (www.adobe.com), you can perform a full-text search for terms found in ICERI2019 proceedings papers.

Important: To search the PDF index, you must open Acrobat as a stand-alone application, not within your web browser, i.e. you should open directly the file "ICERI2019_FrontMatter.pdf" with your Adobe Acrobat or Acrobat Reader application.

This PDF file is attached to an Adobe PDF index that allows text search in all PDF papers by using the Acrobat search tool (not the same as the find tool). The full-text index is an alphabetized list of all the words used in the collection of conference papers. Searching an index is much faster than searching all the text in the documents.

To search the ICERI2019 Proceedings index:

- 1. Open the Search PDF pane through the menu "Edit > Advanced Search" or click in the PDF bookmark titled "SEARCH PAPERS CONTENT".
- 2. The "ICERI2019_index.pdx" should be the currently selected index in the Search window (if the index is not listed, click Add, locate the index file .pdx, and then click Open).
- 3. Type the search text, click Search button, and then proceed with your query.

For Acrobat 9 and later:

- 1. In the "Edit" menu, choose "Search". You may receive a message from Acrobat asking if it is safe to load the Catalog Index. Click "Load".
- 2. A new window will appear with search options. Enter your search terms and proceed with your search as usual.

For Acrobat 8:

- 1. Open the Search window, type the words you want to find, and then click Use Advanced Search Options (near the bottom of the window).
- 2. For Look In, choose Select Index.
- 3. In the Index Selection dialog box, select an index, if the one you want to search is available, or click Add and then locate and select the index to be searched, and click Open. Repeat as needed until all the indexes you want to search are selected.
- 4. Click OK to close the Index Selection dialog box, and then choose Currently Selected Indexes on the Look In pop-up menu.
- 5. Proceed with your search as usual, selecting other options you want to apply, and click Search.

For Acrobat 7 and earlier:

- 1. In the "Edit" menu, choose "Full Text Search".
- 2. A new window will appear with search options. Enter your search terms and proceed with your search as usual.

CASE STUDY ON PEER ASSESSMENT PERFORMED BY ENGINEERING FIRST YEAR STUDENTS

J.M. Meseguer-Dueñas, S. Bernal-Perez, R. Sabater i Serra, R. Martínez-Sala, M.A. Gámiz-González, S. Quiles Casado, T. Garcia-Sanchez, J. Riera, J. Molina-Mateo, M.A. Serrano, J. Bonet-Jara, V. Donderis Quiles, A. Vidaurre, I. Tort-Ausina

Universitat Politècnica de València (SPAIN)

Abstract

This paper presents a qualitative study on the evaluation work performed by students of two courses, *Physics* and *Electricity*, included in the first year of *Electronic and Automatic Engineering Degree* (School of Design Engineering) at the *Universitat Politècnica de València*. The teaching methodologies used include continuous and formative assessment. The activity analyzed, based on peer assessment, consists of a problem to be solved by students. The solution is reflected in a document to be evaluated by other students and instructors.

In order to guide students in the evaluation process, a rubric was provided, which includes aspects to consider related to the assessment to be performed. In addition, effective communication transversal competence was assessed. Both tasks, problem resolution and evaluation, were performed in teams. Each team was made up of six members. The teams were the same in the two courses since they are consecutive, taught in first and second semester (one academic year). Each team had to solve six problems and evaluate six resolutions (from other teams) throughout both courses, without repeating the evaluated team (144 evaluations were analysed). The study has been developed in three parts; in the first one, it is analysed how the evaluation work of the teams evolved throughout the academic year. In the second part, the evaluations carried out by two different teams on the same problem resolution were compared, and finally, in the last part, the assessment made by students was compared with the one made by experienced instructors, both using the same rubric for the assessment.

The results of the study show that students carry out thoughtful and rigorous assessment work. It was also found that evaluations of the same work carried out by different teams resulted in very close ratings, which supported the credibility of the evaluations. Therefore, we can conclude that methodologies based on peer assessment encourage the active participation of students and enhance their learning.

1 INTRODUCTION

Peer assessment, as part of the constructivism framework, is a learning strategy in which students evaluate products elaborated by other students [1]. It promotes the developing of students evaluating skills, while engaging learners to build their own understanding. Peer assessment also improves the instructor assessment tactics. Technologic tools can facilitate the application of this didactic technique, promoting the interactions between students and providing a more motivating educational experience. Peer assessment has been described and analysed in different areas and its benefits have been extensively reported [2], [3].

The relative accuracy of peer ratings compared to instructor ratings is a major concern for both educators and researchers [4], [5]. Falchinov and Goldfinch [4], in a meta-analysis used estimated average Pearson correlation between peer and instruction ratings founded to be 0.69, moderately strong. The correlation was higher when a well understood global juice was used, instead of some individual dimensions. The results also showed higher significant correlation in advanced rather than beginner courses, and in science and engineering courses rather than other disciplines. Li et al. [5], in their meta-analysis from 69 studies on peer assessment since 1999 to 2016, obtained that the average Pearson correlation between peer and instructor rating was 0.63, similar to that obtained previously by Falchikov and Goldfinch. They studied different factors affecting peer assessment; among them, the correlation was significantly higher when assessments were performed by individual students rather than groups and non anonymous instead of anonymous. Furthermore, when peer

evaluators provided both scores and comments, the correlation was significantly higher than when only scores were provided. Harris [3], in a four years period study of peer assessment of laboratory reports, found an excellent correlation between peer and instructor marks. However, the grades achieved in academic work may vary, depending on the instructor. Even when grades awarded by various instructors agree, it does not necessarily mean a fair grade. Although many studies indicate that peer assessment provides adequate reliability and validity in some environments, the validity of peer assessment continues to be a topic for analysis and discussion [6].

In a previous work [7], the task object of students peer assessment was some resolved problems, written submitted and oral presented in groups. Students were provided by an evaluation rubric in advance. Both grades, students and two instructors were compared. The differences between students and instructors were of the same order as the differences between the marks of both instructors.

In this paper, peer assessment has been applied in first-year students during two different courses (in the same academic year). The aim of this study is to achieve a qualitative insight into three different aspects of the learning process: i) evolution of teams evaluation work throughout the academic year; ii) differences in the assessment carried out by two different teams on the same problem; and iii) comparison between the assessment performed by students and experienced instructors, both using the same rubric for this evaluation.

2 METHODOLOGY

2.1 Participants and context

This paper is based on a qualitative study on the evaluation work performed by students of first-year courses, *Physics* and *Electricity* (academic years 2017-2018 and 2018-2019) These two courses are included in the *Electronic and Automatic Engineering Degree* (School of Design Engineering) at the *Universitat Politècnica de València (UPV)*, and they are taught in the first and second semester.

The task object of peer assessment was a set of problems, solved by students in the same course.

Both the resolution of the problem and its peer assessment was performed working in groups. In each academic year teams of 6 students were formed. It turns out to be 12 or 13 groups, depending on the number of students. Those teams had the same components along two analysed courses. Thus, the continuity of the students' work is guaranteed. Assessments were organized preventing students from evaluate the same group more than once. Each team of students had to solve three problems and had to evaluate three resolutions each course. Finally, at the end of the two academic years 144 evaluations were performed.

The resolution of the problems had to be written following a specific report template, including the schemas, drawings and graphs required to solve the problem and make the resolution understandable. To do this, a support document was available for the students. In this document, a guide for written the report was included, as well as a rubric, which had to be use for report preparation and assessment. Table 1 shows the different categories in the rubric and its weight in the assessment (the full rubric is included in the Annex).

Category	Weight (%)
Components of the problem and organization	15
Structure: Grammar of written text, schemas, drawings and graphs	35
Resolution: explanation, calculation, results and discussion	40
Knowledge of the subject	10

Table 1. Categor	ios of the rubric	and its woight i	n the avaluation
	ເຣຈັບເ ແເຣ ເພນແບ	and its weight i	

Figure 1 shows the organization of the work. An assignment was created in the university online teaching platform (*PoliformaT*, based on Sakai technology). In this assignment, the problem that each team had to solve was specified, as well as the corresponding evaluator team. In addition, the deadlines for submission of both the problem resolution and the evaluation were announced. The

reports have to be uploaded by students in a specific folder created at the online platform, where all of them can create, read, edit and delete their own resources.

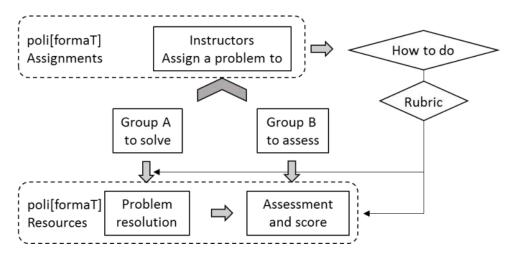


Figure 1. Diagram of how the team work is organised: problems resolution and peer assessment.

2.2 Analysis of the assessments

The study has been developed in three parts. In the first part, it was analysed how the evaluation work of the teams evolved throughout the academic year. To do that, a detailed follow-up was carried out on the assessments performed by three teams throughout an academic year (3 problems of *Physics* and 3 problems of *Electricity* for each team), which lead to 18 assessments to be studied. In this analysis, the focus was on the evolution from the perspective of the appropriate use of the rubric and the accuracy in the correction.

During the academic year 2018-2019, four problems of the *Electricity* course were evaluated by two teams simultaneously. This allowed us to compare the assessment of the same problem performed by two different teams (second part of this study). The analysis focused on the partial grades given to each category of the rubric, the final grade and the comments made by the evaluation team.

Finally, the final grades awarded by the students have been compared to the one awarded by the instructors. To do so, one problem of each assignment of each course has been randomly selected (12 problems out of the 144 included in this paper). These 12 problems were assessed independently by three external instructors following the same rubric as the students. The three instructors belong to the Physics Applied Department, but only one of them was conducting the courses and, therefore, this professor was the one with a better knowledge of the objective and methodology of the courses.

3 RESULTS

The number of documents analysed rises to 144 evaluations, corresponding to two consecutive courses in the same academic year (academic years 2017-2018 and 2018-2019). The students following the courses were divided in 12 teams, and each one of them had to solve six problems and evaluate six resolutions (from other teams) throughout both courses, avoiding evaluating the same group twice.

Overall, the evaluation reports presented by the students have a good quality level, following the standards of academic and scientific reports, which is important taking into account that they are first-year engineering students. All their critical comments have been rigorous.

The assessment of the problem resolution was done correctly in almost all cases. Only rare exceptions were found with wrong resolutions considered as right ones.

Three different analysis have been performed:

• A follow-up of the evolution of the six different assessments made by each group, from the first one, at the beginning of the first semester, to the last one, at the end of the second semester.

- An analysis of the differences in the assessment of the same problem carried out by two different teams.
- A comparison on the assessment made by students with the one made by instructors, both using the same rubric.

The results of these analyses are shown in the following subsections, with a partial discussion and final conclusions.

3.1 Evolution through the academic year of the different assessments performed by each group

In this case, evolution of three teams is analysed throughout their six documents in a year. It means a total of 18 documents.

The following results were observed:

- All the teams used the rubric for their assessments.
- The students understand how they should evaluate using the rubric, and it is maintained throughout the academic year.
- All the teams added comments to their assessment, pointing out the mistakes and the right way to solve the problem.
- In the most difficult problems, the comments are very detailed.
- The students demonstrate a good knowledge of the matter they are evaluating.
- There is no enough information to confirm if all the components of the team have participate in the assessment of one specific problem.
- The comments (level of detail) of a team is not homogeneous comparing different problem assessments, which could indicate that not all students in a group are involved in all the assessments.
- As the level of difficulty of the problems is different depending on the topic under study, it is challenging to follow accurately the evolution of the assessments performed by each team.

3.2 Differences on the assessments of the same problem performed by two teams

The previous qualitative analysis indicates that students understand how to evaluate using the rubric, leading us to think that similar results are expected from the assessment performed by different groups. In order to address this point, the assessment of four problems (*Electricity* course) by two different groups has been analysed. The justification of the scores in each category of the rubric and the final grade awarded by each team has been included.

The students follow the rubric provided to guide them in the assessment of their peers. In this way, if the evaluation were performed correctly, similar results would be obtained. A maximum discrepancy in the different categories of the rubric of one level (1 point) between both evaluations is allowed.

Four exercises were solved in the subject *Electricity* (second semester) by two different teams. Written comments, each category rating and the final score awarded by both teams were analysed.

In the assessment reports studied, the coincidence in the evaluation of the different categories is within acceptable values in the initial hypothesis (one level of discrepancy). In three of the cases, the result of the final score has been of the order of one tenth (0.1), and only in one case has it been higher (0.8 points), confirming that the differences in the rating of the categories are compensated, giving an equivalent final score.

The comments and observations made by the assessment teams were appropriate, considering the formal aspect of the assessment report and the important level of detail, with a good level of agreement between both groups. This fact highlights that a rigorous evaluation work has been attempted. The coincidence in the judgements made by the two corrector groups is quite high, and only in one case the comments are very short since they consider them unnecessary because of the high quality of the work. Therefore, the formative evaluation nature of this methodology must be

considered. It allows the student to reflect on the work done by their peers, and as a result, learn about the content of the work evaluated, and acquire their own evaluation skills.

3.3 Comparison of the assessment performed by students and instructors.

For this analysis, one problem from the six assignments of each course has been randomly selected (12 assessments out of 144). Three instructors have independently assessed them using the same rubric and the results of the evaluation have been compared with the assessments performed by the students. One of the instructors is conducting the course (Professor 1) and knows the objectives and methodology used, while the other two are teaching in other grades (External professors).

The overall results of the assessment score are shown in Figure 2 (2a, 2b and 2c), which compares the qualifications of the instructors (Professor 1, External professors average, and the mean of all of them) vs students.

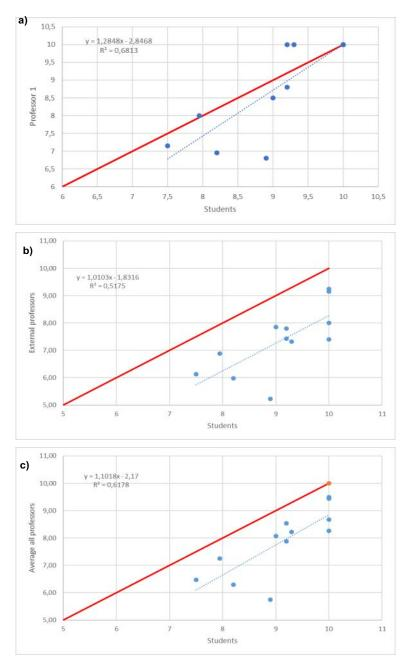


Figure 2. Scores awarded by a) Professor 1, b) External professors and c) average professors vs. students. In each graph, the angle bisector is shown in red and data are fitted to linear regression (dotted line), which equation is also included.

It is worth noting that most of the points are below the bisector, indicating that the scored awarded by the instructors is lower than that of the students.

The same comparison has been made using Bland-Altman plots (Figure 3). The horizontal axis represents the average of the two grades to be compared (Student and Professor) and the vertical axis represents the difference (Student-Professor). The zero-line, which would indicate that the difference is null, is plotted in red. The mean difference is represented in orange to see if there are significant differences. The position of the standard deviation from the mean is represented in green, both the positive and negative values.

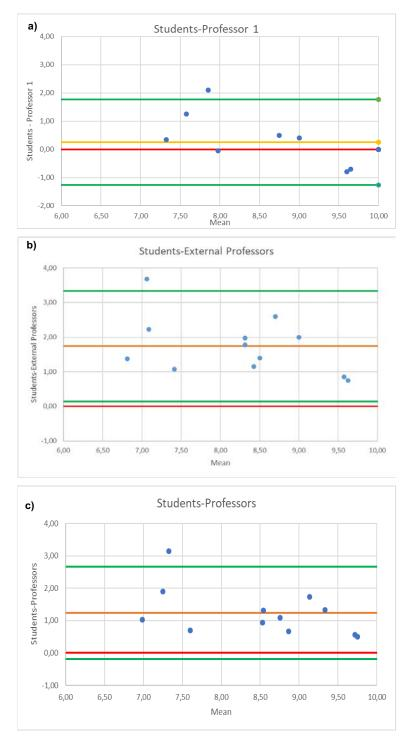


Figure 3. Bland-Altman plots. The horizontal axis represents the average of the two grades to be compared (Student and Professor) and vertical axis represents the difference (Student-Professor), corresponding to a) Professor 1, b) External professors and c) Professors' average.

The mean of the differences and their standard deviation are summarized in Table 2.

	Professor 1	External professor 1	External professor 2	Average external professors	Average Professors
Average of differences	0,25	2,32	1,15	1.74	1,24
Standard deviation	0,756	1,192	0,861	0,799	0,714

Table 2. Mean of the differences between students and professors' grades and standard deviation.

Data analysis indicates that instructors correct significantly different from each other and different from the students, even using the same rubric. Professor 1, who knows the methodology and objectives of both subjects, offers a result more similar to the students' one. Although the results are not statistically significant (only three instructors and 12 problems), the results seem to point out that the rubric is not good enough to unify criteria and even a deeper issue, implicit in the evaluation, which is the direct knowledge of the subject.

There is no temporal correlation when analysing the differences in the assessments of students and professors as a function of time, in order to study whether as the course progresses the differences decrease due to the unification of criteria. Differences between student and teacher assessments are randomly distributed throughout the course.

Statistically significant differences between instructors and students have been found, and even between different instructors. The difference between the instructor who is familiar with the courses and their teaching methodology, and the external instructors who are not familiar with the courses may be relevant. This difference could be an objective of a further research. The results obtained suggest the existence of tacit correction criteria in the subject context, which are not reflected in the rubric, which is focused only in the direct knowledge of the subject under assessment.

4 CONCLUSIONS

Peer assessment carried out during two courses, *Physics and Electricity*, included in the first year of *Electronic and Automatic Engineering Degree (Universitat Politècnica de València)*, has yielded interesting and stimulating results:

- The peer assessment methodology manages to involve students in this formative evaluation model.
- The evaluations, in general, have a critical and rigorous approach, both in relation to the resolution of the problem and in the formal aspects of the document evaluated.
- The rubric proposed for the evaluation has been accepted and used by the students without any problem and correctly.
- When analysing the evaluations performed by two teams on the same document, they coincide in a reasonable way in the assessment of different aspects of the rubric and in their comments, and the final rating deviates little. This indicates that students know the objectives of the work and the evaluation criteria, and apply them similarly in the evaluation. Furthermore, a deep reflection on the work carried out by the peers has been achieved by the students through this methodology. Peer assessment helps students to learn about the work performed by other students as well as to have a better understanding of the subject.

However, after the analysis of the results, weak points have been identified for further improvement:

- There has been no clear evolution in the evaluation carried out by teams throughout the course; from the beginning to the end it seems that they follow the same guidelines.
- Comparing the assessment carried out by the students with that carried out by the instructors, the results are not conclusive and the evaluation should be extended to other instructors in order to be able to get accurate statistics of the results. In particular, the concrete aspects that should be addressed are:
 - There is a bias towards a higher score of student assessments with respect to that of the instructors.

- The bias is lower when comparing the student assessment with the instructor who teaches the course. This seems to indicate, although there is only a few data, that if the students and instructors share the same learning context, they coincide in the evaluation and apply similar subjective criteria.
- There are differences in the evaluation between instructors outside the course context and instructors conducting the course.
- The difference between the assessment performed by different instructors seem relevant, depending on whether they are involved in the context of the course (not only the contents and objectives), and should be investigated more specifically.

ACKNOWLEDGEMENTS

This work has been supported by the Universitat Politècnica de València through the Project of Innovation and Educational Improvement Program (Projects PIME/2018/B26 and PIME/2018/B25 Convocatoria de Proyectos de Innovación y Convergencia).

REFERENCES

- [1] N. Falchikov, *Improving Assessment Through Student Involvement*. London, New York: RoutledgeFalmer, 2005.
- [2] F. Y. Yu and C. P. Wu, "Predictive effects of online peer feedback types on performance quality," *Educ. Technol. Soc.*, vol. 16, no. 1, pp. 332–341, 2013.
- [3] J. R. Harris, "Peer assessment in large undergraduate classes: An evaluation of a procedure for marking laboratory reports and a review of related practices," *Am. J. Physiol. - Adv. Physiol. Educ.*, vol. 35, no. 2, pp. 178–187, 2011.
- [4] N. Falchikov and J. Goldfinch, *Student Peer Assessment in Higher Education: A Meta-Analysis Comparing Peer and Teacher Marks*, vol. 70, no. 3. 2000.
- [5] H. Li *et al.*, "Peer assessment in the digital age: a meta-analysis comparing peer and teacher ratings," *Assess. Eval. High. Educ.*, vol. 2938, no. June, pp. 1–20, 2015.
- [6] J. Russell, S. Van Horne, A. S. Ward, E. A. Bettis, and J. Gikonyo, "Variability in students' evaluating processes in peer assessment with calibrated peer review," *J. Comput. Assist. Learn.*, vol. 33, no. 2, pp. 178–190, 2017.
- [7] J. M. Meseguer-Dueñas, A. Vidaurre, J. Molina-Mateo, J. Riera, and R. Marténez-Sala, "Validation of Student Peer Assessment of Effective Oral Communication in Engineering Degrees," in *IEEE Revista Iberoamericana de Tecnologias del Aprendizaje*, 2018, vol. 13, no. 1, pp. 11–16.

ANNEX (EVALUATION RUBRIC)

Problems resolution /Evaluation Rubric

CATEGORY / LEVELS	4 (10 points)	3 (8 points)	2 (5 points)	1 (2 points)	100%	0
A) Components of the problem and organization	All required elements are present. The contents are well organized and present a professional appearance.	All required elements are present. The contents are well organized.	Few required elements are missing. The format of the report does not help to organize the material and to understand the contents. It has incorrect format.	are missing. The document is sloppy, misspelled, font types and sizes are not		
	The text is excellently written. The vocabulary and language are academic and are related to the content. Professional and accurate sketches, drawings and graphic representation. The graphs are labelled and titled.	The vocabulary and language are correct. Accurate representation of sketches, drawings and graphs. The graphs are		grammatical errors and	35%	
C) Resolution: development, calculations, results and discussion	The development is logical and organized. Mathematical explanation of each of the steps in the exercise is performed correctly. All calculations are shown, the results are correct and properly expressed with their units. Nomenclature is used properly. Results are discussed. If applicable, it includes the findings and what was learned from the problem from a critical point of view	Mathematical explanation of each of the steps in the exercise is showed. Some calculations are shown, the results are correct and properly expressed with their units. Results are discussed, but not clearly. If applicable, it includes the	each of the steps in the exercise is showed. Some calculations are shown, the results are properly expressed with their units. If applicable, it includes what was learned from the problem.	No calculation is showed.	40%	Does not contain the minimum requirements to be considered as a problem resolution.
D) Knowledge of the subject	The theoretical concepts are fully applied, showing full understanding of physical concepts.	properly applied, demonstrating adequate	The application of some of the theoretical concepts is incorrect. Some concepts are not properly assimilated.	The shown knowledge is deficient.	10%	