Document downloaded from:

http://hdl.handle.net/10251/189084

This paper must be cited as:

De Assis, MVO.; Carvalho, LF.; Rodrigues, JJPC.; Lloret, J.; Proenca Jr, ML. (2020). Near real-time security system applied to SDN environments in IoT networks using convolutional neural network. Computers & Electrical Engineering. 86:1-16. https://doi.org/10.1016/j.compeleceng.2020.106738



The final publication is available at https://doi.org/10.1016/j.compeleceng.2020.106738

Copyright Elsevier

Additional Information

Near Real-time Security System Applied to SDN Environments in IoT Networks using Convolutional Neural Network

Marcos V. O. de Assis^{a,*}, Luiz F. Carvalho^b, Joel J. P. C. Rodrigues^{c,d}, Jaime Lloret^e, Mario L. Proença Jr.^f

^aEngineering and Exact Department, Federal University of Paraná (UFPR), Paraná, Brazil ^bFederal University of Technology - Paraná (UTFPR), Apucarana, Brazil ^cFederal University of Piauí, Teresina - PI, Brazil

^dInstituto de Telecomunicações, Portugal

^eIntegrated Management Coastal Research Institute, Universitat Politecnica de Valencia, Valencia, Spain

^fComputer Science Department, State University of Londrina (UEL), Paraná, 86057-970, Brazil

Abstract

The Internet of Things (IoT) paradigm brings new and promising possibilities for services and products. The heterogeneity of IoT devices highlights the inefficiency of traditional networks' structures to support their specific requirements due to their lack of flexibility. Thus, Software-defined Networking (SDN) is commonly associated with IoT since this architecture provides a more flexible and manageable network environment. As shown by recent events, IoT devices may be used for large scale Distributed Denial of Service (DDoS) attacks due to their lack of security. This kind of attack is commonly detected and mitigated at the destination-end network but, due to the massive volume of information that IoT botnets generate, this approach is becoming impracticable. We propose in this paper a near real-time SDN security system that both prevents DDoS attacks on the source-end network and protects the sources SDN controller against traffic impairment. For this, we apply and test a Convolutional Neural Network (CNN) for DDoS detection, and describe how the system could

Email addresses: marcos.assis@ufpr.br (Marcos V. O. de Assis),

Preprint submitted to Computers and Electrical Engineering

^{*}Corresponding author

luizfcarvalho@utfpr.edu.br (Luiz F. Carvalho), joeljr@ieee.org (Joel J. P. C.

Rodrigues), jlloret@dcom.upv.es (Jaime Lloret), proenca@uel.br (Mario L. Proença Jr.)

mitigate the detected attacks. The performance outcomes were performed in two test scenarios, and the results pointed out that the proposed SDN security system is promising against next-generation DDoS attacks. *Keywords:* Software-defined Network, Internet of Things, DDoS, CNN, Botnet, Deep Learning.

1. Introduction

Internet of Things (IoT) is a paradigm defined by [1] as an evolving technology where every device can be both connected through a network and controllable from a remote station. It envisions a world where a significant amount ⁵ of everyday objects communicate through wired and wireless networks [2]. The amount of information traveling over the Internet has been growing exponentially in past years, mainly due to the popularization of cloud computing solutions and connected applications, such as video conferences, IP video surveillance systems and so on. According to [3], the IoT market is rapidly growing, ¹⁰ starting with 2 billion devices by 2006 to a projection of 200 billion by 2020 (a 200% rise). With recent advances in communication technologies, the IoT is gaining visibility among researchers [1, 4].

One of the main issues relating to IoT networks is its heterogeneous characteristic, since different applications have specific network requirements to opti-¹⁵ mize the system's operation. In [5] the authors highlight some examples of this IoT characteristic: in smart vehicles applications, the information exchange would require almost zero latency; in industrial sensor networks, besides the low latency, a minimal packet loss would be required; in mobile video surveillance network, the latency and packet loss are not critical, but would require

a higher bandwidth. According to [6], these specific network requirements are incompatible with the traditional networking model, which have limitations regarding scalability, mobility and amount of traffic. Thus, traditional networks are inefficient to satisfy the new requirements of IoT environments.

A new paradigm that aims to provide scalability and flexibility to network's

- ²⁵ management process is the Software-defined networking (SDN). SDN enables centralized network management, allowing efficient configuration and optimization by transforming the traditional black-box network components into whitebox software-controlled ones. This abstraction is possible by decoupling the control and data planes, where all control functions are implemented in a pro-
- ³⁰ grammable central controller. This controller, in turn, sends packet forwarding and management policies to SDN controlled switches and routers, dynamically coordinating their operation and, consequently, the network behavior. These features make SDN a promising environment for the development and operation of IoT solutions [7].
- Besides the advantages of the services provided by IoT, we recently witnessed its side effects relating to network security. According to [4], IoT devices may be susceptible to malware infections, which stealthily propagates between unsecured devices to create massive IoT botnets. The cause of this infection is mainly due to management vulnerabilities. According to [8], in 2018 about 83%
- ⁴⁰ of network devices in their partner sample were running with known vulnerabilities, and IoT devices are implemented without any security planning. These IoT botnets, in turn, are able to execute powerful Distributed Denial of Service (DDoS) attacks. Recently, IoT devices were used on a DDoS attack against the servers of Dyn Inc., a company that controls much of the Internet's DNS
- ⁴⁵ infrastructure [9]. This attack is considered to be one of the largest of its kind with a 1.2 Tbps rate.

The traditional DDoS protection approach is the detection and mitigation of the attack at the victim's server or network [10, 11], which are able to detect the anomalous traffic pattern and apply mitigation policies. However, as previously

- discussed, DDoS attacks are becoming more and more powerful, and the attack volume can be larger than the security system is able to handle. A solution for this scenario is proposed by [12], where a system called D-WARD is proposed to deal with DDoS attacks at the source-end network (stub networks or ISP networks). The idea behind this solution is to "divide and conquer", *i.e.*, each
- ⁵⁵ ISP network avoids the attack proceeding to the Internet, mitigating the DDoS

impact before it reaches its target. As highlighted by the authors, the major challenge of this approach is incentive, since it directly benefits the victims instead of the deploying ISP, for instance.

However, DDoS attacks may also impair the operation of SDN environments
since the traffic is managed by a central controller [13, 14]. In addition, DDoS attacks may be performed by IoT devices. Finally, SDN is a viable environment to enable the operation of IoT solutions with customized network requirements. We believe that these statements are a great incentive for ISP network to deploy DDoS security systems on source-end networks, targeting the protection of its
SDN controller and indirectly mitigating the attack over the Internet.

Thus, we propose a near real-time security system applied on SDN environments to mitigate DDoS attacks originated from inner devices, such as IoT botnets. The proposed system protects the SDN's central controller against flooding and prevents the attack from leaving the source-end network, indirectly protecting the victim's server. The system is divided into two sections, the Detection Module, responsible for detecting and identifying the attack occurrence, and the Mitigation Module, responsible for selecting drop policies to secure the SDN controller.

On the Detection module, we applied a deep learning method using a multidimensional IP flow analysis, called Convolutional Neural Network (CNN) [15]. This method is widely applied on image recognition/classification problems, and provides the system the ability to learn local patterns along the data set.

Although the proposal of a mitigation approach is not in the scope of this paper, we describe how a mitigation approach operates within the presented ⁸⁰ system.

To measure the efficiency of the presented CNN method on the Detection module, we used two test scenarios. On the first one, we applied SDN data, simulated through the usage of the network emulator Mininet, OpenFlow (IP flow data) and controlled by Floodlight (SDN controller) of different architectures and DDoS intensities. On the second scenario, we tested the CNN on the public

DDoS database CicDDoS 2019 [16], since benchmark data sets are a good ba-

sis to evaluate and compare the quality of different network anomaly detection methods. Different methods are compared to the CNN on both scenarios for results comparison and data analysis.

- ⁹⁰ The fundamental commitments of this paper are:
 - A security system for SDN environments against inward DDoS attacks;
 - The system indirectly protects victims servers by mitigating the DDoS at the source-end network;
 - The efficiency evaluation and comparison of distinct fast DDoS detection techniques applied on SDNs.

The remainder of this paper is organized as follows: Section 2 presents a study of related works; Section 3 describes the organization of the proposed system; Section 4 details the CNN method used for anomaly detection on the system's Detection Module; Section 5 discusses the performance results achieved; Finally, section 6 presents the conclusions and future works.

2. Related Works

Distributed Denial of Service (DDoS) attack is a critical issue in network security that costs organizations and individuals a great deal of time, money, and reputation. Based on this assertion/concern, various techniques for detecting DDoS attacks and reducing its effects in different network environments have been proposed [17]. In [18], the authors used an Artificial Neural Network (ANN) to detect DDoS attacks classifying the traffic into anomalous and genuine. The implemented ANN was trained with old and up-to-date data sets, and it successfully obtained a high detection rate of both known and unknown

attacks. Their solution was based on specific feature patterns as the source and destination addresses and ports. Their approach could not handle DDoS attacks where packet headers are encrypted.

Similarly, in [19] the authors detected application-layer DDoS attacks using a Multi-Layered Perceptron (MLP) classification algorithm. The proposed

5

95

MLP used Genetic Algorithm (GA) as a learning algorithm. A data set generated by a real attack was used during the tests. The findings indicated that important characteristics for attack identification include the number of HTTP GET requests for a particular address in a 20s long time slot, the entropy of the requests, and variance of the entropy. The results showed that the MLP achieved high rates for accuracy and sensitivity.

Wang *et al.* [20] proposed an approach where raw IP flow data are represented as an image and used Convolutional Neural Network (CNN) to classify and identify malicious traffic. The authors achieved good outcomes on the detection of different malicious events. This representation is a promising approach using CNN. However, by submitting raw flow data on the training process, the

- method may learn that specific IP addresses are related to malicious behavior.
 Liu et al. [21] propose two payload classification approaches based on Convolutional Neural Network (CNN) and Recurrent Neural Network (RNN), respectively. These approaches are used for attack detection, and the authors
 highlight that their ability to learn feature representations without feature engineering from the original data. The authors compare the proposed methods with different approaches, and achieved good results, with accuracy rates higher than 99% in tests using DARPA1998 data set.
- Despite such a high detection rate, mitigation of DDoS attack was not discussed in the earlier presented studies. Currently, software-defined networking offers network programmability, making this communication paradigm a trend for traffic controlling [22] and, consequently, contributing to containing this attack. In [23], the authors presented a DDoS-type attack detection and mitigation system suitable for cloud computing environments using SDN structure.
- Named DaMask, this system is divided into two modules. The first is responsible for detecting the attack, performing statistical analysis. It uses a graphical structure to store the known traffic patterns and, when unusual behavior is observed, this graph determines if malicious connections are occurring. The second module, specifically targeted the dynamic network environment, performing
- ¹⁴⁵ countermeasures, and generating logs about the detected attacks. With a simi-

lar purpose, in the mechanism proposed by [24], once a DDoS attack is detected, the anomaly attenuation occurs by inserting entries in the switch table of the first recognized switch in the propagation path of the anomaly. These entries have rules that discard packets whose address and destination port match the attack target.

150

Joldzic *et al.* [25] proposed a three layers defense for SDN topology. The outmost is located at the network gateway. This layer has an OpenFlow switch to slice and deliver the resulting chunks of incoming traffic to the subsequent layer. The second layer has several devices called processors, responsible for traffic analysis and anomaly detection. The last layer contains an OpenFlow 155 that aggregates the traffic forwarded by the processors and transmits it to the inside of the network. This approach presents two disadvantages. First, it is assumed that the computer network is free of internal anomalies. In this case, attacks can be launched by hosts inside the network and overwhelm the SDN controller. Second, splitting the traffic into different processors can also 160 lead to the division of the attack between them. This may hinder the search for anomalies since such a division may accidentally mask the attack. Also, to mitigate DDoS attacks, Chen et al. [26] used specialized software boxes to protect the control plane from overloading during the attack by enhancing the ingress switches scalability. 165

Several works employed push-back schemes to mitigate denial of service attacks [24]. When an attack is detected, the push-back strategy eliminates the attack traffic and notifies other forwarding devices about such traffic. According to [27], the push-back scheme imposes complexity and overhead in the network management because all forwarding devices in the attack path must be co-170 ordinated. To overcome this drawback, they proposed a collaborative DDoS mitigation scheme leveraging SDN. The authors deployed a secure controllerto-controller communication protocol lying in different autonomous systems to transmit attack information with each other. The authors designed a testbed

to test three deployment approaches (linear, centralized, and mesh) for policy 175 distribution to other autonomous systems. Experiments showed that mitigation was transferred from destination to source, saving valuable time, and network resources.

In addition to the traditional push-back mitigation scheme, DDoS security solutions were used at the victim-end because of the ease of deployment and availability of complete attack information. Behal *et al.* [28] argue the lack of sufficient computational resources at the victim-end along with the massive network traffic volume generated by DDoS attacks make security solution itself vulnerable. The authors proposed an ISP level distributed defense system to

divide the computational complexity among the nearest point of presence (PoP) routers. Traffic is monitored at all the ingress points of an ISP and sent to a central coordinator in the victim's network.

In this paper, we propose a security system able to protect the SDN controller against internal DDoS attacks targeting an external server. Differently from ¹⁹⁰ previous works, our proposal does not require the network infrastructure to be modified. Also, it eliminates the use of push-back to perform mitigation, thereby reducing the complexity of network management. By mitigating the attack at the source-end networks, the overall DDoS attack should be mitigated on the destination-end network, protecting both the targeted server and the SDN controller.

3. Proposed security system

In this section, we depict the functioning of the proposed SDN security system. It is designed to operate within the SDN central controller of ISP networks, helping to protect it against DDoS attacks. Furthermore, by preventing the DDoS attack to proceed to the Internet, the proposed system parallely mitigates DDoS attacks of external targets. This occurs through a "divide and conquer" approach, *i.e.*, the DDoS attack is mitigated inside the source-end network of several different ISP networks. Figure 1 summarizes this idea.

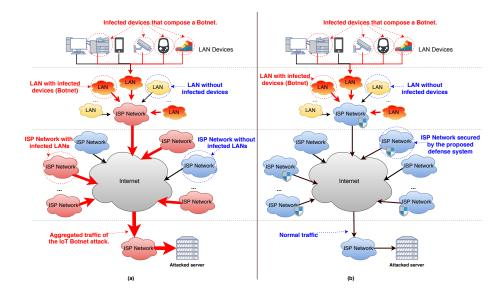


Figure 1: (a) Representation of a DDoS attack performed by an IoT botnet using different ISP networks. (b) Representation of the previous scenario with DDoS mitigation at the SDN controller of each ISP network.

In Figure 1 (a) represents a DDoS attack without the proposed protection, and (b) represents the attack after the mitigation process. The Internet interconnects several different ISP networks, which, in its turn, connects several LANs composed by heterogeneous devices. With the popularization of IoT solutions, these LANs tend to increase in size and traffic, which consequently make them powerful sources for DDoS attacks since IoT devices may be susceptible to malware infections [4].

These attacks lie upon their distributed architecture to impair the operation of the targets server. As shown in Figure 1 (a), different infected devices within several ISP LANs may target a single server, and the traffic aggregation between this attack and several others from different ISP networks provides a massive

resource depletion on the destination-end network. Depending on the amount of infected devices inside the ISP network, this situation may as well impair the operation of its SDN central controller and, consequently, the quality of its provided services to final users.

By preventing these malicious packets from passing through the SDN controller, the DDoS attack is mitigated before it reaches the target's network, as shown in Figure 1 (b). Furthermore, through the usage of dropping policies, malicious traffic will not impair the SDN controller, guaranteeing the ISP network to operate in its normal state.

To provide this protection, the proposed system is based on the analysis of ²²⁵ IP flow dimensions, using distinct features to recognize a pattern relating the networks normal operation and to detect the existence of DDoS attacks.

To reduce the DDoS impact over legitimate users, the proposed system operates in near real-time, extracting and analysing IP flow data in one-second intervals. This time interval analysis enables fast detection and mitigation, reducing the damage over both the SDN controller (and consequently its users)

and the external attacked server.

230

235

It is important to highlight that, in order to enable the speed of the detection and mitigation processes, the system operates autonomously. Thus, even though the system generates an alarm to inform the network administrator when a DDoS is detected, no human interaction is required. A flowchart representing the functioning of the proposed system is described by Figure 2.

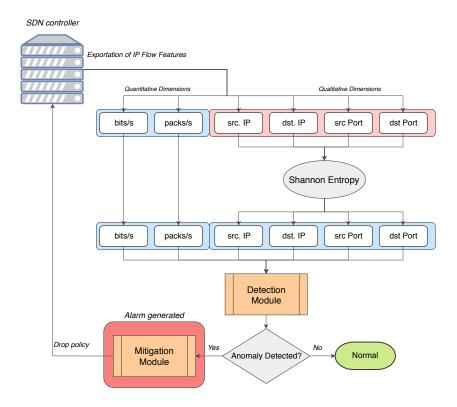


Figure 2: Overall functioning of the proposed SDN security system.

As shown, every second IP flow dimensions or features are exported from the SDN controller through the OpenFlow protocol (6 features in this example). These dimensions are heterogeneous data that can be classified as quantitative (like the rate of packages and bits per second) and qualitative features (like source/destination ports and IP addresses). To enable the usage of this data by the Detection Module, the qualitative dimension must be converted to a quantitative one. Thus, the qualitative dimensions are submitted to the Shannon Entropy, which highlights the concentration or dispersion degree of the analyzed time interval. Given a dimension $X = \{x_1, x_2, ..., xn\}$ in which x_i is the occurrence frequency of the sample *i* at a given time interval, the Shannon

entropy (H) for the dimension X is calculated through:

$$H(X) = -\sum_{i=1}^{N} \left(\frac{x_i}{S}\right) \log_2\left(\frac{x_i}{S}\right),\tag{1}$$

where S is the sum of all the occurrence frequencies of the elements present on the analyzed time interval $\left(S = \sum_{i=1}^{N} x_i\right)$.

250

Thus, if there is a high concentration of a specific destination IP Address, this dimension will be represented with a low entropy value. On the other hand, if there is a high dispersion in the data relating to the same dimension, a higher entropy value will be retrieved.

After this step, the quantitative data relating to the analysed dimensions are submitted to the Detection Module, responsible for analyzing and detecting the occurrence of DDoS attacks. If a DDoS is detected, then the Mitigation Module is triggered, generating a countermeasure policy that must be incorporated by the SDN controller.

As observed by Figure 2, the proposed system is composed of modules, and their relation is presented by Figure 3:

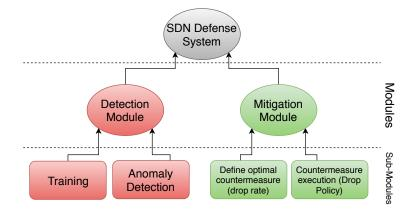


Figure 3: Modular organization of the SDN security system.

As seen, the proposed security system is separated into two main sections: the Detection and the Mitigation modules, which are composed by complementary sub-modules that contributes to their operation. As the name suggests, the Detection Module has the objective of detecting ²⁶⁵ and identifying DDoS attacks. In this module, we applied the Convolutional Neural Network approach and compared it with other methods for a performance comparison, which is presented in Section 5. As shown by Figure 3, the Detection Module is divided into two sub-modules: the "training process" and the "anomaly detection". As CNN is a supervised learning approach, it requires a prior step of training that will calibrate its classification outcomes. This process will be detailed in Section 4. The Anomaly Detection is the second sub-module, which is in charge of detecting DDoS events on the network over the analyzed IP flow features, as previously described.

The Mitigation Module is triggered when a DDoS event is identified by the ²⁷⁵ Detection Module, being responsible for the decision-making process that will provide the optimal countermeasures for the attack.

As the proposal of a novel mitigation scheme is not on the scope of this paper, we introduce here an approach presented in [29] to illustrate this module's operation.

- Thus, two other sub-modules compose the Mitigation one, the Game Theoretical countermeasure approach and the countermeasure execution. On the first sub-module, to calculate the optimal countermeasure policy for DDoS mitigation, a game theory (GT) based approach, described in [29], could be applied, where the process is implemented at an SDN border gateway device and used
- on the mitigation of DDoS attacks, protecting the networks central controller against internal and external attacks. As previously discussed, these attacks may not be targeting the operation of the SDN itself but, as the communication traffic passes through its central controller, it may be also impaired. The output of this sub-module is an optimal packet drop rate.
- The GT approach is a game of two players, the attacking user and the security system. As the DDoS traffic passes through the SDN controller before reaching its real target, for simplicity, we consider the attacker to be targeting the SDN controller. Thus, the attacking user aims to maximize the DDoS impact on the SDN controller while limiting its possibility of being identified.

The security system, in turn, tries to limit the impact generated by the attacking user to guarantee the normal operation of the services made available by the SDN (ISP). Such games are classified as zero-sum games since the loss of one player is the gain of another, and this gain is commonly defined as payoff. Different metrics are used for the payoff calculation, taking into account i) the

error between the analyzed time interval and the expected SDN behavior, ii) the cost of the attack for the attacker player, iii) the consumption of bandwidth by legitimate users compared to attacking ones on the average, iv) and legitimate users' estimated packet drop after the mitigation process [29].

The variables of these metrics are stated through a set of feasible moves ³⁰⁵ executed by the players. The security system is able to:

- Discard packets to avoid their processing;
- Authorize packets to be processed by the central controller.

The attacking user, in turn, is able to:

• Change the attack intensity (amount of packets/s transmitted by each attacking host);

310

• Change the amount of attacking hosts.

Finally, the second Mitigation sub-module, the "countermeasure execution", provides the SDN controller with the optimal packet dropping policy achieved by the GT approach. In short, the first mitigation sub-module estimates the
³¹⁵ optimal drop policy, and the second one sends it to the SDN central controller for operation.

4. Anomaly detection approach

We describe in this section the anomaly detection approach applied on the proposed System's Detection Module. A performance comparison between the presented method and others is available on Section 5.

4.1. Convolutional Neural Network (CNN)

Among the different approaches applied to the detection of computer network attacks and anomalies, deep learning methods are becoming increasingly popular among researchers. Deep learning methods are a subclass of machine learning that is capable of extracting patterns in complex data. Thus, it is widely applied to image recognition and pattern classification problems. As stated by [15], the deep in deep learning stands for the idea of successive layers of representations, as the number of layers representing a method is known as its depth. Deep learning methods commonly use three or more layers of representation, while shallow learning methods, like Multi-Layered Perceptron (MLP), focus on learning through only one or two layers.

In [21], the authors highlight that the main benefit of deep learning methods is the absence of manual feature engineering. In other words, the technique is capable of finding patterns among massive data sets during the training process ³³⁵ by itself, giving more importance to features that are more relevant to the classification process. This characteristic dramatically increases the classification outcomes, since complex patterns, sometimes stealth for human eyes, can be extracted from the data set.

In this paper, we apply a deep learning method known as Convolutional ³⁴⁰ Neural Network (CNN) on the detection of DDoS attacks. As described by [15], the fundamental difference between a fully connected layer (used by MLPs, for instance) and a convolutional layer is that the first learns global patterns in their input feature space, while the second is capable of learning local patterns. As CNN's are commonly applied to image processing environments, it can extract local patterns on the image, which significantly improves the accuracy of classification problems.

This precision is possible through the convolutional operations that compose CNN. A convolution is an operation between two functions that produces a third one, which expresses how the shape of one is modified by the other. As described by [15], convolutions operate over 3D tensors called *feature maps*. On image classification problems, for instance, they stand for two spatial axes (width and

height) and a *channel* axis (for RGB images, the channel is 3, wherein blackand-white images, it is 1). To convolve this input, a *filter* is applied through dot products to extract local patterns. The filter operates like a sliding window,

performing a dot product with all the unique positions where it can be put on the image, encoding specific characteristics of the input. In other words, a convolution works by sliding these filters of fixed size over the 3D input feature map, stopping at every possible location, and extracting the 3D patches, which are processed via dot products into 1D dimension outputs. These outputs, in turn, are reassembled into a 3D output map, as described in Figure 4.

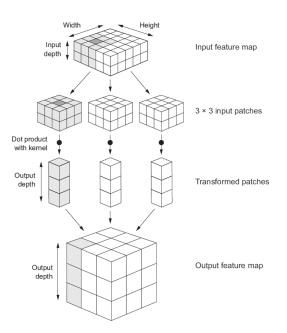


Figure 4: Operation of the convolution process. [15]

On CNN networks, Convolutional layers are commonly followed by Pooling layers, whose objectives are to reduce the spatial size of the representation. Thus, the pooling process reduces the number of parameters and computation in the CNN, *i.e.*, downsample feature maps. The most common approach used in this layer is the Max pooling, which consists of extracting windows from the input feature maps and outputting the max value of each channel [15], due to

its efficiency.

However, IP flow traffic data are represented as a time series, not an image. Thus, a variation of the traditional 2D convolutional operation is used in this
³⁷⁰ paper, the 1D-CNN [15]. In a straightforward comparison, it operates with the same structures and functions, but through 1-dimensional data (time series), like show by Figure 5.

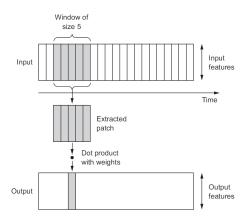


Figure 5: Convolution in one dimension. [15]

1D-Convolutional layers also receive 3D tensors as input: the first one representing the number of samples, the second standing for the time, and the ³⁷⁵ third for the features [15]. In this paper, as the system is operating with onesecond data, the input tensor is configured as (samples, features, channels). The architecture of the CNN implemented in this paper is described by Figure 6.

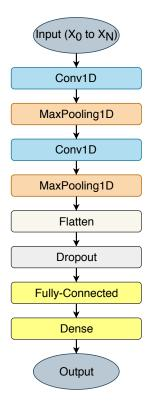


Figure 6: CNN architecture.

As observed, the architecture of the CNN is composed of a stack of two *Conv1D* and *MaxPooling1D* layers. They are followed by a *Flatten* layer, re-³⁸⁰ sponsible for transforming the 3D output of the previous layers into 2D inputs for the following layers, a *Dropout* layer, aiming to avoid over-fitting as CNN's tend to converge very fast to a solution, and a *Dense* or *Fully-Connected* layer, to perform a global model classification. The output is a single neuron with a sigmoid activation function for binary classification, *i.e.*, which classifies data ³⁸⁵ as normal or DDoS.

5. Performance outcomes

We examine in this section the performance results relating to the proposed detection module for the security system. For this, we tested the system over two different scenarios and compared the CNN approach with different methods

- for performance evaluation. These methods are: the Multi-Layered Perceptron (MLP) Network, a machine learning method with one hidden layer composed of 10 neurons; the Deep Neural Network (DNN) or Dense MLP (D-MLP) [15, 30], the deep learning version of the MLP, containing 3 hidden layers with 10 neurons on each one; and the Logistic Regression [13], which is a statistical model used
- to predict values taken by a categorical variable from a series of continuous or binary explanatory variables. All detection methods were implemented using Python and Keras on a computer using Windows 10 64bit, Intel Core i7 2.8GHz, and 8GB of RAM.

5.1. Scenario 1 - SDN simulated data

- ⁴⁰⁰ In this scenario, we applied simulated IP flows, generated through the network emulator Mininet, to perform the tests. Mininet is a lightweight software that enables the generation of realistic emulated SDN environments composed by hosts, links, switches, and controllers. One of its main advantages is the ease of the production of customized network topologies through a virtual machine.
- ⁴⁰⁵ To control the simulated network switches, we used the Open vSwitch, which is compatible with the Mininet environment. Together with Mininet, we applied the Floodlight, an SDN controller extensively utilized in literature, where the proposed security system is implemented. The OpenFlow protocol performs data collection.

Six switches compose the SDN environment used for the system's analysis.
As one central device interconnects the others, all the five remaining switches control from 24 to 40 hosts, totaling 120 to 200 connected hosts, respectively.
One of these switches stands for a boundary gateway device, containing the external (Internet) hosts and the attacked server. Figure 7 describes the network
⁴¹⁵ topology.

Seven days of SDN traffic (168 hours) were generated and used for both training and testing. Each day interval emulates the normal behavior of an ISP network, with higher data traffic on working hours and by the evening, while

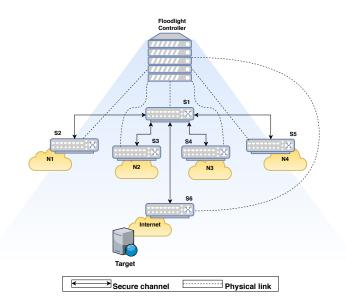


Figure 7: Simulated SDN topology.

lower data traffic occurs early in the morning and by dawn.

Two distinct-intensity occurrences of DDoS attacks were injected on the data of the first generated day (Day 1), which was utilized for training and adjustment of the methods anomaly detection procedures.

The following six generated days (Days 2 to 7) were applied to test the performance of the presented DDoS detection methods. A summary of each one of the training and test days is shown in Table 1. As observed, the testing days have different characteristics in comparison to the training day, all of them with a higher number of hosts, which should make the attacks stealthier, *i.e.*, harder to detect. Days 2 and 3 have an increased number of attacking hosts on different periods of the day. On days 3 and 4, we applied 150 hosts on the network, where 15 and 20 of them are malicious ones, respectively. Finally, Days 6 and 7 use 150 hosts on the architecture, in which 10 of them are malicious nodes. These are stealthier scenarios, in which their only difference is the attack duration: while the attack on Day 6 lasts for 3638 time intervals, the same attack lasts for 618 time intervals on Day 7.

	Day 1	Day 2	Day 3	Day 4	Day 5	Day 6	Day 7
Switches	6	6	6	6	6	6	6
Hosts	120	200	200	150	150	150	150
# of DDoS attacks	2	1	1	1	1	1	1 (short)
# of attacking hosts	15	20	20	15	20	10	10

Table 1: Summary of training (Day 1) and test days (Days 2 to 7) on the first scenario.

- In this first scenario, we exported six IP flow dimensions from the SDN controller, which are: Bits and Packets per second, Source and Destination IP addresses and Ports. With this amount of analyzed features, the number of computed parameters is low. So, we suppressed the first MaxPooling layer of Figure 6 to avoid data loss. The parameters were set with 16 and 8 filters for the first and second Conv1D layers, respectively, both with kernel (filter) size 3. The second MaxPooling1D was set with a pool size of 2, and the Dropout
- with a rate of 0.5. The Fully-connected layer is composed of 10 neurons, and the output layer is formed of 1 neuron to generate a binary result. All methods were tested through 1000 epochs.

445

We applied classical anomaly detection statistic techniques to measure their efficiency in detecting DDoS attacks targeting an external server. Figure 8 shows the outcomes achieved by each one of the tested methods through confusion matrices.

As observed, the CNN method fared better, achieving the lowest false-⁴⁵⁰ positive (FP) rate, *i.e.*, when benign data are classified as a DDoS attack, followed by MLP, D-MLP, and LR methods. MLP and D-MLP methods achieved lowest false-negative (FN) rates, *i.e.*, when a DDoS interval is classified as normal, but the difference between them and CNN is small.

Other classical metrics used to measure anomaly detection performance are the accuracy, precision, recall and f-measure techniques. Accuracy shows the percentage of time intervals correctly classified. Precision estimates the ratio of intervals correctly recognized as DDoS among all the samples classified as DDoS.

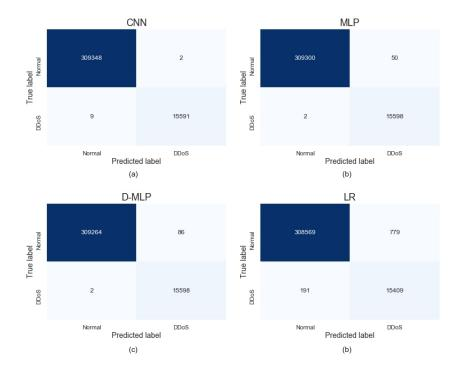


Figure 8: Confusion Matrices of the tested methods relating the first test scenario.

The recall metric represents the percentage of correctness for DDoS intervals.
Finally, F-measure represents the harmonic mean between recall and precision.
The results achieved by the tested methods using these metrics on each day are shown by Figures 9 to 12.

In this test scenario, despite the results presented by the confusion matrices, a global analysis of the accuracy rates, presented by Figure 9, shows that all methods achieved good classification results on the average. The accuracy rates ⁴⁶⁵ were higher than 99.5% for all tested approaches for all analyzed days, except for the LR method on Day 6. CNN method presented better results in comparison to the other methods, despite the similarity of their outcomes (rates around 99.9% on the average), as the difference between CNN, MLP, and D-MLP accuracies are around 0.01%. The LR method achieved the lowest accuracy results, with rates around 0.03% lower than CNN on the average. This method achieved

an accuracy rate of around 97% on Day 6, a day with a stealthier attack. How-

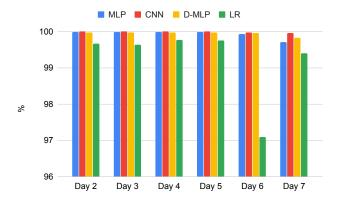


Figure 9: Methods' accuracy outcomes for the first test scenario.

ever, on Day 7, the LR method achieved an improved accuracy outcome, even though both days present the same attack intensity. This occurrence is due to the attack duration since Day 7 has a shorter malicious time interval than Day ⁴⁷⁵ 6.

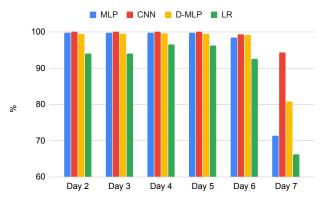


Figure 10: Methods' precision outcomes for the first test scenario.

As shown by Figure 10, the CNN method achieved better outcomes for the precision metric, with a rate of 99.9% on the average. This result was expected, as the analysis of the confusion matrices pointed out that this method is more efficient in classifying benign intervals. Furthermore, MLP achieved precision rates of 99.7% on the average, faring slightly better than its deep-learning ap-

proach, which achieved precision rates of 99.4% on the average, possibly due to an overfitting occurrence. As pointed out by [15], when a small amount of data is available, models with fewer layers tend to be more efficient. Finally, the LR method fared worse, achieving better results on Days 4 and 5, when the number

of hosts and attack intensity are nearer to the training set, with a precision rate of 95.1% on the average. However, most methods achieved low precision rates on Day 7, which is due to the day's characteristics (low DDoS intensity for a short period). On this day, CNN achieved a precision rate of 94.2%, which is lower than the results regarding the other analyzed days but significantly higher than the rates achieved by the different methods. Thus, it is possible to infer that the CNN method efficiently extracted the main characteristics of both benign

and malicious traffic.

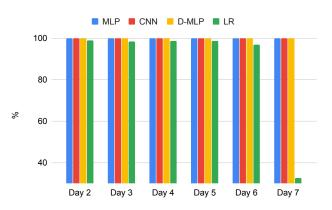


Figure 11: Methods' recall outcomes for the first test scenario.

As previously cited, the recall metric shows the efficiency in identifying DDoS intervals. The results presented by Figure 11 show that CNN, MLP, and D-⁴⁹⁵ MLP achieved very similar results, with rates of around 99.9%, even though CNN fared slightly worse (with recall rates 0.04% lesser than MLP and D-MLP methods). Although LR fared worse than the other approaches, it achieved recall values higher than 96.7% on days 2 to 6, which is a good outcome. However, this method produced a low recall rate on Day 7, which points out that it could not efficiently identify the attack with low intensity performed over a short period in this scenario.

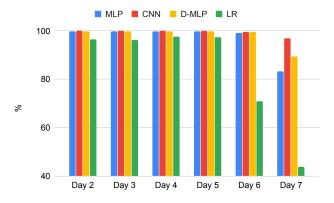


Figure 12: Methods' f-measure outcomes for the first test scenario.

Finally, Figure 12 presents the methods' outcomes relating to the f-measure metric. As it represents the harmonic mean between precision and recall metrics, CNN fared slightly better than the other techniques on Days 2 to 6, with rates
of 99.9% on the average, followed by MLP, D-MLP, and LR methods, which achieved average rates of 99.7%, 99.6% and 91.7%, respectively. However, on Day 7, due to the test day's characteristics, the f-measure achieved by the tested approaches differs the most, with rates of 97%, 89.3%, 83.3%, and 43.8% for the methods CNN, D-MLP, MLP, and LR, respectively. Although all the tested approaches were able to detect DDoS attacks on the analyzed days efficiently, only the CNN method consistently performs this task on all evaluated days, which proves its efficiency in comparison to the other tested approaches.

Figure 13 presents a radar plot that summarizes the results previously addressed in a single image, where the nearer to the outer circle, the closer to
⁵¹⁵ 100% the analyzed approach fared on the average for the four measurement techniques. While CNN, MLP, and D-MLP reached similar outcomes for accuracy and recall, CNN achieved better results for precision and f-measure rates.

Thus, in this test scenario, it is possible to conclude that the CNN method achieved the best classification results, operating as an efficient DDoS identifier ⁵²⁰ at the Detection Module of the presented SDN defense system.

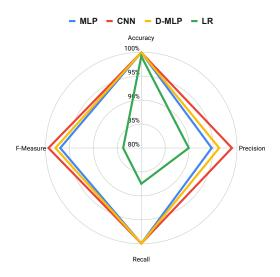


Figure 13: Radar plot presenting the methods' average outcomes for the first test scenario.

5.2. Scenario 2 - CICDDoS 2019 Data set

525

530

In this scenario, we applied simulated IP flows collected from a public data set called CICDDoS 2019 [16]. It generates realistic background traffic profiled through B-Profile System to abstract the behavior of human interactions for benign traffic. In this data set, the authors abstract the behavior of 25 users based on different protocols, such as HTTP, FTP, and SSH.

The CICDDoS 2019 data set separates the data into two days. The first one is a training day, containing 12 types of different DDoS attacks, including NTP, DNS, MSSQL, LDAP, NetBIOS, SNMP, UDP, UDP-Lag, SSDP, Syn, WebDDoS and TFTP. The second is a testing day, containing 6 different DDoS attacks, which are NetBIOS, LDAP, MSSQL, UDP, UDP-Lag, and Syn.

This data set provides data with 87 extracted IP Flow features, such as source and destination IP addresses and ports, protocols, several flags, counters, and flow identification features. All the data was submitted to a data formatting

⁵³⁵ process to convert qualitative features into quantitative ones, and to group data into one-second intervals like described in section 3.

The parameters of the CNN were set with 64 and 32 filters and a kernel

size of 32 and 16 for the first and second Conv1D layers, respectively. Both MaxPooling1D layers were set with a pool size of 2, and the Dropout with a rate of 0.5. The Fully-connected layer is composed of 10 neurons, and the output

la

540

550

rate of 0.5. The Fully-connected layer is composed of 10 neurons, and the output layer is formed of 1 neuron to generate a binary result. All methods were tested through 1000 epochs.

The efficiency measurement was performed as described in the first test scenario, comparing CNN with the methods MLP, D-MLP, and LR over classical techniques. Figure 14 shows the outcomes achieved by each one of the tested methods through confusion matrices on this scenario.

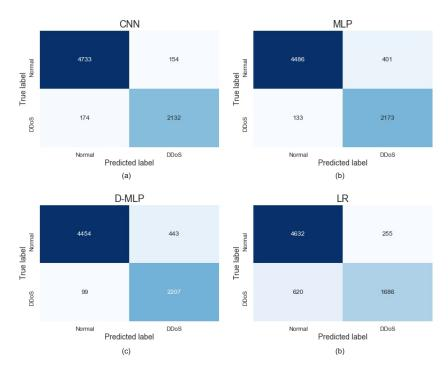


Figure 14: Confusion Matrices of the tested methods relating the first test scenario.

The second test scenario presents some interesting differences from the first one, which can be observed at the Confusion Matrices presented by Figure 14. Besides having less normal intervals, the DDoS attacks present in this data are related to 12 different behaviors, which makes the binary classification process a complex task. As observed by the confusion matrices, the number of falsepositive and false-negative intervals is higher for all the methods in comparison to the ones achieved in the first test scenario. With relation to the number of false-positive intervals, the CNN method fared better, followed by LR, MLP,

- and D-MLP, respectively. When considering the false-negative intervals, the D-MLP fared better, followed by MLP, CNN, and LR methods. While MLP and D-MLP presented a greater difficulty in classifying normal intervals, the LR method faired worse on classifying DDoS intervals. The CNN method, in turn, presented the most balanced outcome.
 - MLP CNN D-MLP LR

The results achieved by the tested methods using classical metrics in this scenario are shown in Figure 15

Figure 15: Methods' outcomes for accuracy, precision, recall and f-measure metrics over the second test scenario.

As observed in Figure 15, the CNN method obtained better accuracy measures, reaching a rate of 95.4%, followed by D-MLP, MLP, and LR approaches, which achieved rates of 92.6%, 92.5% and 87.8%, respectively.

565

560

For the precision metric, the CNN approach also fared better, with a rate of 93.3%, followed by LR, MLP, and D-MLP methods, with 86.8%, 84.4% and 83.4% precision rates, respectively.

For the recall metric, the D-MLP achieved the best results, with a rate of 95.7%, followed by MLP, with a percentage of 94.2%, CNN, which reached a 92.4% recall measure, and LR, with a rate of 77.1%.

Finally, for the f-measure metric, the CNN method achieved better outcomes with a rate of 92.8%, followed by D-MLP, MLP, and LR methods, which obtained an f-measure result of 89.2%, 89% and 79.4%, respectively.

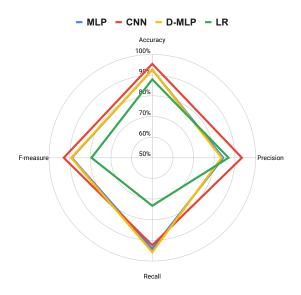


Figure 16: Radar plot presenting the methods' average outcomes for the second test scenario.

Figure 16 summarizes the previously addressed metrics' results in a single figure. In short, CNN methods achieved better accuracy, precision, and f-measure results than the other tested methods, reaching values around 95%. In turn, D-MLP presented the best recall outcome, followed by the MLP method, which produced similar results using fewer layers.

As the results achieved in the first scenario, the CNN method also fared ⁵⁸⁰ better on the average than the other approaches on the second test environment, achieving promising test outcomes that make it an efficient technique on DDoS detecting.

5.3. Mitigation

As previously discussed in section 3, the proposal of a novel mitigation approach is not in the scope of this paper. So, to demonstrate the efficiency of the presented SDN security system, we applied a game-theoretical (GT) approach, proposed in [29], on the mitigation module. This method is used in DDoS mitigation of internal attacks against external targets.

The Mitigation module is in charge of providing the SDN central controller ⁵⁹⁰ with the optimal drop policy, aiming to mitigate or even interrupt the DDoS attack entirely. By preventing the distributed attack from reaching the Internet, it is possible to mitigate the attack on the destination-end network indirectly.

Every second, IP flow data are collected and submitted to the Detection module, where a classification process occurs based on the anomaly detection ⁵⁹⁵ method. This classification outcome may be a "normal" label or a "DDoS" one, in which the Mitigation module is triggered. Thus, the GT-approach analyses the provided information to automatically determine the optimal drop rate as a DDoS countermeasure. Figure 17 shows the traffic of the analyzed SDN before and after the mitigation process, relating the first test day of the first scenario through the usage of the CNN anomaly detection method. For better understanding, the figure shows the traffic from 12:30 to 19:30, the interval in which the DDoS attacks occurred.



Figure 17: Hexa-dimensional IP flow view of the analyzed SDN, with two DDoS attacks based on 15 hosts, before and afterwards the procedures of detection and mitigation utilizing CNN and GT.

As observed, the GT-approach retrieved the optimal drop policy, which was

incorporated by the SDN controller at the next time interval, *i.e.*, at the upcoming second from the CNN detection. It is also possible to observe that the
final stage of the attacks was not mitigated. It occurs because the drop policy
generated to minimize the DDoS has a lifespan of one hour, and the attacks
lasted longer. When this happens, a new alarm will be generated by the detection module, and the GT-approach will be triggered once again, restarting the
process.

As the results point out, the GT-approach was able to mitigate the DDoS attacks successfully. The mitigation module brings the SDN back to its regular operation, and GT represents a feasible approach against both internal and external DDoS attacks.

615 6. Conclusions

The proposed defense system was capable of inspecting the SDN traffic behavior in one-second time intervals. It effectively detects and mitigates the occurrence of DDoS attacks on the controller and, consequently, over the external targeted server.

620

- We presented a Convolutional Neural Network (CNN) approach to acting within the Detection module, which was tested against three other anomaly detection approaches: the Logistic Regression (LR); the Multi-Layered Perceptron (MLP) network; and Dense MLP. The methods were submitted to two test scenarios. The first one uses simulated SDN data, generated using Mininet and
- Floodlight, over four different days containing DDoS attacks. The second one uses a public data set known as CicDDoS 2019, providing more than 12 types of DDoS attacks. As the LR method fared worse on most tests, the other three tested methods achieved relatively good results. The CNN method achieved low false-positive rates, higher accuracy, precision, and f-measure outcomes.
- ⁶³⁰ The MLP and D-MLP methods fared better for the recall metric, achieving similar results.

Moreover, we described the Mitigation module and presented an example

of an operation using a game-theoretical approach. To mitigate the attack, we applied a Game Theory (GT) based technique that optimizes the packet discard

rate in a policy applied inside the central controller of the SDN. The outcomes reveal that the mitigation approach is efficient in restoring the SDN's regular operation.

For future works, we intend to increase the number of hosts on the simulated SDN environment to test the behavior of the proposed system against stealthier
DDoS internal attacks. Furthermore, we want to study the impact of recurrent deep learning approaches, such as LSTM and GRU, on classification problems such as DDoS detection in SDN environments.

Acknowledgments

This study was financed in part by the National Council for Scientific and Technological Development (CNPq) of Brazil under Grants 310668/2019-0 and 309335/2017-5; by the "Ministerio de Economía y Competitividad" in the "Programa Estatal de Fomento de la Investigación Científica y Técnica de Excelencia, Subprograma Estatal de Generación de Conocimiento" within the project under Grant TIN2017-84802-C2-1-P; by FCT/MCTES through national funds and when applicable co-funded EU funds under the Project UIDB/EEA/50008/2020;

and by the Coordenação de Aperfeiçoamento de Pessoal de Nível Superior (CAPES) by the granting of a scholarship through the "Programa de Doutorado Sanduche no Exterior (PDSE) 2019". Finally, this work was supported by Federal University of Paraná (UFPR) under Project Banpesq/2014016797.

655 References

 I. Tudosa, F. Picariello, E. Balestrieri, L. De Vito, F. Lamonaca, Hardware security in iot era: the role of measurements and instrumentation, in: 2019
 II Workshop on Metrology for Industry 4.0 and IoT (MetroInd4.0 IoT), 2019, pp. 285–290. doi:10.1109/METROI4.2019.8792895.

- [2] A. El-Mougy, M. Ibnkahla, L. Hegazy, Software-defined wireless network architectures for the internet-of-things, in: 2015 IEEE 40th Local Computer Networks Conference Workshops (LCN Workshops), 2015, pp. 804–811. doi:10.1109/LCNW.2015.7365931.
- [3] N. Chaabouni, M. Mosbah, A. Zemmari, C. Sauvignac, P. Faruki, Net work intrusion detection for iot security based on learning techniques, IEEE Communications Surveys Tutorials 21 (3) (2019) 2671–2701. doi: 10.1109/COMST.2019.2896380.
 - [4] H. Kim, T. Kim, D. Jang, An Intelligent Improvement of Internet-Wide Scan Engine for Fast Discovery of Vulnerable IoT Devices, Symmetry 10 (5). doi:10.3390/sym10050151.

670

- [5] N. Bizanis, F. A. Kuipers, Sdn and virtualization solutions for the internet of things: A survey, IEEE Access 4 (2016) 5591-5606. doi: 10.1109/ACCESS.2016.2607786.
- [6] A. Caraguay, A. Peral, L. López, L. Villalba, SDN: Evolution and Opportunities in the Development IoT Applications, International Journal of Distributed Sensor Networks 10 (5) (2014) 735142. doi:10.1155/2014/ 735142.
 - [7] A. Rego, L. Garcia, S. Sendra, J. Lloret, Software Defined Network-based control system for an efficient traffic management for emergency situations
- in smart cities, Future Generation Computer Systems 88 (2018) 243 253. doi:https://doi.org/10.1016/j.future.2018.05.054.
 - [8] CISCO, Annual cybersecurity report, Accessed 2 February 2019 (2018). URL https://www.cisco.com/c/en/us/products/security/ security-reports.html
- [9] C. Kolias, G. Kambourakis, A. Stavrou, J. Voas, Ddos in the iot: Mirai and other botnets, Computer 50 (7) (2017) 80–84. doi:10.1109/MC.2017.201.

[10] M. L. Proenca, B. B. Zarpelao, L. S. Mendes, Anomaly detection for network servers using digital signature of network segment, in: Advanced Industrial Conference on Telecommunications/Service Assurance with Par-

tial and Intermittent Resources Conference/E-Learning on Telecommunications Workshop (AICT/SAPIR/ELETE'05), 2005, pp. 290-295. doi: 10.1109/AICT.2005.26.

- [11] M. Semerci, A. T. Cemgil, B. Sankur, An intelligent cyber security system against ddos attacks in sip networks, Computer Networks 136 (2018) 137
- 695 154. doi:https://doi.org/10.1016/j.comnet.2018.02.025.

690

700

705

- J. Mirkovic, G. Prier, P. Reiher, Attacking ddos at the source, in: 10th IEEE International Conference on Network Protocols, 2002. Proceedings., 2002, pp. 312–321. doi:10.1109/ICNP.2002.1181418.
- [13] L. F. Carvalho, T. Abrão, L. de Souza Mendes, M. L. Proença, An ecosystem for anomaly detection and mitigation in software-defined networking, Expert Systems with Applications 104 (2018) 121 133. doi:https://doi.org/10.1016/j.eswa.2018.03.027.
- B. Mladenov, Studying the ddos attack effect over sdn controller southbound channel, in: 2019 X National Conference with International Participation (ELECTRONICA), 2019, pp. 1–4. doi:10.1109/ELECTRONICA. 2019.8825601.
- [15] F. Chollet, Deep Learning with Python, 1st Edition, Manning Publications Co., Greenwich, CT, USA, 2017.

[16] I. Sharafaldin, A. Lashkari, S. Hakak, A. Ghorbani, Developing realis tic distributed denial of service (ddos) attack dataset and taxonomy, in:
 2019 IEEE 53rd International Carnahan Conference on Security Technology, 2019.

[17] G. Fernandes, Jr., J. J. Rodrigues, L. F. Carvalho, J. F. Al-Muhtadi, M. L. Proença, Jr., A comprehensive survey on network anomaly de-

- tection, Telecommun. Syst. 70 (3) (2019) 447-489. doi:10.1007/ s11235-018-0475-8. URL https://doi.org/10.1007/s11235-018-0475-8
 - [18] Z. Wang, An elastic and resiliency defense against DDoS attacks on the critical DNS authoritative infrastructure, Journal of Computer and System

720

Sciences 99 (2019) 1 – 26. doi:https://doi.org/10.1016/j.jcss.2017.05.012.

- [19] K. Johnson Singh, K. Thongam, T. De, Entropy-based application layer ddos attack detection using artificial neural networks, Entropy 18 (10). doi:10.3390/e18100350.
- ⁷²⁵ URL http://www.mdpi.com/1099-4300/18/10/350
 - [20] Y. Wang, J. An, W. Huang, Using cnn-based representation learning method for malicious traffic identification, in: 2018 IEEE/ACIS 17th International Conference on Computer and Information Science (ICIS), 2018, pp. 400–404. doi:10.1109/ICIS.2018.8466404.
- [21] H. Liu, B. Lang, M. Liu, H. Yan, Cnn and rnn based payload classification methods for attack detection, Knowledge-Based Systems 163 (2019) 332 – 341. doi:https://doi.org/10.1016/j.knosys.2018.08.036.
 URL http://www.sciencedirect.com/science/article/pii/ S0950705118304325
- [22] J. M. Jimenez, O. Romero, J. Lloret, J. R. Diaz, Energy savings consumption on public wireless networks by sdn management, Mobile Networks and Applicationsdoi:10.1007/s11036-016-0784-7.
 - [23] B. Wang, Y. Zheng, W. Lou, Y. T. Hou, DDoS attack protection in the era of cloud computing and Software-Defined Networking, Computer Networks
- ⁷⁴⁰ 81 (2015) 308 319. doi:https://doi.org/10.1016/j.comnet.2015.02. 026.

- [24] Y. Cui, L. Yan, S. Li, H. Xing, W. Pan, J. Zhu, X. Zheng, SD-Anti-DDoS: Fast and efficient DDoS defense in software-defined networks, Journal of Network and Computer Applications 68 (2016) 65 - 79. doi:https:// doi.org/10.1016/j.jnca.2016.04.005.
- [25] O. Joldzic, Z. Djuric, P. Vuletic, A transparent and scalable anomaly-based DoS detection method, Computer Networks 104 (2016) 27 - 42. doi: https://doi.org/10.1016/j.comnet.2016.05.004.
- [26] K. Chen, A. R. Junuthula, I. K. Siddhrau, Y. Xu, H. J. Chao, SDNShield: Towards more comprehensive defense against DDoS attacks on SDN control plane, in: 2016 IEEE Conference on Communications and Network Security (CNS), 2016, pp. 28–36. doi:10.1109/CNS.2016.7860467.
 - [27] S. Hameed, H. Ahmed Khan, SDN Based Collaborative Scheme for Mitigation of DDoS Attacks, Future Internet 10 (3). doi:10.3390/fi10030023.
- [28] S. Behal, K. Kumar, M. Sachdeva, D-FACE: An anomaly based distributed approach for early detection of DDoS attacks and flash events, Journal of Network and Computer Applications 111 (2018) 49 - 63. doi:https: //doi.org/10.1016/j.jnca.2018.03.024.
- [29] M. V. O. D. Assis, A. H. Hamamoto, T. Abrão, M. L. Proença, A Game Theoretical Based System Using Holt-Winters and Genetic Algorithm With Fuzzy Logic for DoS/DDoS Mitigation on SDN Networks, IEEE Access 5 (2017) 9485–9496. doi:10.1109/ACCESS.2017.2702341.
 - [30] R. Abdulhammed, M. Faezipour, A. Abuzneid, A. AbuMallouh, Deep and machine learning approaches for anomaly-based intrusion detection of imbalanced network traffic, IEEE Sensors Letters 3 (1) (2019) 1–4.
 - doi:10.1109/LSENS.2018.2879990.

765

Marcos Vinicius Oliveira de Assis is a professor of the Federal University of Paraná, Brazil. He received a M.Sc. in Computer Science at the State University of Londrina Brazil and is a Ph.D. student in Electrical Engineering at the same institution. He worked as a visiting researcher at the Polytechnic University of Valencia Spain. He is part of the research group "Computer Networks and Data Communication."

Luiz Fernando Carvalho received the Ph.D. degree in Electrical Engineering and Telecommunications from State University of Campinas in 2018.

He completed his masters degree in Computer Science at State University of Londrina in 2014. He has experience in Computer Science with emphasis in Computer Networks and is part of the research group Computer Networks and Data Communication. His main research interests are management and security of computer networks.

Joel J. P. C. Rodrigues is a professor in the Department of Informatics of the University of Beira Interior, Covilhã, Portugal, and researcher at the Instituto de Telecomunicações, Portugal. He received a PhD degree in informatics engineering, an MSc degree from the University of Beira Interior. He is a licensed professional engineer (as senior member), member of the Internet Society, an IARIA fellow, and a senior member of ACM and IEEE.

Jaime Lloret received his B.Sc.+M.Sc. in Physics in 1997, his B.Sc.+M.Sc. in electronic Engineering in 2003 and his Ph.D. in telecommunication engineering (Dr. Ing.) in 2006. He is currently Associate Professor in the Polytechnic University of Valencia. Since 2016 he is the Spanish researcher with highest h-index in the TELECOMMUNICATIONS journal list according to Clarivate Analytics Ranking. He is an IEEE Senior, ACM Senior and IARIA Fellow.

790

Mario Lemes Proença Jr. is an Associate Professor and leader of the research group that studies computer networks in the Computer Science Department at State University of Londrina (UEL), Brazil. He received the Ph.D.

⁷⁹⁵ degree in Electrical Engineering and Telecommunications from State University of Campinas (UNICAMP) in 2005. He received a M.Sc degree in Computer Science from the Informatics Institute of Federal University of Rio Grande do Sul (UFRGS), in 1998.