

### ArchiDOCT, 17 (1) DATA

# So Similar, So Different: Diving in the Physical and Acoustic Features of Two theatres. A Case Study

Blanca Pérez-Aguilar<sup>1</sup><sup>a</sup>, Alberto Quintana-Gallardo<sup>1</sup><sup>b</sup>, Ana Llopis-Reyna<sup>1</sup><sup>c</sup>, Ignacio Guillén-Guillamón<sup>1</sup><sup>d</sup>

<sup>1</sup> Centro de Tecnologías Físicas, Universidad Politécnica de Valencia, Valencia, Spain

Keywords: room acoustics, acoustic parameters, reverberation time, performance spaces

## archiDOCT

Vol. 17, Issue 1, 2021

The study of the acoustic conditions of Concert Halls, Theatres, and Opera House offers the possibility of understanding better the behavior of those spaces. Many researchers

a Blanca Pérez-Aguilar (Valencia, 1978) is an architect and holds a master's degree in building construction from the Universitat Politècnica de València.

She has collaborated with several offices of architecture, calculating structures and developing civic building rehabilitation projects, such as the Bellas Artes San Pío V Museum of Valencia, the headquarters of the Universidad Católica de Valencia or the Center of Social and Urban Innovation of the Valencia City Council 'Las Naves'.

She has been always interested in acoustics. After her master's degree thesis 'Catalogación de teatros y auditorios con caja escénica de la Comunidad Valenciana. Soluciones constructivas de algunos casos' (2014), she had the chance to continue her work with Prof. Llopis-Reyna and Prof. Guillén-Guillamón, both professors of the Centro de Tecnologías Físicas, the latter being her PhD thesis director.

She has published a chapter in the book '*Reactive proactive architecture*' (2018). She did a research visit at the Design Machine Group of the Department of Architecture, College of Built Environments, of the University of Washington (2020) to acquire new knowledge in the use of acoustic simulation techniques in combination with algorithms of optimization. She has worked with Python and Pachyderm Acoustical Simulation to automate and optimize the absorption coefficients adjustment of a room.

She is currently studying the absorption spectrum values of the stage opening in theaters applying the response surface methodology. Part of her research involves measuring acoustic parameters and collecting data from theaters. Additionally, she is studying the dimensional factors that affect the acoustic performance of venues by analyzing the interrelation of the collected data of each space.

- b Alberto Quintana-Gallardo is Architectural acoustics, Life Cycle Assessment, and sustainable building construction. He has published research papers in three high-impact journals. His most notable paper is entitled "Comparative Life Cycle Assessment of gypsum plasterboard and a new kind of bio-based epoxy composite containing different natural fibers", published in the Journal of Cleaner Production. The year 2020 he received an Honorable Mention in the scientific award "XV Premio de Investigación Cientificotécnico "*Ciutat Algemesi*". He has also participated in 6 conferences and written one book chapter. From the year 2016 to the year 2018, he worked as a member of the Spanish National project BIAEFIREMAT. The year 2021 joined a project designed to design a circular economy model for the value chain of medical textiles. He also works on a project in which he evaluates the environmental impact of new sustainable materials for the building environment. His latest work, which is currently under peerreview, deals with the use of rice straw waste as a building material in Valencia (Spain).an Ph.D. candidate at the Polytechnic University of Valencia since the year 2016, specialized in
- c Ana Llopis-Reyna (San Sebastian 1953), PhD Architect on Architectural Acoustics from the Polytechnic University of Valencia in 1986, professor at Applied Physics Department of School of Architecture of Valencia (UPV) and researcher at the Physics Technologies Center. Director of the School of Architecture of Valencia in the period 2008-2012. Secretary of the Conference of Directors of Schools of Architecture of Spain in the period 2010-2012. She has participated in 9 competitive national and international projects. She has been the main researcher in a competitive national research project related to acoustical insulation of lightweight partitions. Author of 19 scientific-technical articles in international journals like Acustica, Applied Acoustics, Building and Environment, Journal of Acoustics and Vibration, Habitat Futura, Fundación Arquitectura Contemporánea. She has participated in 18 International Conferences with contribution related to her research and teaching innovation. She has participated in several scientific or editorial committees. Co-author of 2 books related to architectural acoustics. Her main research interest are Acoustics, Sustainable construction, and Indoor environment quality. She has directed 6 PhD Thesis. She usually works as technical consultant on topics related to Acoustic Design of Concert and Opera Halls and theaters, Acoustic Characterization of listening rooms and Sound insulation.
- d **Ignacio Guillén-Guillamón** is a PhD Architect on Architectural Acoustics from the Polytechnic University of Valencia in 1999, professor at Applied Physics Department of School of Architecture of Valencia (UPV) and researcher at the Physics Technologies Center. He has participated in 5 competitive national and international projects. He has been the main researcher in a competitive project in the UPV internal call related to the indoor quality of teaching spaces. Author of 16 scientific-technical articles in international journals like Applied Acoustics, building and Environment, Energy and Buildings, Journal of Cleaner Production and Sustainability. He has participated 30 International Conferences with contribution related both to his research and teaching innovation. Co-author of 2 books to promote sustainability in building as well as 2 book chapters. Guest speaker in 2018 at the Academic International Real Estate Congress and as a guest speaker at the BECSA R&D&I Conference in four editions 2011, 2015, 2017 and 2019. His main research interest are Acoustics, Sustainable construction, Indoor environment quality related to Sustainability & Life cycle analysis in building. He has directed 3 PhD Thesis. Also he usually work as technical consultant on topics related to Acoustic Design of Concert and Opera Halls and theaters, Acoustic Characterization of listening rooms, Sound insulation, Passive solar architecture and natural ventilation, Energy Efficiency and Whole Building Simulation.

have dealt with the physical and acoustic characteristics of landmark venues that host live performances, but many of them still need to be characterized and studied. The present work aims to perform a comparative analysis of two theatres. We have chosen two theatres with similar characteristics except one, the volume of the main hall in this case: the Olympia Theatre and the Talia Theatre, both located in the city of Valencia (Spain). We want to get deeper into the factors that influence how a certain space sounds. More specifically, the ratios between stage area and audience area.

We have collected geometrical data of both spaces, such as room volume, fly-tower volume, audience surface, stage surface, stage opening surface area, acoustical surface area, etc.; and material and architectural detail data to determine the absorption coefficient of the different surfaces of the space. Moreover, we will conduct acoustical measurements surveys in both theaters.

To summarize, we will work in a three-axis strategy: geometric, acoustic absorption and onsite analytic data, to evaluate the influence of the different parameters in the acoustic behavior of the room and the relationships between them.

#### 1. Introduction

Acoustics started to be studied as a science at the beginning of the 20<sup>th</sup> century (Beranek, 1992). Before that date, the design of acoustic spaces was based on a combination of trial and error and copying the shape and proportions of other previous successful venues. The reverberation time was the first parameter used to analyze the acoustic of a space. The reverberation time depends on the shape and size of the enclosure, the materials used in the construction of the room, and the way they are built. Some designers of the time ignored the influence that the shape and the proportions of the room have. Because of that, they only paid attention to the reverberation time, which has proven to be insufficient for an adequate acoustic design. Between 1900 and 1950 the importance given to the shape of concert halls and theaters decayed. There are some design aspects, especially in proscenium theaters, that are often taken for granted despite their relevance in architectural acoustics. A tight design in longitudinal section with deep boxes keeps the room volume small, providing a low reverberation time and limiting the distance from the last row to the stage, which is desirable, both visually and acoustically (Barron & Foulkes, 1994).

This work is part of a broader investigation carried out in the Centro de Tecnologías Físicas, Universidad Politécnica de Valencia, Valencia, Spain. The research involves performing acoustic measurements in theaters and create acoustic models of them to study the behavior of the determined surfaces. Theaters located in the region of Valencia have been selected mainly due to the quality and number of available spaces, the proximity, and the operability (each measurement takes approximately between 3 and 4 hours).

The region of Valencia has a long musical tradition. Almost every city has at least one musical society, (there are more than 400 concert bands [Ruiz Monrabal, 1993]). It is common for these societies to have their own facilities or even a small auditorium. Sometimes, these spaces are proper musical auditoriums, but usually, they are multifunctional spaces in which it is possible to host other activities related to scenic arts besides music.

In the late 70s, the city of Valencia suffered a decrease in the number of venues for theater exhibitions. That can be explained by a decrease in the public interest in those kinds of artistic representations, and by the rise of other media spaces such as cinemas. Because of that, some theaters were transformed into cinemas, others changed activity, and others were closed. Even so, the city of Valencia has more than a dozen theaters, of different importance. Some of those theaters built in the mid-nineteenth and early twentieth centuries are still functioning today. Some notable examples are the Principal, the Olympia, and the Talía. Some new venues have been built in the last decades, such as the Palau de la Música (music hall), the Palau de les Arts (opera house), and some smaller spaces such as La Rambleta (theater), the Catarroja Auditorium.

We have extensively measured and collected data from several theaters. Among them are three of the oldest and most important theaters that are still operative in the City of Valencia. Those theaters are the Principal Theater, the Olympia Theater, and the Talía Theater. All of them are roughly from the same period. The Principal Theater is the oldest and the largest of the three. The Olympia Theater and Talía Theater share most of their physical characteristics, dimensions, and materials. The main difference between them is the volume of the room. The reason why these theaters have been selected is the significance those venues have in terms of cultural heritage for the city of Valencia. It is also relevant to analyze how the acoustic parameters of those theaters differ and interlink depending on the characteristics mentioned in previous paragraphs.

Researchers presented in the past their criteria to evaluate or classify the quality of a venue (Arau-Puchades, 1999; Beranek, 2004; Knudsen, 1931). Since the main parameters we wanted to compare are related to the dimensions, the Beranek methodology can be considered the most adequate in this case. The Beranek methodology describes several parameters that allow displaying the data of each space in a very concise way that enable the comparison between the differences and similarities of the rooms under study.

The combination of differences and similarities usually leads to the obtention of relevant conclusions in terms of the architectural acoustic design.

The Olympia Theatre was designed by the architect Vicente Rodríguez Martín in 1915 (Fig. 1 and 2). It is located in a building block that also includes commercial spaces. Those commercial spaces and the Theatre itself are set on the ground floor and first floor. The apartments are placed on the upper floors. The composition of the building stands out from the rest because of its formal unity. Its style be-

#### Table 1. Materials used in Olympia Theater

Zone		Materials
	General suspended ceiling	Reed with plaster
	Amphitheatre suspended ceiling	Plasterboard on studs with mineral wool
	Ceiling under balconies	Plaster
	Decorative false skylight	Plumbed glass
	Scene pavement	Wooden platform
	General pavement	Tongue and groove wooden floorboards
	1st floor pavement	Parquet on slab
	Circulation spaces pavement (Stalls and GF balconies)	Carpet on wooden floor
	Stairs	Marble
	Walls (hollow sound)	Plasterboard with cavity
	Walls (solid sound)	Plaster on solid ceramic brick
	Fabric wall frames and balconies partitions	Fabric with absorbent
	Moldings (balconies, stage opening, ceiling perimeter)	Decorative plaster
	Access doors	Solid wood
	Curtain	Drapes, heavy velour
	Chairs	Empty chairs heavely upholstered

longs to what was called the International Decorative style (Colomer Sendra, 2002).

The auditorium has a long shape with a slight slope. It has two floors with balconies on both of them. The access to the ground floor balconies is located at each side of the room. The first floor is accessed through a central marble stair. The side corridors give access to the balconies and the regular seats. It is also worth mentioning that the building in which the Olympia Theater is set was one of the first buildings in Valencia to use metallic riveted structure and smelted columns. The walls that surround the theatre are made of solid ceramic brick. The floors, in general, are made of tongue and groove wooden floorboards. In the stalls, a carpet has been placed on the circulation spaces. Also, while the floor stage is arranged on a wooden structure, the first floor is set on a structural slab. The wall cladding is made with plaster, except for the entrance area on the ground floor, where there are several fabric wall frames, and on the back area of the first floor, which maintains the appearance of plaster but with a hollow wall solution. The suspended ceiling is made of reed with plaster, and the back of the room is equipped with an acoustically treated ceiling. The central area has a false skylight and metal structure, backlit. The ledge of the balconies and the perimeter of the ceiling are decorated with plaster moldings. The list of the materials used in the room can be seen in Table 1.

The Talía Theatre was designed by the architect Javier Goerlich Lleó in 1927 (Fig. <u>3</u> and <u>4</u>). It belongs to the catholic charitable institution "Casa de los Obreros de San Vicente Ferrer (Herreras & Rodríguez, 2008) and it was originally connected to the building next to it: the offices of the "casa de los Obreros". It has seats on the ground floor and first floor and three levels of balconies. The flooring is made of tongue and groove wooden floorboard on the stalls and stage, and it is covered by carpets on the first floor. The balconies have hydraulic tile flooring. The walls have plaster

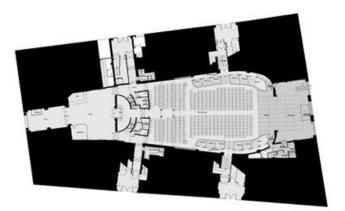


Figure 1. Olympia Theatre. Ground floor plan

Source: (Carlos Montesinos)

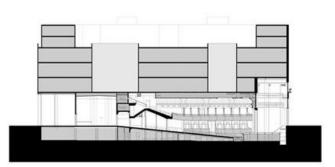


Figure 2. Olympia Theatre. Long section

Source: (Carlos Montesinos)

coatings in general, and near to the room entrance, plasterboard with an air chamber. The ceiling of the theater is made of plaster on fastening strips. The ledge of the bal-

Table 2. Materials used in Talía Theater	Table 2.	Materials	used i	in Talía	Theater
--	----------	-----------	--------	----------	---------

Zone	Materials
General suspended ceiling	Plasterboard on studs with mineral wool
Ceiling under balconies	Plaster
Decorative light	Small area glasses
Scene pavement	Wooden platform
Ground floor pavement	Tongue and groove wooden floorboards
1st and 2nd floor pavement	Hydraulic tile
Amphitheater pavement, circulation spaces GF	Carpet
Stairs	Marble
Walls (hollow sound)	Plasterboard with cavity
Walls (solid sound)	Plaster on solid ceramic brick
Moldings (balconies, stage opening, ceiling perimeter)	Decorative plaster
Balconies partitions	Partition with cavity
Access doors	Solid wood
Curtain	Drapes, heavy velour
Chairs	Empty chairs heavily upholstered

conies and the perimeter of the ceiling are decorated with plaster moldings, in a similar way as in the Olympia Theater. The list of the materials used in the Thalia theater can be seen in <u>Table 2</u>.

Both theaters were restored by the architect Carlos Montesinos. The Talía Theater was restored in 1995 and the Olympia Theater in 2000 (Fig. 5). The main goal of this paper is to study the influence that the characteristics that differ from one theatre to the other may have on the acoustic parameters of the room. To prevent the cross effect, the interaction of several parameters acting simultaneously, we chose a pair of theaters that share most of their characteristics.

#### 2. Methods

The method chosen to develop the study consists in the experimental field measurement of the acoustic parameters. The main point of the acoustic measurement is to study the most relevant points of the venue with what is called impulse response. An impulse response is able to characterize linear time invariant systems. Any receiving point in the room can be understood as a linear time invariant system. This characterization done by emitting a sine-sweep inside the room, a kind of sound signal that covers all the audible frequency range and measuring how that sound is affected by the intrinsic characteristics of the space. After analyzing that sound, we can not only obtain all the acoustic parameters of the room, but also, we are able to compute the way in which any sound would react in that space. In this specific study, the rooms analyzed were measured using first an omnidirectional microphone and then a bidirectional one. This allows us to define how the sound would be perceived by the auditory system and the influence of the side walls on the localization of the sounds (Sakamoto et al., 2008). The impulse response was recorded in various positions on the audience plane (Figure 6). Ad-

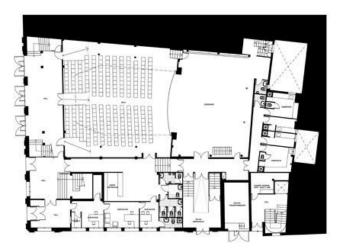


Figure 3. Talía Theater. Long section

Source: (Carlos Montesinos)

ditionally, the field measurements were done in two different room conditions, with the curtain open and with the curtain undrawn. By measuring the room in those two different conditions it is possible to better understand the influence of the proscenium, These experimental measurements were conducted in accordance with the ISO 3382 (*ISO* 3382-1. Acoustics - Measurement of Room Acoustic Parameters - Part 1: Performance Spaces, 2009). The sound source used is a Bruel & Kjaer omnidirectional source. The microphone used to record the acoustic signal is a Shore KSM44A condenser microphone.

An analytic survey was performed on both halls to gather acoustic and geometric data. By visiting the venues, we have collected information about the building materials, specially those that affect the acoustic behavior, and how they have been built. Some onsite measurements were done

#### Table 3. Coordinates of the source and the receivers set in the Olympia Theater

	Х	Y	Z
Source	-1,67	-0,25	2,31
Receiver 1	2,90	-0,13	1,05
Receiver 2	9,83	-0,12	1,73
Receiver 3	17,91	0,00	2,53
Receiver 4	24,33	0,05	3,16
Receiver 5	21,69	6,00	2,90
Receiver 6	9,54	-3,83	2,10
Receiver 7	6,47	-5,12	1,40
Receiver 8	20,31	0,14	6,95
Receiver 9	24,76	0,00	8,65
Receiver 10	25,37	-5,64	9,07
Receiver 11	9,89	-7,46	6,30
Receiver 12	5,83	-7,96	2,84

#### Table 4. Coordinates of the source and the receivers set in the Talía Theater

	Х	Y	Z
Source	1	-0,32	2,51
Receiver 1	-2,63	0,12	1,21
Receiver 2	-9,88	0,72	1,52
Receiver 3	-11,90	3,50	1,60
Receiver 4	-6,51	4,97	1,37
Receiver 5	-2,83	4,92	1,22
Receiver 6	-4,74	-4,48	1,30
Receiver 7	-9,10	-3,71	1,48
Receiver 8	-14,34	0,52	5,13
Receiver 9	-13,46	-1,71	4,83
Receiver 10	-11,59	0,63	4,23
Receiver 11	-9,35	5,04	4,23
Receiver 12	-5,18	5,15	4,23
Receiver 13	-8,90	-3,95	4,23
Receiver 14	-4,29	-4,45	4,23
Receiver 15	-7,00	5,37	7,38
Receiver 16	-2,80	4,79	7,38
Receiver 17	-10,30	-3,62	7,22
Receiver 18	-7,06	-4,25	7,38

to complement the information collected prior to visiting the theaters.

The number of receivers set in each theater was conditioned by the configuration of each of the spaces: number of floors, the differentiation of spaces (stall, balconies, amphitheaters) and the lack of symmetry (due to that in the Talía Theater a larger number of receivers were set). The receiver points were distributed uniformly and non-symmetrical in relation to the room axis. Placing the measurement points in a non-symmetrical way is crucial to avoid the influence of eigenmodes. The source was placed in the center of the apron, which allowed us to maintain its position in the closed curtain measurement procedure.

To define the (x, y, z) coordinates of the source and receivers (<u>Table 3</u> and <u>Table 4</u>), we have set the origin in the center of the apron at the lowest point, where it joins the stalls. The analysis was conducted without audience.

A series of acoustic parameters were obtained after computing the impulsive response, the early decay time EDT, the reverberation time RT30, the objective clarity  $C_{80}$ , the definition  $D_{50}$ , and the speech transmission index STI. These parameters are considered the most relevant when studying the acoustic behavior of theaters and music halls.

The Early Decay Time, EDT, is the time (in seconds) in which the first 10 dB fall of a decay curve multiplied by a factor of 6. The reverberation time of a room, RT30, is the time it takes for sound pressure level to decay by 30 dB multiplied by 2. In unoccupied halls, the EDT is also a way of measuring the reverberation time (Long, 2005). The EDT gives a more accurate representation of the subjective impression of the reverberation time than the RT30. The lower the EDT is compared to the RT30, the more intelligible the spoken voice is in that space (Arau-Puchades, 1999).

The Clarity of a room ( $C_{80}$ ) describes the relationship between early sound reflections and late sound reflections. In general, it is inversely proportional to the reverberation time (Beranek, 2004). A room would have a clear and precise sound when the clarity values are high. The Definition ( $D_{50}$ ) is the ratio of the early received sound energy to the total received energy. It is directly proportional to the Clarity. Both parameters are related to intelligibility.

The reverberation time in mid-frequencies (RT  $_{\rm mid}$ ) is the average value of the RT30 at 500Hz and 1000Hz. The recommended RT $_{\rm mid}$  for venues in which intelligibility is an important factor is between 1,2s to 1,5s, assuming the presence of an audience. Those values would differ with an empty room. (Carrión Isbert, 1998).

The Speech Transmission Index (STI) is an indicator of the intelligibility of a room. An STI between 0,50 and 0,64 would be considered adequate (Carrión Isbert, 1998).

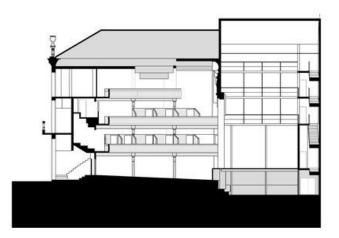
Besides the already mentioned parameters, some other characteristics of the theaters were accounted for to complete the analysis. Those characteristics are the number of seats N, the volume of the room  $V_R$ , the volume of the flytower  $V_F$ , the acoustical audience area  $S_A$ , the proscenium curtain area  $S_P$ , the acoustical absorbent area  $S_T$  (which is the sum of the prior two and refers to the amount of absorbent surface of the enclosure), the surface of the stage SS, the average height of the theater H, the average width of the space W, the average length of the room L, and the distance from the front of the stage to the most distant listener D.

The ratio between some relevant parameters was assessed to compare the influence of the architectural characteristics in both theaters. In the case of the volume of the room, it is interesting to take into account its ratio with the acoustical absorbent area ( $V_R/S_T$ ), the volume of the flytower ( $V_R/V_F$ ), and the number of seats ( $V_R/N$ ). In addition, the ratios between average height, width, and length have been calculated, H/W, L/W.

As mentioned in previous sections, the materials, the absorption coefficient of the enclosure surfaces, and almost every physical characteristic except volume are very similar in both cases. Therefore, the differences in acoustic behavior between the rooms seem to be due to the volume of each venue.

#### 3. Results

The results obtained after processing the data acquired during the field measurements can be seen in <u>Table 5</u>. As



#### Figure 4. Talía Theater. Long section

Source: (Carlos Montesinos)



Figure 5. Olympia Theater (left) and Talía Theater (right)

Source: Author

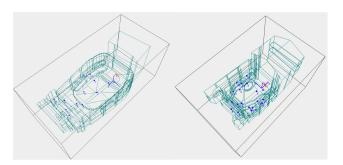


Figure 6. Situation of the microphones in the Olympia Theater (left) and the Talía Theater (right)

it was mentioned in previous sections, the measurements were conducted both with the curtain opened and undrawn.

The correlation between EDT and RT30 (Table 5) is an indicator of the intelligibility of speech. The percentual difference between the EDT and the RT30 at mid frequencies in the Olympia Theater is about 11%. In the case of the Talía Theater, it is above 14%. These values do not differ very much between them, which indicates a good level of intelligibility.

As can be observed in <u>Table 5</u>, the Olympia Theatre has higher values of  $C_{80}$  and  $D_{50}$ , which indicates a greater level of intelligibility and clarity than Talía Theater.

Given that the theaters were measured without the pres-

Acoustic parameters*	Theater	Stage Opening	125 Hz	250 Hz	500 Hz	1 kHz	2 kHz	4 kHz
EDT(s)	Olympia	Undrawn	0,895	0,814	0,937	0,936	0,937	0,844
		Opened	0,914	0,768	0,908	0,933	0,882	0,789
	Talía	Undrawn	1,453	1,409	1,279	1,173	1,079	0,911
		Opened	1,359	1,26	1,225	1,141	1,028	0,859
RT30(s)	Olympia	Undrawn	1,031	0,977	1,056	1,069	1,017	0,928
		Opened	1,014	0,957	1,017	1,057	1,006	0,911
	Talía	Undrawn	1,596	1,528	1,458	1,375	1,273	1,064
		Opened	1,579	1,49	1,437	1,345	1,258	1,055
C <sub>80</sub> (dB)	Olympia	Undrawn	2,13	4,93	4,35	4,24	4,71	5,35
		Opened	2,93	5,32	4,48	4,69	5,25	6,04
	Talía	Undrawn	1,22	2,01	2,83	2,76	3,71	5,11
		Opened	1,64	2,88	3,14	3,41	4,32	5,77
D <sub>50</sub>	Olympia	Undrawn	0,39	0,55	0,56	0,56	0,59	0,61
		Opened	0,41	0,54	0,56	0,58	0,63	0,66
	Talía	Undrawn	0,39	0,46	0,50	0,5	0,55	0,62
		Opened	0,40	0,51	0,51	0,54	0,58	0,65

Table 5. Measured objective attributes: EDT, RT30, C <sub>80</sub> and D <sub>50</sub> of Olympia Theater and Talía Theater with	
opened and undrawn curtain	

\*Early Decay Time, Reverberation Time, Clarity, Definition

Table 6. Mid-frequency reverberation time, RT <sub>mid</sub> ; Mid-frequency Early Decay Time, EDT <sub>mid</sub> , and EDT <sub>mid</sub> – Rt <sub>mid</sub>
ratio, of Olympia Theater and Talía Theater with opened and undrawn curtain

Acoustic parameters*	Theater	Stage Opening	
	Olympia	Undrawn	0,94
/ \		Opened	0,92
EDT <sub>mid</sub> (s)	Talía	Undrawn	1,23
		Opened	1,18
	Olympia	Undrawn	1,06
		Opened	1,04
RT30 <sub>mid</sub> (s)	Talía	Undrawn	1,42
		Opened	1,39
	Olympia	Undrawn	11,86
		Opened	11,23
EDT <sub>mid</sub> - RT30 <sub>mid</sub> (%)	Talía	Undrawn	13,45
		Opened	14,95

ence of an audience, the  $EDT_{mid}$  and  $RT_{mid}$  results observed in <u>Table 6</u> would be higher with the seats occupied. The volume of the fly-tower seems not to influence the results of the reverberation time nor the early decay time in either theater. Between them, the Olympia Theater appears to have a very low mid-frequency reverberation time, which produces a subjective effect called "dead room". It would be desirable to increase the reverberation time of the venue to avoid it. On the contrary, the Talía Theater has an adequate reverberation time. Despite it being near the upper limit, it

is still at a point in which intelligibility is not affected.

A proper diffusion level is guaranteed when values of  $EDT_{mid}$  are similar to those of  $RT_{mid}$ . The ornamentation and irregularities of the surfaces contribute to an increase in the sound diffusion of a particular room. The ornamentation also adds a homogenizing effect to the reverberant sound (Beranek, 2004). In this case, the  $EDT_{mid}$  is similar to its correspondent  $RT_{mid}$ . For that reason, both theaters have a good diffusion level.

The STI of both theaters can be considered "Acceptable"

Table	e 7.	Speech	transmi	ission	index
-------	------	--------	---------	--------	-------

Acoustic parameters*	Theater	Stage Opening	
STI male		Undrawn	0,62
	Olympia	Opened	0,63
	<b>-</b> 1/	Undrawn	0,59
	Talía	Opened	0,6
STI female		Undrawn	0,62
	Olympia	Opened	0,64
		Undrawn	0,6
	Talía	Opened	0,61

(<u>Table 7</u>). Although the Olympia Theater is a bit more intelligible than the Talía Theater. This is consistent with the data of clarity and definition.

The physical parameters measured in each theatre are shown in <u>Table 8</u>.

The calculated ratios can be seen in Table 9.

In order to evaluate the magnitude of the similarity between the parametric data of both theaters, a Brainerd-Robinson (Brainerd, 1951; Jiménez-Puerto, 2018) analysis has been carried out. This analysis yields a percentage of similarity between the data packages involved. In this case, the percentage has been 85%, which validates our initial hypothesis regarding the choice of two very similar spaces.

The ratio between the volume of the room,  $V_R$ , and the total absorbent area,  $S_T$ , should satisfy the expression:  $RT_{mid}=0,14(V_R/S_T)$  to ensure a good acoustic behavior in the room (Carrión Isbert, 1998). Table 9 indicates that since both theaters share the  $V_R/S_T$  proportion, this ratio would be 1,21; which compared to the values of  $RT_{mid}$  in Table 6 shows that both Olympia and Talía theaters are more or less equally distant from the target (between a 14 % and 17% of variation) and within an acceptable distance.

#### 4. Conclusions

The design of venues, and other spaces with live acoustic performances, requires keeping in mind acoustic, structural, and design aspects. These aspects that sometimes seem to be isolated from each other, are closely interrelated. With this work, we wanted to investigate how some of these relations could affect the performance of a specific room.

In the case study, it was interesting to observe and study why despite the theaters sharing all its physical characteristics, except one, and many of its absorbent characteristics, the acoustic measurement gave slightly different results. The main goal, therefore, was to dive into the possible causes of those differences.

The Olympia Theatre doubles in size the volume of the main room of the Talía Theater and almost triples it in capacity. That explains why the V<sub>R</sub>/V<sub>F</sub> ratio is directly proportional, while the ratio between V<sub>R</sub>/N is inversely proportional. The acoustical absorbent area, S<sub>T</sub>, is double in the Olympia Theater, but the volume of the room vs the acoustical absorbent area,  $V_R/S_T$  is equal. That means that both spaces have the same percentage of absorbent surfaces proportional to each volume. If only the amount of absorbent areas were enough to determine the acoustical behavior of a room, the different acoustic parameters we have studied would be very similar for both rooms. However, the proportions of both theaters do differ quite a bit. In the Olympia Theater, the length of the room predominates over the rest of the dimensions, width, and height, even the width is significantly larger than the height. The Talía Theater is practically cubic (height, width, and height are similar).

Theater	N	V <sub>R</sub> (m <sup>3</sup> )	V <sub>F</sub> (m <sup>3</sup> )	S <sub>A</sub> (m²)	S <sub>P</sub> (m²)	S <sub>T</sub> (m²)	S <sub>S</sub> (m²)	H (m)	W (m)	L (m)	D (m)
Olympia	1.055,00	4.965,54	1.367,98	522,13	52,15	574,28	103,40	9,50	16,66	29,26	34,35
Talía	378,00	2.238,68	1.314,56	209,14	49,12	258,26	102,70	11,82	13,75	14,65	16,67

# Table 8. Physical parameters of the Theaters

Theater	V <sub>R</sub> /S <sub>T</sub> (m)	V <sub>R</sub> /V <sub>F</sub>	V <sub>R</sub> /N	H/W	L/W	0'14 x V <sub>R</sub> /S <sub>T</sub> (m)
Olympia	8,65	3,63	4,71	0,57	1,76	1,21
Talía	8,67	1,70	5,92	0,86	1,07	1,21

#### **Table 9. Physical parameters ratios**

As we have seen prior, the acoustic parameters EDT, RT30,  $C_{80}$ , take higher values in the Talía Theater. Meanwhile, the  $D_{50}$  is very similar in both of them. Also, the study of the acoustic data reveals that acoustic parameters are being affected very slightly by the opened-undrawn curtain measurement set, which means that the contribution to sound absorption of the fly-tower is balanced. In addition, the similarity in the ratio  $V_R/S_T$ , related to the field measurements could be an indicator of the independence of the size of the fly-tower in the final acoustic behavior of the room, which was an unexpected result and will need further analysis. For example, adding more diverse cases to the study in order to reach a relevant conclusion.

The acoustic behavior is not determined unambiguously by the volume of the room and the total absorbent area but can be affected by the interrelation of the different dimensions that configure the space. Both buildings share the same materials, but further analysis of the way the materials of the surfaces are placed would be necessary. It would also be recommendable to make a virtual acoustic model and adjust them, to evaluate the contribution of this aspect in the behavior of the room.

The results of this study emphasize the importance of proportions and building details and diminish the relevance of the amount of absorbent square meters in the design of spaces where acoustic comfort is essential.

To complete the survey, an on-site acoustic measurement with an audience would be desirable, to test the theatre in the standard use conditions.

Submitted: July 25, 2021 BST, Accepted: July 28, 2021 BST

# REFERENCES

Arau-Puchades, H. (1999). *ABC de la acústica arquitectónica*. Biblioteca de arquitectura y construcción.

Barron, M., & Foulkes, T. J. (1994). Auditorium Acoustics and Architectural Design. *The Journal of the Acoustical Society of America*, *96*(1). <u>https://doi.org/1</u> 0.1121/1.410457

Beranek, L. L. (1992). Music, acoustics, and architecture. Bulletin of the American Academy of Arts and Sciences, 45(8), 25–46.

Beranek, L. L. (2004). Concert halls and opera houses: music, acoustics and architecture (2nd ed.). Springer.

Brainerd, G. W. (1951). The {Place} of {Chronological} {Ordering} in {Archaeological} {Analysis}. *American Antiquity*, *16*(04), 301–313. <u>https://doi.org/10.2307/27</u> 6979

Carrión Isbert, A. (1998). *Diseño acústico de espacios arquitectónicos*. Edicions UPC.

Colomer Sendra, V. (2002). *Registro de arquitectura del siglo XX Comunidad Valenciana*. Colegio Oficial de Arquitectos de la Comunidad Valenciana.

Herreras, E., & Rodríguez, D. (2008). *La casa de los obreros y el Teatre Talia: cien años de teatro valenciano*. Teatres de la Generalitat Valenciana.

ISO 3382-1. Acoustics - Measurement of room acoustic parameters - Part 1: Performance spaces. (2009). International Organization for Standarization.

Jiménez-Puerto, J. (2018). *Redes, complejidad y arqueología: otra forma de ver el pasado*. Zenodo. <u>http s://doi.org/10.5281/zenodo.1251657</u>

Knudsen, V. O. (1931). Acoustics of music rooms. *The Journal of the Acoustical Society of America*, *2*(4), 434–467.

Long, M. (2005). Architectural acoustics. Elsevier.

Ruiz Monrabal, V. (1993). *Historia de las sociedades musicales de la Comunidad Valenciana: Vol. I y II.* Federación de Sociedades Musicales de la Comunidad Valenciana.

Sakamoto, S., Nagatomo, H., Ushiyama, A., & Tachibana, H. (2008). Calculation of impulse responses and acoustic parameters in a hall by the finite-difference time-domain method. *Acoustical Science and Technology*, *29*(4), 256–265. <u>https://doi.or</u> g/10.1250/ast.29.256