



# USE OF DEHYDRATED SAINFOIN IN RABBIT FEEDING. EFFECTS OF A MODERATE DIETARY INCORPORATION ON PERFORMANCE AND HEALTH OF DOES AND GROWING RABBITS UNDER AN OPTIMAL FARMING ENVIRONMENT

Cécile Gayrard\*§, Antoine Bretaudeau†, Pascale Gombault‡, Hervé Hoste§, Thierry Noël Gidenne®\*

\*GenPhvSE, Université de Toulouse, INRAE, ENVT, F-31326, CASTANET TOLOSAN, France, †Arrivé-Bellanné, Nuell-les-Aubiers, France, \*Multifolia, Viapres-le-petit, France, §Interaction Hôte-Agents Pathogènes, INRAE/ENVT, 31300 Toulouse, France.

Abstract: The effects of a moderate incorporation of dehydrated sainfoin Perly cultivar (DS) in rabbit feeds on the performance and health of reproductive and growing rabbits were analysed over two consecutive reproductive cycles in a professional breeding environment. Two groups of 192 does and associated litters were fed isonutritive feeds containing either 0 or 13% dehydrated sainfoin (respectively C (control) vs. S ("sainfoin") groups) in replacement mainly of dehydrated alfalfa. Growing rabbit feeds C and S included 0 and 15.6% safoin, respectively. Doe live weight, number of live rabbits at birth and stillborn rate were not affected by dietary DS incorporation. In cycle 1, fertility rate was 10% higher for the S-group, but was similar among the groups in the 2<sup>nd</sup> cycle (significant interaction). Incorporation of DS had no impact on kit growth before weaning, but improved the post-weaning growth rate by 6% (P<0.001) and the feed conversion ratio by 7%. Dietary DS incorporation had no effect on doe mortality, which was very low (<2%, P=0.07). Doe culling was half lower with sainfoin incorporation in cycle 1 (25% in group C vs. 12% in group S; P<0.05). In cycle 2, doe culling rate was low (3.2%) and similar among diets (significant interaction between diet and cycle effects). Pre-weaning mortality of kits was low and slightly higher for S-group (1.1 vs. 1.5%). Post-weaning mortality was also low and was reduced with sainfoin dietary incorporation (3.0 vs. 1.8%; P<0.001). A moderate incorporation of dehydrated sainfoin can be recommended for growing rabbits and for reproducing does feeds.

Key Words: dehydrated sainfoin, performance, growing rabbits, reproductive does, mortality.

## INTRODUCTION

Sainfoin (Onobrychis viciifolia) is a legume containing phenols including condensed tannins. Tannins have beneficial effects depending on their concentration, animal species and feed composition (Nawab et al., 2020), such as antimicrobial properties (Mueller-Harvey et al., 2019), antiparasitic properties (Hoste et al., 2015) or anti-bloating properties in ruminants. They also reduce greenhouse gas and improve utilisation of nitrogen in ruminants. Two studies on the role of sainfoin in growing rabbits to control parasitic infestations have produced encouraging results (Legendre et al., 2017, 2018). Moreover, sainfoin contains high level of lignin, which helps reduce the incidence of digestive disorders around weaning (Gidenne et al., 2010). Thus, using sainfoin could help to improve health in growing rabbits around weaning. However, tannins are also described as anti-nutritional factors, as they tend

Correspondence: T. Gidenne, thierry gidenne@inrae.fr. Received May 2022 - Accepted December 2022 https://doi.org/10.4995/wrs.2023.17734

Cite as: Gayrard C., Bretaudeau A., Gombault P., Hoste H., Gidenne T. 2023. Use of dehydrated sainfoin in rabbit feeding, Effects of a moderate dietary incorporation on performance and health of does and growing rabbits under an optimal farming environment. World Rabbit Sci., 31: 1-9. https://doi.org/10.4995/wrs.2023.17734



to decrease protein digestion. Nevertheless, digestion of dehydrated sainfoin was studied by Gayrard et al. (2021) who observed relatively high levels of digestible protein and energy. The effects of the incorporation of sainfoin at 13 and 26% in the feed on rabbit performance and health status were studied in a previous trial in an experimental farm (Gayrard et al., 2022). Here, we aimed to analyse the effect of a moderate incorporation (13%) of sainfoin in iso-nutritive diets on performance and health of reproducing and growing rabbits for two consecutive reproductive cycles and in a professional breeding farm with a larger number of reproducing and growing rabbits than in Gayrard et al. (2022).

#### MATERIALS AND METHODS

The experiments were carried out in a French professional farm (Vendee department). The study was conducted in accordance with the French legislation on animal experimentation and ethics (decree N°2013-118), and researchers were authorised by the French Ministry of Agriculture to conduct experiments on living animals in this farm. Informed consent was given by the farmer to study his animals.

## Dehydrated sainfoin and experimental feeds

The Multifolia company (Viapres-le-Petit, France) provided pellets of dehydrated sainfoin (DS) from a first cut of a Perly cultivar harvested in May 2019. Sainfoin pellets were used to formulate two reproductive "R" feeds; R0 containing 0% of DS and R13 containing 13% of DS. Similarly, fattening "F" feeds were formulated by the incorporation of DS at 0 and 15.6%, respectively, in F0 and F16 feeds (Table 1). R and F feeds were formulated to meet the requirements of reproductive does and growing rabbits, respectively. They were isonutritive for their main nutrients (protein, energy, fibre) and differed essentially in their DS incorporation rate. The four feeds were manufactured in one batch by Arrivé-Bellanné Company (Nueil-les-Aubiers, France). Diets did not contain drugs or coccidiostatic supplementation.

## Animals and experimental design

The trial was carried out on two consecutive reproductive cycles, on 384 multiparous does (Hycole® line, Hycole, Marcoing, France) inseminated with Hyplus® semen (Groupe Grimaud, Sèvremoine, France). The parity order of does varied between parity 4 and 11 (Table 2).

Ten days (D-10) before parturition (D0, Figure 1), does were allotted to two equal groups according to the diet: C-group (control, n=192) and DS-group (n=192) and fed freely reproductive feeds, R0 for does from the C-group and R13 for does allotted to the S-group. At D4, litters were equalised to 10 kits and had access to the "R" feed until they were 25 d-old. All animals (does and their litters) were housed in conventional cages (68×62×48 cm, length× width×height). At 25 d of age (D25), litters and doe switched to a fattening "F" feed containing either 0 or 16% DS

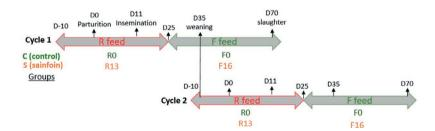


Figure 1: Experimental design. D=days of age of kits. Reproductive R feed were given to does and litter from D-10 to D25. From D25 to D32, doe and litter were fed fattening F feeds. From D35 to D70, only growing rabbits remained on F feed. At D35, does were moved to another unit to begin cycle 2 and were fed again with R feed. Doe measurements: live weight and feed intake measured at D-7, D4, D15, D21 and D35. Litter measurement: live weight measured at D4. D15. D21 and D35. Growing rabbits' measurements: live weight measured at D33. D48 and D70. Beginning of 1st cycle: 08/22/2019. Beginning of 2nd cycle: 10/04/2019.

Table 1: Ingredient and chemical composition of diets and of DS pellets

			-		Dehydrated sainfoin		
	Diets of repre	oducing does	Diets of gro	wing rabbits	first cut		
Ingredients, g/kg	R0	R13	F0	F16	1st cut 2019		
Dehydrated sainfoin, 1st cut	0	130	0	156			
Wheat bran	217	249	110	223			
Soft wheat	110	114	24	50			
Beet pulp	106	94	242	196			
Rapeseed meal	80	76	70	74			
Sunflower meal	190	170	162	114			
Dehydrated alfalfa meal	60	0	100	0			
Peas	56	44	30	0			
Maize	30	30	30	0			
Corn sprouts meal	30	20	20	0			
Sugar cane molasses	22	10	15	10			
Grape pulp	0	0	46	20			
Lapilest® <sup>a</sup>	58	24	114	136			
Mineral and amino acids <sup>b</sup>	41	39	37	21			
Chemical composition, g/kg	as fed						
Dry matter	887	890	886	891	894		
Crude ash	152	148	148	151	149		
Crude protein	172	180	142	154	158		
aNDFom	400	370	466	460	421		
ADFom	158	167	227	223	294		
Lignin	45	57	85	87	124		
Starch <sup>c</sup>	169	170	84	82	-		
Digestible energy, kcald	2618	2620	2332	2335	1912		
Total phenols <sup>e</sup>	10.2	9.8	9.0	11.8	29.4		
Total tannins <sup>e</sup>	<5	<5	<5	<5	17.4		

<sup>&</sup>lt;sup>a</sup>Lapilest® is a commercial product containing a mix of fibrous materials such as grape pulp, beet pulp, sunflower hulls, grape seeds, dehydrated apple pomace, grape seed meal.

(feeds F0, F16: Table 1) and were freely fed till weaning (D35). At weaning, the litters remained in their cage and two growing rabbits were removed from each cage to equalise cages to 8 rabbits per fattening cage. Removed animals were under or over the mean live weight. Growing rabbits were fed the same F feeds (according to their group) until 70 d of age, but under a restriction programme (using an automatic feeding machine): 80 g per rabbit at weaning that was daily increased by 2 q. At weaning, the does were moved to another breeding room (within the same building arranged for "all in-all out®", system, Sanders, France), and fed again with R0 and R13 feeds to start their 2nd reproductive cycle (cycle 2, Figure 1).

### Mortality and performance measurements

Mortality rates of does and growing rabbits and reproductive performance of does (fertility, live rabbits at birth and stillborn rates) were measured for each cycle and on all animals. The live weights of does and growing rabbits were measured on 36 cages per group (Table 3) for doe at D-7, D4, D15, D21 and D35) and for their litter at the same dates. Live weight of growing rabbits was measured for 36 cages (8 rabbits/cage) at 35, 48 and 70 d of age. After weaning, rabbits were restricted, and no refusals were detected. Thus, feed conversion ratio was calculated

<sup>&</sup>lt;sup>b</sup>Mineral and amino acids provided per diet: lysine (0.71%), methionine (0.23%), threonine (0.64%), tryptophan (0.22%), isoleucine (0.74%), valine (0.85%), arginine (0.68%), phosphorus (0.28%), calcium (2.6%), sodium (0.03%) and potassium (2.42%). <sup>c</sup>Analysed by Arrivé-Bellanné, France.

Digestible energy of the feeds were calculated from DE concentration of each ingredient. Analysed by Inovalys Nantes, Folin-Ciocalteu method.

**Table 2**: The parity order of females in the control (C) and sainfoin (DS) groups during cycle 1 and cycle 2.

The parity number distribution in each diet group Parity aroup C aroup S  $\overline{4}$ 27 28 5 31 30 6 32 32 7 30 31 8 17 18 9 24 23 10 21 22 11 9 9

as feed intake/daily weight gain. Mortality was checked daily. The number of does used (384 reproductive does) was similar for each cycle, as dead does were replaced. If reproductive does belonging to the 36 cages selected for live weight measures died, they were replaced by a doe from the same dietary group and with the same reproductive parity. Feeds were distributed daily by an automated device for all animals, resulting in a single measure of the quantity of R and F diets distributed.

## Chemical analyses of diets

Chemical analyses on DS and feeds were performed at INRAE. Dry matter (DM) content was determined at 103°C for 24 h and ash at 550°C for 5 h. Crude protein (CP) was analysed according to Dumas's combustion method (Buckee, 1994). Detergent "Van Soest" sequential

procedure was used to analyse fibre fractions (aNDFom, ADFom and Lignin) (Van Soest *et al.*, 1991) in diets and DS. Total phenols and tannins were analysed in diets and sainfoin pellets (DSp) using Folin-Ciocalteu method (Council of Europe, 2007; Makkar, 2000) (Inovalys, Nantes, France). For the sainfoin, total tannins correspond almost totally to condensed tannins (Wang *et al.*, 2014; Mueller-Harvey *et al.*, 2019).

### Statistical analyses

All data were analysed using R Core Team (2020). Shapiro-Wilk test was used to check normality. A two-factor (diet×cycle and interaction) model was used to estimate the effect of the diet group (C-group, DS-group) and that of the cycle (cycle 1 or 2) for performance traits (growth) and reproductive traits (doe live weight, number of live kits). Tukey's multiple mean comparison test was used to compare the means between the different groups and cycles. A Chi-Square test was used on mortality rates and fertility rates. A generalised linear model with the two above mentioned factors was used to analyse stillborn rates.

Table 3: Number of replicates per treatment.

	Gro	ups	
	group C	group S	
Mortality			
Doe	192	192	
Kits (10 kits per doe)	1920	1920	
Growing rabbits (8 per litter from weaning)	1536	1536	
Reproductive performance			
Fertility	192	192	
Live rabbits at birth	192	192	
Stillborn rate	192	192	
Live weight			
Doe	36	36	
Kits <sup>a</sup>	36	36	
Growing rabbit <sup>a</sup>	36	36	
Growth performance			
Kits (pre-weaning) <sup>a</sup>	36	36	
Growing rabbits (post-weaning) <sup>a</sup>	36	36	

<sup>\*36</sup> cages, containing either 10 kits per cage, or 8 growing rabbits per cage, were weighed to calculate a mean live weight and mean growth rate. Does were individually weighed.

#### RESULTS

## Diets and sainfoin chemical composition

Dehydrated sainfoin from a 1st cut of a Perly cultivar (Table 1) contained 158 g/kg CP and 294 g/kg acid detergent fibre (ADFom). R and F diets were formulated to fit the requirements of reproductive doe and growing rabbits, respectively. Within F or R feeds, the composition was isonutritive, with similar levels of CP, fibre and digestible energy, Indeed, R diets only differed by 3 and 1.2 percentage units in NDF and ADL, while F diets differed by 1.2 percentage units in CP. For R diets, incorporation of dehydrated sainfoin was achieved mainly at the expense of alfalfa, and Lapilest®; while for F diets, DS replaced mainly alfalfa, beet pulp and sunflower meal (Table 1). Following rabbit nutrition recommendations (Gidenne et al., 2015), F diets had a higher content in ADFom (+17%) and in lignin (+41%), and a lower content of CP (-16%) and digestible energy (-11%) compared to R diets. With increasing sainfoin incorporation rates, phenol levels ranged from 9 to 12 g/kg in feeds.

### Reproductive performance

Independently of group-diet, doe feed intake (and of litters before 25 d of age, considered small) was globally estimated to 317 and 402 g/d, respectively, in cycle 1 and cycle 2 (unique measure for all does of each group). The higher feed intake during cycle 2 could be explained by the colder weather. Indeed, doe feed intake was measured from August to October and from October to November, respectively, for cycle 1 and cycle 2. Doe mean live weight at D35 increased by 4%, from cycle 1 to cycle 2 (Table 4; P<0.001), suggesting a good body state. Throughout the study, mean live weight of does was not affected by the dietary DS incorporation rate. A significant interaction between the cycles and the diet was detected for the fertility rate. Does of the S-group had a similar fertility rate from cycle 1 to cycle 2 (95% and 93% respectively, Figure 2). The fertility rate of the control group (86%) was lower than in the S-group (95%) at cycle 1 only (P=0.002). Stillborn rate and the number of live kits at birth were similar between groups (6.5% and 10 live kits per doe). A significant interaction between cycle and diet (Figure 3) was observed for litter growth. In cycle 1, both groups had a similar growth rate (28.7 g/d; P=0.28), whereas in cycle 2, the C-group had a 5% lower growth rate compared to the S-group (26.8 vs. 28.2 g/d; P=0.024).

#### Performance of growing rabbits after weaning.

No interaction between cycle and diet was found for growing rabbit performance (Table 5). Daily weight gain and feed conversion ratio were higher in the 2nd cycle (respectively +9 and -5%; P<0.001). A 6% higher growth rate (P<0.001) was found for the S-group compared to the C-group (Table 5), and accordingly the feed conversion ratio was improved by 7% for the S-group.

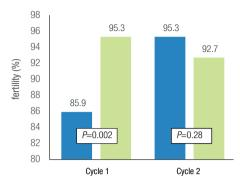
**Table 4:** Reproductive performance of does according to cycle and dietary sainfoin incorporation.

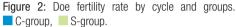
		Cycles		Groups			<i>P</i> -value		
Doe live weight (g) <sup>a</sup>	1	2	RSD	С	S	RSD	Cycle	groups	Cycle×groups
D-7	4818	4881	26.8	4821	4878	26.8	0.24	0.29	0.71
D4	4710	4849	28.8	4753	4806	29.3	0.016	0.37	0.61
D35	4838	5060	28.7	4891	5005	29.8	< 0.001	0.055	0.96
Fertility rate, (%)b	90.6	94.0	0.96	90.6	94.0	0.96	0.08	0.08	< 0.01
Live rabbits at birth b	9.8	10.3	0.13	10.0	10.1	0.13	0.054	0.83	0.58
Stillborn rate, (%)b	8.21	4.72	0.58	6.10	6.82	0.59	< 0.01	0.54	0.24
Litter daily weight gain,	28.6	27.5	0.2	27.8	28.3	0.2	< 0.01	0.26	0.01
(g/d) (D4-D35)									

<sup>&</sup>lt;sup>a</sup>N=36 does/diet. D-7: 7 d before parturition; D4: 4 d after parturition; D35: 35 d after parturition.

RSD: Residual standard deviation. Means within a row with different superscript letters differ (P<0.05).

bcalculated on all does (192 does per diet).





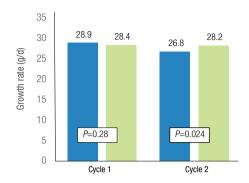


Figure 3: Litter growth rate before weaning (D2 to D33). according to groups in cycles 1 and 2. C-group, S-group.

## Mortality of does and growing rabbits

Doe mortality was globally low (2.0%) and was not affected by cycle or diet (Table 6). Mortality occurred near parturition and between artificial insemination (D11) and D21. A significant interaction between cycle and diet was detected (P<0.01; Table 6) for the culling rate, as it was very low in the second cycle. In cycle 1, the culling rate was half lower in the S-group (12 vs. 25%; P<0.01; Figure 4), whereas in cycle 2, the culling rate of both groups did not differ (meanly 3.1%; P=0.77). The apparent causes of culling rate were abscesses, torticollis, mastitis and lower prolificity (old age, abortion).

Mortality of kits and growing rabbits was associated with diarrhoea and digestive disorders (paresis, enteropathy, non-specific enteritis). Before weaning (D4-D35), kit mortality was very low (<1.7%; Table 7) and higher in cycle 1 (1.7 vs. 0.9%; P<0.001). Kits fed the control diet had a slightly lower mortality rate than kits of the S-group (1.1 vs. 1.5%; P<0.001). For growing rabbits, a significant interaction between cycle and diet effect was detected (Figure 5; P<0.01). During cycle 1, the mortality rate of S-group was half lower (2.8 vs. 5.0%; P=0.004), whereas in cycle 2, mortality rate was very low and similar between groups (meanly 0.9%; P=0.85).

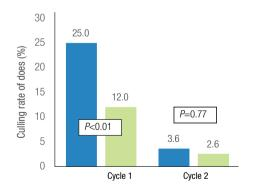


Figure 4: Culling rate of does in cycle 1 and in cycle 2, by groups. C-group. S-group.

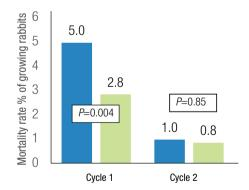


Figure 5: Mortality rate of growing rabbits from weaning (D32) to slaughter (D70), according to groups and cycles. C-group: group fed a FO control diet without incorporation of DS pellets: S-group; group fed a F16 diet containing 13% DS pellets. C-group, S-group.

Table 5: Performance of growing rabbits after weaning, according to cycle and dietary sainfoin incorporation.

		Cycl	е		Group	os		P leve	ls
D36-D70	1	2	RSD	С	S	RSD	Cycle	groups	Cycle×groups
Live weight at D36	1033	975	76.5	999	1010	81.6	< 0.001	0.42	0.0496
Live weight at D70	2406	2314	133.5	2312	2409	132.4	< 0.001	< 0.001	0.91
Daily weigh gain, g/d	38.1	41.9	0.3	38.7	41.2	0.3	< 0.001	< 0.001	0.27
Feed conversion ratio	2.58	2.43		2.59	2.42		-	-	-

Weight gain was calculated on a sample of 36 cages (8 rabbits per cage). After weaning, rabbits were restricted, and no refusals were detected. Thus, feed conversion ratio was calculated as feed intake/daily weight gain. RSD: Residual standard deviation.

#### DISCUSSION

Compared to sainfoin (Perly cultivar) from a first cut harvested in 2018 (Gayrard et al., 2021), the sainfoin first cut harvested in 2019 used in our trial had a much higher content in ADFom (208 vs. 294 g/kg as fed) and especially in lignin (64 vs. 124 g/kg), and a lower content in CP (200 vs. 158 g/kg). However, compared to a "standard" sainfoin hay (Feedipedia), our sainfoin 1st cut had +14% of CP. Phenol and tannin levels of our sainfoin were higher than for a first cut from 2018 (Gayrard et al., 2021). The level of condensed tannins in sainfoin hav was higher than that of our 1st cut 2019 (30 g/kg in sainfoin hay, Feedipedia). Logically, with the incorporation of sainfoin in feeds, phenol levels should be higher than in control feed. Indeed, F16 had 24% more phenols than F0 feed. However, RO and R13 feeds have similar phenol contents. This could be due to the higher level of Lapilest® incorporated in R0 than in R13 feed, as Lapilest® contains grape pulp and seeds, which are rich in phenols and tannins.

Condensed tannins can reduce the palatability of feeds (Frutos et al., 2004) due to tannins having an astringent taste. However, despite a high tannin level, sainfoin seemed an appetising feed for rabbits, given the good intake level recorded for does or growing rabbits. Similarly, the palatability of a crude pellet of sainfoin was high, since during the first week after weaning the intake reached 79 g/d and was 10% higher than for a pelleted commercial feed (Tudela et al., 2017).

A moderate incorporation of sainfoin in the feed of reproductive does had no impact on reproductive performance of does, as observed by Gayrard et al. (2022). The fertility rate (meanly 92%) was over the mean value registered in French rabbit farms (83%, Coutelet, 2015) and 15% over the fertility rate found by Gayrard et al. (2022). In the sainfoin group, the fertility rate seemed more stable over time when comparing our two cycles. A moderate incorporation of sainfoin had no effect on the number of live rabbits at birth (10 on average) and ranged within the referenced data for French rabbit farms (Theau-Clément et al., 2016). Min et al. (2001) observed a higher lambing percentage (number of lambs born per ewe lambing, +20%) in ewes fed Lotus corniculatus (rich in tannins). Here, the incorporation level of sainfoin was moderate and may have been too low to show an increase in the number live rabbits at birth, Indeed, tannins increase ovulation rates (Attia et al., 2016), resulting in more kits born. Similarly, the stillborn rate (6.5%) was not affected by the incorporation of sainfoin in the diet and was half lower than in Gayrard et al. (2022), and similar to the results of Elmaghraby and Elkholya (2010), who observed a stillborn rate of 7%.

**Table 6:** Mortality and culling of does according to cycle and dietary sainfoin incorporation.

	Сус	cles	Gro	ups		P levels	
	1	2	С	S	Cycle	Groups	Cycle×Groups
Mortality	8/384	7/384	4/384	11/384	0.79	0.07	0.79
	(2.1%)	(1.8%)	(1.0%)	(2.9%)			
Cullinga	71/384	12/384	55/384	28/384	< 0.01	< 0.001	< 0.01
	(18.5%)	(3.1%)	(14.3%)	(7.3%)			

<sup>&</sup>lt;sup>a</sup>Causes of culling were: torticollis, abscess, bad mother, no milk, high parity, infertility.

**Table 7:** Mortality of kits and growing rabbits according to cycle and dietary sainfoin incorporation.

	Cycles		Gro	ups	P levels			
	1	2	С	S	Cycle	Diets	Cycle×Diet	
Birth-weaning <sup>a</sup>	58/3456	34/3708	38/3582	54/3582	< 0.001	< 0.001	0.31	
	(1.7%)	(0.9%)	(1.1%)	(1.5%)				
Weaning-70d oldb	121/3108	28/3108	92/3108	57/3108	< 0.01	< 0.001	< 0.01	
	(3.9%)	(0.9%)	(3.0%)	(1.8%)				

C-group: group fed a RO<sup>a</sup> or a FO<sup>b</sup> control diet without incorporation of DS pellets;

S-group: group fed a R13a or a F16b diet with 13% incorporation of DS pellets in the feed.

Before weaning, litter growth rate was not affected by sainfoin incorporation. However, as observed for doe fertility. sainfoin intake seems to stabilise growth rate over time, in contrast to what occurs in rabbits fed the control diet. Moreover, post-weaning growth was improved by the moderate incorporation of sainfoin in feed, whereas on the contrary, Gayrard et al. (2022), observed no improvement of performance when animals were fed a moderate sainfoin incorporation. This could be due to a better digestion of nutrients in the feed due to a better health status (lower mortality rate) of growing rabbits fed moderate sainfoin (mostly in cycle 1). Indeed, in Gayrard et al. (2022) both groups (control and with DS) had a similar health status.

The incorporation of sainfoin had no effect on doe mortality (2.0%) which was very low. Besides, when the culling rate was high (cycle 1), a moderate sainfoin incorporation can sharply reduce this rate. For a low culling rate situation (such as in cycle 2) adding sainfoin in the feed had no supplemental beneficial effect. Before weaning, kits mortality rate was low, but slightly increased with sainfoin incorporation (+0.4%). After weaning, when the health status is not optimal (such in cycle 1), sainfoin incorporation favoured the health status with a lower mortality rate. Similarly, post-weaned rabbits had a lower mortality rate when fed a tannin rich diet (12%) compared to control diet (17%, Maertens and Struklec, 2006), Tannins prevent or dissociate the colonisation of intestinal parasites. bacteria, protozoa and viruses, and thus may help to reduce the incidence of diarrhoea (Lewis, 2003).

### CONCLUSIONS

A moderate dietary incorporation of sainfoin for reproducing does did not affect most of their reproductive performance, but could maintain a low culling rate. In addition, incorporating sainfoin in feeds for the growing rabbit improved growth and health status. However, our first results indicated that sainfoin incorporation in feeds for kits seemed not to be beneficial. Thus, a moderate incorporation of DS in feeds should preferably be recommended for growing rabbits after weaning and for reproducing does.

A future study will measure, still under a professional breeding environment, the impact of a high incorporation rate of sainfoin on reproductive and growing performance of the rabbit, and thus to test the potential favourable effect of sainfoin under a sub-optimal sanitary environment of the farm.

Authors contribution: Gayrard C.: investigation, data curation, writing - original draft and writing - review & editing. Gombault P.: methodology, funding acquisition, resources. Bretaudeau A.: methodology, funding acquisition, resources. Gidenne T.: conceptualization, methodology, resources, writing – review & editing, supervision, project administration and funding acquisition.

Acknowledgements: The authors thank the companies Arrivé-Bellanné, Multifolia for funding this project and the ANRT for the doctoral grant (ANRT, CIFRE Programme) of Ms Gayrard. The authors thank the professional rabbit breeder for accepting to use his farm for our trial. The authors thank Christophe Grellier for data collection in commercial farms. The authors thank Carole Bannelier for her help in laboratory analyses.

#### REFERENCES

- Attia M.F.A., El-Din A.N.M.N., El-Zarkouny S.Z., El-Zaiat H.M., Zeitoun M.M., Sallam S.M.A. 2016. Impact of quebracho tannins supplementation on productive and reproductive efficiency of dairy cows. J. Anim. Sci., 6: 269-288. https://doi.org/10.4236/ojas.2016.64032
- Buckee G.K. 1994. Determination of total nitrogen in barley, malt and beer by Kieldahl procedures and the Dumas Combustion Method. J. Inst. Brewing, 100: 57-64. https://doi.org/10.1002/jib.1994.100.2.57
- Council of Europe. 2007. Determination of tannins in herbal drugs. In: Proc. 6th European Pharmacopoeia Congress, European Directorate for the Quality of Medicines. Strasbourg, France, pp. 3308.
- Coutelet G. 2015. Technical and economic results of the rabbit breading farms in France in 2014. In Proc.: of the 16èmes J. Rech. Cunicole, 24-25 nov., Le Mans, France, 193-196. ITAVI publ., Paris, France.
- Elmaghraby M.M.A., Elkholya S.Z. 2010. Characterizing litter losses in purebred New Zealand white rabbits. Seria Zootechnie, 53: 726-732.
- Feedipedia. Animal Feed Resources Information System INRA CIRAD AFZ and FAO - Sainfoin hay (Onobrychis viciifolia) Accessed November 2021.
- Frutos P., Hervás G., Giráldez F., Mantecón, A. 2004. Review. Tannins and ruminant nutrition. Spanish J. Agric. Res., 2: 191-202. https://doi.org/10.5424/sjar/2004022-73
- Gayrard C., Gombault P., Bretaudeau A., Hoste H., Gidenne T. 2021. Nutritive value of dehydrated sainfoin (Onobrychis viciifoliae) for growing rabbits according to the harvesting stage. Anim. Feed. Sci. Technol., 279: 114995. https://doi.org/ 10.1016/j.anifeedsci.2021.114995
- Gayrard C., Gombault P., Bretaudeau A., Hoste H., Gidenne T. 2022. Feed incorporation of dehydrated sainfoin: effects on health and performance of does and growing rabbits. World Rabbit Sci., 30: 107-118. https://doi.org/10.4995/ wrs.2022.16874
- Gidenne T., Carabano R., Garcia J., De Blas C. 2010. Fibre digestion. In: De Blas, C., Wiseman, J. (Eds.), Nutrition of the Rabbit. CABI publ.; 3<sup>rd</sup> edition (2020) Wallingford; UK, 66-82. https://doi.org/10.1079/9781845936693.0066
- Gidenne T., Lebas F., Savietto D., Dorchies P., Duperray J., Davoust C., Fortun-Lamothe L. 2015. Nutrition et alimentation. In: Gidenne T. (Ed.), Le Iapin. De la biologie à l'élevage, Quae éditions, 152-196.
- Hoste H., Torres-Acosta J.F.J., Sandoval-Castro C.A., Mueller-Harvey I., Sotiraki S., Louvandini H., Thamsborg S.M., Terrill T.H. 2015. Tannin containing legumes as a model for nutraceuticals against digestive parasites in livestock. Vet. Parasit., 212: 5-17. https://doi.org/10.1016/j. vetpar.2015.06.026
- Legendre H., Hoste H., Gidenne T. 2017. Nutritive value and anthelmintic effect of sainfoin pellets fed to experimentally infected growing rabbits. Animal. 11: 1464-1471. https:// doi.org/10.1017/S1751731117000209
- Legendre H., Saratsi K., Voutzourakis N., Saratsis A., Stefanakis A., Gombault P., Hoste H., Gidenne T., Sotiraki S. 2018. Coccidiostatic effects of tannin-rich diets in rabbit production. Parasit. Res., 117: 3705-3713. https://doi. org/10.1007/s00436-018-6069-2

- Lewis W.H. 2003. Medical Botany: Plants Affecting Human Health, 2nd Edition, John Wiley and Sons, Hoboken, 459-
- Maertens L., Struklec M. 2006. Technical note: preliminary results with a tannin extract on the performance and mortality of growing rabbits in an enteropathy infected environment. World Rabbit Sci., 14: 189-192. https://doi. org/10.4995/wrs.2006.555
- Makkar H., 2000. Quantification of tannins in tree foliage-a laboratory manual. In: Joint FAO/IAEA working document. Vienna, Austria, 33, 26 p.
- Min B.R., Fernandez J.M., Barry T.N., McNabb W.C., Kemp P.D. 2001. The effect of condensed tannins in Lotus corniculatus upon reproductive efficiency and wool production in ewes during autumn. Anim. Feed. Sci. Technol., 92: 185-202. https://doi.org/10.1016/S0377-8401(01)00258-9
- Mueller-Harvey I., Bee G., Dohme-Meier F., Hoste H., Karonen M., Koelliker R., Lüscher A., Niderkorn V., Pellikaan W., Salminen J.P., Skøt L., Smith L., Thamsborg S., Totterdell P., Wilkinson I., Williams A., Azuhnwi B., Baert N., Grosse-Brinkhaus A., Copani G., Desrues O., Drake C., Engström M., Fryganas C., Girard, M., Huyen N.T, Kempf K., Malisch C., Mora-Ortiz M., Quijada J., Ramsay A., Ropiak H.M., Waghorn G.C. 2019. Benefits of condensed tannins in forage legumes fed to ruminants: importance of structure, concentration and diet composition. Crop Sci., 59: 1-25. https://doi.org/10.2135/ cropsci2017.06.0369
- Nawab A., Tang S., Gao W., Li G., Xiao M., An L., Wu J., Liu W. 2020. Tannin supplementation in animal feeding; Mitigation strategies to overcome the toxic effect of Tannins on animal health: a review. J. Agric. Sci., 12: 217-230. https://doi. org/10.5539/jas.v12n4p217
- R core team, 2020. R: a language and environment for statistical computing. In: R Foundation for Statistical Computing, Vienna, Austria.
- Rosell J.M., De la Fuente L.F. 2016. Causes of mortality in breeding rabbits. Prev. Vet. Med., 127: 56-63. https://doi.org/10.1016/j.prevetmed.2016. 03.014
- Theau-Clément M., Guardia S., Davoust C., Galliot P., Souchet C., Bignon L., Fortun-Lamothe L. 2016. Performance and sustainability of two alternative rabbit breeding systems. World Rabbit Sci., 24: 253-265. https://doi.org/10.4995/ wrs.2016.5154
- Tudela F., Laurent M., Hoste H., Routier M., Gidenne T. 2017. Dehydrated pelleted sainfoin for the growing rabbit: first results from intake and growth test. In: Proc. of the 68th Annual Meeting EAAP, 28 August-1st September, Tallinn, Estonia, pp. 458.
- Van Soest P.J., Robertson J.B., Lewis B.A. 1991. Symposium: Carbohydrate methodology, metabolism, and nutritional implications in dairy cattle. Methods for dietary fiber, neutral detergent fiber and non-starch polysaccharides in relation to animal nutrition. J. Dairy Sci. 74: 3583-3597. https://doi. org/10.3168/jds.S0022-0302(91)78551-2
- Wang Y., McAllistair T.A., Acharya S. 2014. Condensed tannins in Sainfoin: composition, concentration, and effects on nutritive and feeding value of sainfoin forage. Crop Sci., 55: 13-22. https://doi.org/10.2135/cropsci2014.07.0489