Document downloaded from:

http://hdl.handle.net/10251/50397

This paper must be cited as:

Reig Cerdá, L.; Soriano Martinez, L.; Borrachero Rosado, MV.; Monzó Balbuena, JM.; Paya Bernabeu, JJ. (2014). Influence of the activator concentration and calcium hydroxide addition on the properties of alkali-activated porcelain stoneware. Construction and Building Materials. 63:214-222. doi:10.1016/j.conbuildmat.2014.04.023.



The final publication is available at

http://dx.doi.org/10.1016/j.conbuildmat.2014.04.023

Copyright Elsevier

1	Influence of the activator concentration and calcium hydroxide addition
2	on the properties of alkali-activated porcelain stoneware
3	
4	L. Reig ^a , L. Soriano ^b , M.V. Borrachero ^b , J. Monzó ^b , J.Payá ^b
5	
6	^a EMC, Universitat Jaume I, Av. Sos Baynat s/n 12071 Castelló de la Plana, Spain.
7	^b Instituto de Ciencia y Tecnología del Hormigón (ICITECH), Universitat Politècnica de València,
8	Camino de Vera s/n 46022 Valencia, Spain.
9	
10	Corresponding author: L. Reig; Ireig@uji.es
11	Tel.: +34 964 729163 / Fax: +34 964 728106
12	E-mail address: lreig@uji.es; lousomar@gmail.com; vborrachero@cst.upv.es; jmmonzo@cst.upv.es;
13	jjpaya@cst.upv.es
14	
15	Abstract
16	
17	Porcelain stoneware tiles are produced in large quantities in Spain. The aim of this research was to
18	investigate the influence of the alkali activator concentration and calcium dosage on the fresh
19	behavior, compressive strength and microstructure of the binder produced by the alkali activation of
20	porcelain stoneware waste. The results show that the activator concentration strongly influences the
21	fresh behavior of mortars. The calcium to sodium molar ratio (M_{Ca}) greatly influenced the hardening
22	process so that the mortars mixed with a constant M_{Ca} ratio exhibited similar setting times.
23	Furthermore, when keeping the SiO_2 concentration constant, a linear evolution of compressive
24	strength with sodium addition was observed. Mortar samples with up to 36 MPa under compression
25	were obtained after curing for 7 days at 65°C.
26	
27	Keywords: Ceramic waste (D), Waste Management (E), Alkali-Activated Cement (D), Compressive
28	Strength (C).
29	

1 1. Introduction

2

3 Manufacturing Portland cement (OPC) is a resource-exhausting, energy-intensive process that 4 releases huge amounts of greenhouse gas CO₂ into the atmosphere. Indeed, the production of 1 ton 5 of Portland cement requires about 2.8 tons of raw materials, including fuel and other constituents [1]. 6 Efforts have been made by the scientific community and the OPC industry to reduce this impact. 7 Among the different alternatives proposed, alkali-activated cementitious materials, produced from an 8 alumino-silicate precursor activated in a high alkali solution, have attracted increasing attention as a 9 viable solution to reuse and recycle industrial solid wastes and by-products [2]. When compared to 10 Portland cement, the mortar and concrete made from the alkali activation process has its advantages, 11 such as higher strength (when properly designed), low cost, excellent durability, low energy 12 consumption and reduced greenhouse gas emissions [3-5]. Furthermore, one of the most 13 advantageous aspects it offers is that it allows the development of binders to be made entirely, or 14 almost entirely, from waste materials [6].

15

16 Generally, materials containing amorphous silica and alumina can be activated by alkalis. As reviewed 17 by Li et al. [5], two models have been established for alkali-activated binding systems. The first is the 18 case of blast furnace slag activation (GGBFS, Si+Ca) with mild alkaline solutions, where calcium 19 silicate hydrate is the main reaction product. The general example for the second alkali activation 20 model is metakaolin (MK) or Class F fly ash, (Si+Al), with medium to high alkaline solutions, giving rise 21 to zeolite-like geopolymers. The stages that take place to form the alkaline silico aluminate network in 22 the latter system are summarized in [7,8]. Initially, the dissolution of solid species occurs, and the OH 23 ions in the alkaline medium sever the covalent Si-O-Si, Si-O-Al and Al-O-Al bonds present in the 24 amorphous phase of the solid material. Silicon and aluminum ions are released into the medium, 25 where they form Si–OH and Al–OH groups. This stage is followed by the reorganization and formation 26 of small nuclei that later polycondensate to form an alkaline aluminosilicate gel characterized by its 27 three-dimensional structure. As pointed out by Yip et al. [9], the main difference between the hydration 28 product from GGBFS activation (Case 1) and that from fly ash activation (Case 2) is calcium. Although 29 this element is not essential in any part of a basic geopolymeric structure, it is generally accepted that 30 if sufficient calcium is added to the system, a C-(A)-S-H or (C,N)-A-S-H-based cementitious material 31 may form instead [10-12]. This fact was proved by Alonso and Palomo [7], who mixed highly pure

metakaolin with different Ca(OH)₂ solid contents (30-50%). Although the main reaction product of alkaline activation is an amorphous aluminosilicate with a tridimensional network and cementitious properties, addition of calcium hydroxide to the system has been found to provoke the formation of a C-S-H gel type as a secondary reaction product [7]. Moreover, several studies have shown that the addition of moderate amounts of calcium has a positive effect on the mechanical properties of alkaliactivated binders [9,10,13].

7

8 A large number of minerals and by-products have been alkali-activated, of which metakaolin [7,13,14], 9 fly ash [1,8,15,16] and ground granulated blast furnace slag [5] have been the most extensively 10 analyzed. Increasing interest in the alkali activation process has led the scientific community to identify 11 other suitable waste materials for the alkali activation process. Among the experimental research 12 performed, Lee et al. [17] combined three different industrial by-products (fly ash, slag and bottom 13 ash) to develop a new low-strength material using NaOH as an activator. He et al. [2] also combined 14 rice husk ash with the major waste by-product that originates when extracting alumina from bauxite 15 ores (red mud) to develop alkali-activated pastes with compressive strengths of up to 20.5 MPa after 16 49 curing days (room temperature). In the work by Yusuf et al. [18], 28-day compressive strength 17 values of 44 MPa were achieved through the activation of palm oil fuel ash and ground blast-furnace 18 slag combinations with sodium silicate and sodium hydroxide. In the study by Kourti et al. [19], air 19 pollution control residues and glass-forming additives were mixed to obtain a glass using DC plasma 20 technology. High compressive strengths (~130 MPa) were achieved by the alkali activation of this high 21 calcium alumino-silicate glass with a sodium hydroxide solution. Similarly, Sun et al. [20] reported high 22 compressive strength values (a maximum of 71.1 MPa in samples cured for 28 days) and good high-23 temperature properties (higher strength after heat treatment of 1000°C) in ceramic waste activated 24 with alkali hydroxides and sodium/potassium silicate solutions. Ceramic materials were also activated 25 in the work by Khater et al. [21], where 23 MPa were achieved under compression in pastes 26 developed by the alkali activation of concrete and demolished walls after 90 days of curing at 40°C. 27 Hydrated-carbonated Portland cement was also activated by Payá et al. [4], where mortars with 28 compressive strengths over 10 MPa were obtained after curing at 65°C for 3 days. 29

- -
- 30

1 Different types of ceramic tiles [22,23] have also been successfully activated using NaOH and sodium 2 silicate solutions. These products are widely used in construction in Spain and, despite the Spanish 3 production rate having lowered by almost 40% from 2006 to 2010 (608 and 366 million m², 4 respectively), it still ranked seventh in 2010, with 3.8% of the total world production [24]. As explained 5 by Puertas et al. [25], although ceramic tiles can be reused for the tile manufacturing process, the cost 6 of the milling required for that purpose is not compensated by the savings generated in raw materials. 7 Ceramic materials have also been used as cement admixtures [25,26] and concrete aggregates [27]. 8 However, only a portion (usually 10-35%) of cement is replaced in these applications. 9 10 In the work by Reig et al. [23], porcelain stoneware tile (PS) wastes were activated, and mortars with 11 compressive strengths close to 30 MPa were obtained after 7 curing days at 65°C. Similarly to the

previous work by Granizo et al. [13], which analyzed the structure of metakaolin and $Ca(OH)_2$ mixes (1:1), a major influence of $Ca(OH)_2$ addition was noticed in [23]. So, while no activation took place in the absence of calcium hydroxide, rapid setting occurred when 5% of PS was replaced with this material. However, no correlation between the rapid setting of mortars and alkaline concentration or calcium addition was observed.

17

18 The study discussed herein is actually a logical extension of the previous work presented in [23], and it 19 aims to understand the influence of the alkali activator concentration and calcium dosage on the fresh 20 behavior and properties of the hardened binder developed by the alkali activation process.

21

22 **2. Experimental**

23

24	2.	1.	Mate	rials

25

Porcelain stoneware (PS) tiles were broken with a hammer, crushed in a jaw crusher (BB200, Retsch) and dry milled in alumina media for 30 minutes. Calcium hydroxide (93% purity) was used as a partial replacement of ceramic waste. Sodium hydroxide pellets (98% purity, Panreac), water and sodium silicate (Merck, SiO₂=28%, Na₂O=8%, H₂O=64%) were used to prepare alkali-activating solutions.

After the milling process, dense irregular particles were obtained. The mean particle diameter, determined through laser granulometry (Mastersizer 2000, by Malvern instruments), was close to 21 μ m, with a d₉₀ of 53 µm (90 vol.-% with this size). The chemical composition, determined by X-ray fluorescence (XRF), was similar to that presented by metakaolin [5], with SiO₂ (71 wt-%) and Al₂O₃ (19.3 wt-%) being the major constituents. The other components, such as Na₂O (4.7 wt-%), CaO (0.5 wt-%) or Fe₂O₃ (1.1 wt-%), were not significantly detected.

7

8 The amorphous content, determined according to UNE EN 196-2 specifications, was around 46%. The 9 obtained results are consistent with the study by Zanelli et al. [28] where, after analyzing 93 porcelain 10 stoneware samples, they were composed mainly of an amorphous phase (40-80 wt-%) containing 11 dispersed crystalline components, such as quartz (10-30 wt-%), mullite (4-10 wt-%) and feldespars 12 (≈15 wt-%). As reported by García Ten [29], the amorphous phases in PS come about when sintering 13 tiles (1190-1220°C) due to the partial fusion of the crystalline phases. As explained by Li et al. [5], the 14 term 'amorphous phase' is more appropriate for PS tiles than 'glassy' because, similarly to MK, the 15 disordered phase is generated when breaking down the crystalline structure while sintering, which 16 generally occurs at temperatures below those required to generate a liquid phase. In contrast, the 17 glassy phase of GGBFS and fly ash is formed by melting and rapid cooling. However, as indicated in 18 [5], although an amorphous structure is essential to reactivity, the amorphous content of the material 19 and its hydraulic properties do not exactly correlate.

20

The mineralogical composition of PS was determined by X-ray diffraction in a Seifert diffractometer TT 3003 with Cu K_a radiation, 40 kV and 20 mA, 20 from 5-55°. Quartz (SiO₂, PDFcard 331161) and mullite (Al₆Si₂O₁₃, PDFcard 150776) were the main phases identified in the raw material and, although feldspar phases were also expected [28], such as albite (NaAlSi₃O₈) or sanidine ((K,Na)AlSi₃O₈)), they were not clearly identified by the XRD technique. Amorphous compounds were identified by the presence of a halo centered at $2\theta = 15-30^{\circ}$.

27

28 2.2. Sample preparation

Pastes and mortars were prepared following the process described previously in [30]. The process variables used in this study are summarized in Table 1. As observed, the Na⁺ concentration in the activating solution (provided by NaOH and sodium silicate) varied from 5.0 to 12.5 mol·kg⁻¹, while the

- 1 SiO₂ concentration ranged from 1.82 to 7.28 mol.kg⁻¹. The water/binder (w/b, the binder is the amount
- 2 of ceramic waste) ratio was kept constant in all the samples (0.40) and variable amounts of Ca(OH)₂
- 3 (93% purity) were used to substitute ceramic waste (0-5% replacement). Pastes and mortars were
- 4 cured in a thermostatically controlled bath at 65°C with relative humidity higher than 95%. A
- 5 sand/binder ratio of 3:1 was used for all the prepared mortars.
- 6

Table 1. Process variables of the alkaline-activated porcelain stoneware

Variable	Range
w/b	0.40
Na⁺, mol.kg⁻¹	2.5-12.5
SiO ₂ , mol.kg ⁻¹	1.82-7.28
Ca(OH) ₂ , %Wt	0-5
Sand/binder	3:1

7

8 2.3. Pastes and mortars characterization

9

Alkali-activated PS mortars were prepared to evaluate the setting time and compressive strength. The pastes of the selected mortars were mixed to assess the evolution of the microstructure and reaction

12 products during the alkali activation process. For this purpose, thermogravimetric analyses,

13 microscopic studies, pH measurements, XRD tests and FTIR analyses were conducted.

14

15 The setting time was determined in mortars. For this purpose, a 5 kg load was applied on an area of 1

16 cm² every hour. The final setting time was that in which no appreciable trace was observed on the

17 specimen surface.

18

19 The compressive strength of the mortar samples was tested following the UNE EN 196-1 specification.

20 The dispersion from the mean values was taken as the standard deviation, which was the source of

21 the error bars. Thermogravimetric analyses were performed in a TGA 850 Mettler-Toledo

thermobalance at a heating rate of 10°C min⁻¹ from 35°C to 600°C using pin-holed aluminum crucibles.

23 Microscopic studies were carried out by SEM using a JEOL-JSM-6300 equipped with an energy

24 dispersive X-ray (EDX) for the microanalysis. pH values were determined by dissolving 1 g of paste

- 25 with 10 ml of distilled water for 1 min. Measurements were taken on a micropH2001 by Crison. The
- 26 FTIR (400 to 1500 cm⁻¹) of the PS and alkali-activated pastes were recorded in the transmittance
- 27 mode on a Mattson Genesis II spectrometer with samples such as KBr pellets.

3. Results and Discussion

2

3 3.1. Setting time of the mortar samples containing 2% Ca(OH)₂

4

5 Previous studies have reported the strong influence of Ca(OH)₂ on the behavior of alkali-activated PS 6 mortars [23]. Although calcium was required for the hardening process, contents higher than 5% 7 resulted in rapid mortar setting. Granizo et al. [13] observed a similar behavior in 5M NaOH alkali-8 activated MK pastes, where no hardening occurred in the absence of Ca(OH)₂. Dombrowski et al. [16] 9 also concluded that calcium acted as a reaction germ which, in a certain amount, quickened the 10 reaction to more structure-forming products. According to Garcia-Lodeiro et al. [31], who analyzed the interaction between synthetic sodium aluminosilicate hydrate gels and aqueous Ca⁺², this element was 11 12 taken in the N-A-S-H gels, and resulted in a modified chemical composition due to the substitution of 13 sodium for calcium to form (N,C)-A-S-H gels. Furthermore, the scientific community [9,13,14,16] has 14 proved that when adding calcium to the system, both C-S-H and sodium aluminosilicate hydrate (N-A-15 S-H) may coexist. According to Yip et al. [9], the C-S-H gel formed in such a system gave a 16 significantly lower Ca/Si ratio than the C-S-H commonly formed from the hydration of Portland cement. 17

18 In order to understand the influence of calcium on the hardening process of alkali-activated PS, 19 mortars with a constant 2% substitution of porcelain stoneware powder with Ca(OH)₂, variable Na⁺ 20 and SiO_2 concentrations were prepared. Figure 1 presents the setting time of these samples. 21 Unexpectedly it varied vastly, ranging from a few minutes to 10 h, and two main groups were 22 established according to the evolution of the setting time with sodium concentration. So while no 23 correlation was observed in the samples mixed with low SiO₂ concentrations (1.82 and 3.64 SiO₂ 24 mol/kg), the setting time of the mortars mixed with a larger amount of SiO_2 (5.46 and 7.28 mol/kg) 25 increased linearly with the sodium concentration. Furthermore, while only the mortars with 5 mol/kg of 26 Na⁺ were successfully mixed with low SiO₂ contents, the setting time of the mortars mixed with higher 27 SiO₂ concentrations was long enough to cast and vibrate samples properly.

28

This behavior, together with the fact that all the mortars with 5 mol/kg of sodium set in 4 h no matter what the SiO₂ concentration was, suggests that the setting time is linked to the Ca(OH)₂ to Na⁺ ratio. The obtained results are consistent with those previously reported in [5,10-13], which proved that the

1 influence of Ca(OH)₂ depended on the activator concentration. As Na⁺ is provided by both sodium 2 silicate and NaOH, increasing amounts of sodium, and keeping the silicon concentration constant, 3 imply higher OH concentrations (higher pH values). According to [5,10,12,13], calcium in a system at 4 low alkalinity was dissolved from Ca(OH)₂ and took part in the formation of an C-S-H/C-(A)-S-H gel in 5 preference to the formation of a calcium-based alkali-network structure, which usually forms more 6 slowly than C-S-H under ideal conditions. Conversely, high OH concentrations hindered Ca(OH)₂ 7 dissolution and, because the number of Ca²⁺ ions was insufficient to achieve saturation, the N-A-S-H 8 gel became the predominant phase formed, together with small calcium precipitates scattered within 9 the binder. Further studies conducted by Garcia-Lodeiro et al. [12] on synthetic samples have proved 10 that, if sufficient calcium is provided, pH values of over 12 favor the formation of C-A-S-H gels rather 11 than N-A-S-H gels.

12

13 3.2. Modulus of the mixes and their influence on the behavior of fresh mortars

14

15 Different ratios were set to analyze the fresh behavior of mixes (Table 2). While the modulus of 16 solution (M_s) was defined as the SiO₂ to Na₂O mass ratio, the modulus of sodium (M_{Na}) related the 17 moles of Na⁺ in the activating solution to the SiO₂ and Al₂O₃ content in the raw material (PS). Finally, 18 the modulus of calcium (M_{Ca}) showed a correlation between the moles of Ca²⁺ (to substitute the 19 ceramic material, and after considering 93% purity) and the Na⁺ moles in the activating solution. 20



Table 2. Ratios of mixes

Variable	Туре	Range
Ms	Modulus of	SiO _{2SOLUTION}
IVI _S	solution, mass	$Na_2O_{SOLUTION}$
M	Modulus of	Na ⁺ solution
M _{Na}	sodium, molar	$\overline{(SiO_2 + Al_2O_3)_{PS}}$
M	Modulus of	Ca^{2+} hydrated _lime
M _{Ca}	calcium, molar	Na ⁺ solution

22

23

24

25

2

3

Table 3 Fresh behavior	and ratios of the mo	ortars mixed with 2% Ca(OH) ₂
		$11a_1 + 11a_2 + 11a_$

SiO ₂ , mol/kg	Na⁺, mol/kg	M_{S}	M_{Na}	M_{Ca}	Fresh behavior / setting time, h
	5.0	0.71	0.15	0.126	4
1.82	7.5	0.47	0.22	0.084	Rapid setting
	10	0.35	0.30	0.063	Rapid setting
	2.5	2.82	0.07	0.251	Non compactable
3.64	5.0	1.41	0.15	0.126	4
	7.5	0.94	0.22	0.084	Rapid setting
	10	0.71	0.30	0.063	Rapid setting
	3.0	3.53	0.09	0.209	Poor workability
5.46	5.0	2.12	0.15	0.126	4
5.40	7.5	1.41	0.22	0.084	7
	10	1.06	0.30	0.063	10
	5	2.82	0.15	0.126	4
7.28	7.5	1.88	0.22	0.084	7
	10	1.41	0.30	0.063	10

4

5

6 Mixes with an M_S higher than 2.5 and an M_{Na} lower than 0.1 (simultaneously) presented very poor 7 workability. Although the workability of the mortar with an M_{Na} of 0.09 was quite poor, it was 8 successfully placed into the mold and vibrated. However, it was not possible to compact the mortar 9 mixed with an M_{Na} of 0.07 because dry particles formed during the vibration process, which hardened 10 independently instead of binding the materials together. Moreover, rapid setting occurred in the 11 mortars mixed with an M_S lower than 1 and an M_{Na} higher than 0.2. Both behaviors are summarized in 12 Equations (1) and (2):

13

14	M _S <1 ∧ M _{Na} >0.2 →Rapid Setting	(1))
----	---	-----	---

15 M_S >2.5 ∧ M_Na <0.1 → Poor Workability

16

17

(2)

1 In general terms, it can be stated that rapid setting occurred when too much sodium, related to the 2 SiO2 content (MS<1), was added to the mix, while loss of workability was observed in the mixes to 3 which not enough sodium was provided ($M_s>2.5$). This leads to the conclusion that in order to optimize 4 the fresh behavior of alkali-activated PS mortars, it is highly recommendable to keep the M_S between 1 5 and 2.5 when designing mixes. This recommendation is consistent with the studies previously 6 performed by Bernal et al. [14], where mixes with an M_s from 1.6 to 2.4 were designed for alkali-7 activated granulated blast furnace slag/metakaolin (GBFS/MK) blends. In [1], the modulus of the 8 mixed alkali activator (the SiO₂/Na₂O molar ratio) was kept between 1.0 and 2.0. According to Provis 9 et al. [32], although the optimum activator concentration depended on the precursor, this had to be the 10 case for the charges of tetrahedral Si and AI to be balanced in order to avoid the presence of 11 unreacted sodium or silica.

12

From the analyses of the proposed ratios it was also observed that when no rapid setting occurred, M_{Ca} governed the setting time, so it was equal for all the samples presenting the same Ca²⁺ to Na⁺ molar ratio. In order to corroborate this influence, the amount of Ca(OH)₂ was adapted for the high silica-containing samples (5.46 and 7.28 mol/kg), and the mortars with a constant M_{Ca} modulus (0.126) were mixed (2, 3 and 4 wt-% of Ca(OH)₂ for the 5, 7.5 and 10 Na⁺ concentrations, respectively). As expected, it was possible to demold all these mortars after curing for 4 h at 65°C.

19

20 3.3. Compressive strength of mortar samples

21

22 The compressive strengths of the mortars prepared with variable SiO₂ and Na⁺ concentrations, which 23 were cured at 65°C for 3 days, are depicted in Figure 2. The results of the mortars mixed with a 24 constant amount of Ca(OH)₂ (2 wt-%) are plotted in Figure 2a, while those of the mortars mixed with 25 increasing amounts of Ca(OH)₂ (constant M_{Ca} ratio) are reported in Figure 2b. Whereas the mortars 26 with 2 wt-% Ca(OH)₂ exhibited a maximum compressive strength for a 7.5 mol/Kg sodium 27 concentration, the compressive strength of the samples with a constant M_{Ca} modulus increased 28 linearly up to the maximum Na⁺ concentration (10 mol/kg). This behavior might be connected with the 29 fact that higher OH⁻ concentrations may hinder the dissolution of Ca(OH)₂ by delaying the hardening 30 process and gel formation (C-S-H/C-(A)-S-H/(N,C)-A-S-H). According to Yip et al. [10], C-S-H gel

- 1 formation in an alkali-activated binder is thought to work as a micro-aggregate in such a way that the
- 2 resultant binder is homogeneous and dense, which increases mechanical strength.
- 3

4 For the mortars mixed with a constant M_{Ca}, the slope of the trend line was more pronounced in the 5 mortars mixed with the highest SiO₂ concentration, which suggests a further increase in strength with 6 additional Na⁺ concentrations. This expected behavior was corroborated by designing a mortar with 7 further sodium contents (12.5 mol/kg). Next 5% of Ca(OH)₂ was added to keep the setting time at 4 h (M_{Ca} = 0.126), and the calculated M_s and M_{Na} ratios were 1.13 and 0.38, respectively. The 8 9 compressive strength of the mortars mixed with 7.28 moles per kg of SiO₂ and variable amounts of 10 sodium, cured for 3 and 7 days at 65°C, is shown in Figure 3. These results suggest that it may be a 11 potential cementitious construction material, and they come close to the results reported previously in 12 [30], where mortars with up to 42 MPa were obtained by the alkali activation of red hollow bricks (7 13 curing days at 65°C). Similar values (40 MPa) were obtained by Guo et al. [1] in alkali-activated class 14 C Fly ash pastes, cured at 75°C for 24 h. Khater et al. [21], who also added calcium hydroxide to 15 activate waste concrete and demolished walls, developed pastes with up to 23 MPa after curing at 16 40°C for 90 days.

17

18 The results presented herein agree with those reported by Guo et al. [1], who pointed out that one of 19 the most important variables that affects compressive strength is the M_s. As these authors explained, 20 increasing alkali concentrations may improve compressive strength because the solubility of alumino-21 silicate present in the raw material increases, thus allowing the amorphous structure to partially or 22 totally dissolve to be then transformed into a very compacted composite. In the present study, the M_s 23 of the mortars showing the best compressive strengths ranged from 1.06 to 1.41. These values are 24 close to those reported in [1], where the best compressive strength results in alkali-activated class C 25 Fly ash pastes, cured at both room temperature and high temperature, were obtained with an M_S of 26 1.5. Although Bernal et al. [14] observed relatively low performance in the GBFS mortars activated 27 with an Ms of 1.60, these authors attributed this behavior to a low degree of binder formation due to a 28 very short setting time.

- 29
- 30
- 31

1 3.4. Characterization of pastes mixed with a constant 7.28 mol/Kg SiO₂ concentration

The pastes mixed with 7.28 moles of SiO_2 per kg of activating solution and variable concentrations of

sodium and Ca(OH)₂ were prepared to investigate the evolution of the alkali activation process. They

2

3

4

5

6

were cured at 65°C for 7 days.

7 3.4.1. pH measurements 8 9 pH values were determined in the pastes cured at 65°C up to 7 days (Fig. 4). The values were higher 10 than 11.6 for all the pastes developed and, as expected, they were higher for increasing sodium 11 concentrations, but they lowered with curing time. A reduction in pH with curing time is associated with 12 the formation of reaction products during the alkali activation process. These results corroborate the 13 influence of M_{Ca} on the hardening process since more calcium was required in the mixes with higher 14 pH values to keep the setting time constant. As observed by Li et al. [5], this is due to the solubility of 15 calcium decreases with pH. 16 17 3.4.2. Scanning electron microscopy 18 19 The SEM micrographs of the pastes mixed with 5.0 to 12.5 moles of sodium per kg of activating 20 solution, cured for 7 days at 65°C, are depicted in Figure 5. As observed, the microstructure becomes 21 denser with addition of sodium, which is in good agreement with the evolution of the mechanical 22 properties. 23 Sodium-calcium carbonates were observed in the samples with 5.0 and 7.5 mol/kg of sodium 24 (micrographs 5a and 5b, respectively). Presence of these salts was corroborated by XRD analyses 25 (see Section 3.4.3). 26 27 3.4.3. X-ray diffraction (XRD) studies 28 29 Figure 6 shows the XRD patterns of the PS raw material and the pastes mixed with 7.28 SiO₂ mol/kg 30 and increasing amounts of sodium, cured for 7 days at 65°C. The main crystalline phases identified in 31 the raw material (quartz, Q, PDFcard 331161; and mullite, M, PDFcard 150776) persisted after the 32 activation process, which indicates that they reacted only partially or did not react at all. The hump in 12

1 the raw material ($2\theta = 15-30^\circ$) displaced toward higher diffraction angles ($2\theta = 20-40^\circ$) after the 2 activation process (see Fig. 6b). This shift became more pronounced for higher sodium contents, 3 which is consistent with the compressive strength evolution presented by mortars. As reported by Guo 4 et al. [1], this hump is characteristic of amorphous gels, which include not only the aluminosilicate gel 5 formed during the alkali activation process, but also the calcium silicate hydrate (C-(A)-S-H) gel. The 6 presence of sodium-calcium carbonates, previously identified by SEM, was corroborated by XRD. 7 Minor quantities of natrite (N, Na₂CO₃, PDFcard 370451) and calcite (C, CaCO₃, PDFcard 050586) 8 were identified in the alkali-activated pastes with increasing amounts of added sodium. In fact, they 9 were only clearly distinguished later by FTIR analyses in pastes mixed with the highest sodium 10 contents (12.5 sodium mol/kg).

11

12 No new crystalline peaks were observed after the activation process, which leads to the conclusion 13 that neither crystalline C-(A)-S-H nor zeolite type reaction products were dominant after the alkaline 14 activation of PS under our research conditions. Although the work by Dombrowsky et al. [16] detected 15 crystalline C–S–H phases (reinhardtsbraunsite), the amount of $Ca(OH)_2$ initially present in the samples 16 (20%) was significantly higher than that used in the present study. Finally, despite some crystalline 17 zeolite-type reaction products, such as gismondine, sodalite, Na-Herschelite or hydroxysodalite, 18 having been found to be secondary reaction products in [1,8,14,16], it was not possible to clearly 19 identify them in the PS alkali-activated pastes. This finding is in agreement with the study by Duxson 20 et al. [33], who indicated that the formation of zeolitic phases in highly concentrated solutions was not 21 likely to be due to phase transport and reorganization difficulties.

22

23 3.4.4. Thermogravimetric analysis

24

The differential thermogravimetric curves and the total weight loss of the PS pastes mixed with 7.28 SiO₂ mol/kg and variable Na⁺ concentrations, cured at 65°C for 7 days, are depicted in Figure 7. A single peak, centered at approximately 130°C, was observed in all the mixes, and it is related to water loss by the dehydration of gels. Consistently with the data reported by Bernal et al. [14], greater water loss with increasing sodium concentration was observed, which may be associated with the presence of more chemically-bound water.

31

No signals associated with the zeolitic-type reaction products were distinguished by the TG analyses as they tend to show a dehydration peak within the 60-160°C temperature range [14]. In agreement with the XRD results, no peaks associated with the decomposition of Ca(OH)₂ appeared (500-600°C), which means that this reagent was totally consumed during matrix formation. No signals associated with the dehydration of the C-S-H gel (\approx 380°C) [14] were identified. This suggests that, due to the small amount of Ca(OH)₂ available in the system and the high alkalinity of the medium, the N-A-S-H gel was the predominant phase formed, and that calcium was taken within it to form (N,C)-A-S-H gels.

~

9 3.4.5. Fourier-transformed infrared spectroscopy (FTIR) studies

10

The FTIR spectra of the PS and alkali-activated pastes mixed with 7.28 SiO₂ mol/kg and variable Na⁺ concentrations, cured at 65°C for 7 days, are shown in Figure 8. Presence of quartz (1145, 1084, 796– 778, 697, 668, 522 and 460 cm⁻¹) and mullite (1185 cm⁻¹ [34]), as previously detected by XRD, was corroborated by FTIR. They were observed in both PS raw material and alkali-activated pastes, which confirms that they barely altered during the alkali activation process.

16

17 Signals from different compounds overlapped in the broad band and appeared from 900 cm⁻¹ to 1250 18 cm⁻¹. Similarly to other ceramic products, such as red clay ceramic waste [30], the main band in the 19 unreacted PS appeared at ~1071 cm⁻¹ and, according to Criado et al. [34], it was associated with the 20 amorphous phases in raw material. After the alkali activation process, this band shifted to lower wave 21 numbers (1020 and 1013 cm⁻¹), which is attributed to the asymmetric stretching vibrations generated 22 by the T–O–T bonds (T: Si or Al) in the newly formed N-A-S-H gel [31]. As observed by Criado et al. 23 [34], early in the reaction, an Al-enriched gel was formed, and the Al-O bonds were weaker and more 24 readily broken than the Si-O bonds. As the reaction progressed, the silica content in the gel gradually 25 increased, giving rise to a Si-rich gel, and this was responsible for the mechanical properties of the 26 material. Richer silicon gels were reflected in the IR spectra by a shift of the main band toward higher 27 frequencies, suggesting that the Si/AI ratio of the formed gel was slightly lower in the pastes mixed 28 with 10 and 12.5 mol/kg of sodium. However, as these mixes presented a denser microstructure and 29 better mechanical properties, the influence of calcium must also be considered. Although the exact 30 role of calcium in the reaction process did not come over clearly, several studies suggest that it may 31 participate in calcium silicate hydrate (C-(A)–S–H) gel formation, or that it might act as a charge-

1 balancing ion, which would lead to (C,N)–A–S–H gels [1,16,31]. In the study by Guo et al. [1], calcium 2 was found to act in both ways and, while the main reaction products of alkali-activated class C fly ash 3 were seen to coexist with the calcium silicate hydrate (C-S-H) gel, calcium also provided a charge 4 balance during the alkali activation process. According to Garcia-Lodeiro et al. [31], the displacement 5 of sodium by calcium in the (C,N)-A-S-H gels did not imply relevant changes in the position of the 6 bands, no matter what the initial Ca/Si ratio of the mix was. Dombrowsky et al. [16] also observed that 7 both the aluminosilicate gels and C-S-H-phases coexisted when replacing fly ash with calcium 8 hydroxide (0-20%). In that study, proportions of formed C-S-H varied in accordance with the alkaline 9 activator concentration, and they were especially high in the samples with the highest calcium content, 10 which also contained zeolitic phases. In the alkali-activated PS pastes, no bands were observed 11 between 660 and 720 cm⁻¹, as pointed out by Rees et al. [35] and Granizo et al. [13] as being zeolite-12 characteristic.

13

Although sodium-carbonate salts were identified by the SEM and XRD, the signals associated with these phases were noticeable only for the 12.5 sodium mol/kg paste. Their presence has been associated with the low-intensity band appearing at wave numbers higher than 1400 cm⁻¹ as, according to Zaki et al. [36], CO₂ impurity species shift the band associated with pure CaCO₃ (1415 cm⁻¹ [37]) to higher wave numbers.

19

20 4. Conclusions

21

22 Porcelain stoneware has been activated by alkali solutions. The activator concentration and calcium 23 hydroxide addition strongly influence the fresh behavior of mortars in such a way that, in order to 24 achieve good workability and to avoid rapid setting, the modulus of solution (SiO₂/Na₂O) should be 25 kept at between 1 and 2.5 when designing alkali-activated PS mixes. The calcium to sodium molar 26 ratio (M_{Ca}) greatly influences the hardening process, while the mortars mixed with a constant M_{Ca} 27 present an equal setting time. Compressive strength increases linearly with sodium concentration 28 when keeping both the M_{Ca} and silica concentration in the activator constant, and mortars with up to 29 36 MPa can be obtained after 7 days of curing at 65°C. While the formation of amorphous gels has 30 been confirmed by the microstructural analysis, neither Ca(OH)₂ nor new crystalline phases was/were 31 observed after the alkali activation process.

1 Acknowledgements

- 2
- 3 The authors are grateful to the Spanish Ministry of Science and Innovation for supporting this study
- 4 through Project GEOCEDEM BIA 2011-26947, and to FEDER funding.
- 5

6 References

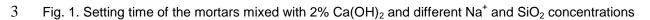
- 7 [1] Guo X, Shi H, Dick WA. Compressive strength and microstructural characteristics of class C fly ash
- 8 geopolymer. Cement Concrete Comp 2010;32:142–147.
- 9 [2] He J, Jie Y, Zhang J, Yu Y, Zhang G. Synthesis and characterization of red mud and rice husk ash-
- 10 based geopolymer composites. Cement Concrete Comp 2013;37:108–118.
- [3] Shi C, Fernández Jiménez A, Palomo A. New cements for the 21st century: The pursuit of an
- 12 alternative to Portland cement. Cement Concrete Res 2011;41:750–763.
- 13 [4] Payá J, Borrachero MV, Monzó J, Soriano L, Tashima MM. A new geopolymeric binder from
- 14 hydrated-carbonated cement. Mater Lett 2012;74:223-225.
- 15 [5] Li C, Sun H, Li L. A review: The comparison between alkali-activated slag (Si+Ca) and metakaolin
- 16 (Si+Al) cements. Cement Concrete Res 2010;40:1341–1349.
- 17 [6] Van Deventer JSJ, Provis JL, Duxson P, Brice DG. Chemical research and climate change as
- 18 drivers in the commercial adoption of alkali activated materials. Waste Biomass Valor 2010;1:145–
- 19 155.
- 20 [7] Alonso S, Palomo A. Alkaline activation of metakaolin and calcium hydroxide mixtures: influence of
- 21 temperature, activator concentration and solids ratio. Mater Lett 2001;47:55–62.
- 22 [8] Fernández-Jiménez A, de la Torre AG, Palomo A, López-Olmo G, Alonso MM, Aranda MAG.
- 23 Quantitative determination of phases in the alkaline activation of fly ash. Part II: Degree of reaction.
- 24 Fuel 2006;85:1960–1969.
- 25 [9] Yip CK, van Deventer JSJ. Microanalysis of calcium silicate hydrate gel formed within a
- 26 geopolymeric binder. J Mater Sci 2003;38:3851 3860.
- 27 [10] Yip CK, Lukey GC, van Deventer JSJ. The coexistence of geopolymeric gel and calcium silicate
- hydrate at the early stage of alkaline activation. Cement Concrete Res 2005;35:1688–1697.
- 29 [11] García-Lodeiro I, Palomo A, Fernández-Jiménez A, Macphee DE. Compatibility studies between
- 30 N-A-S-H and C-A-S-H gels. Study in the ternary diagram Na₂O-CaO-Al₂O₃-SiO₂-H₂O. Cement
- 31 Concrete Res 2011;41:923–931.

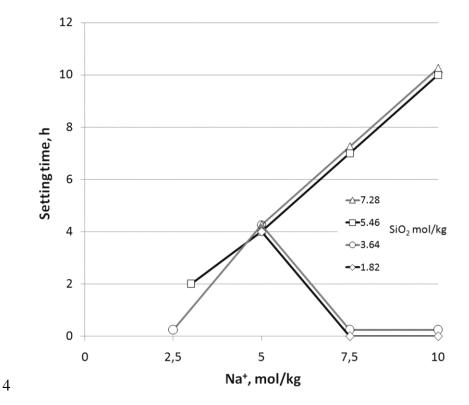
- 1 [12] García-Lodeiro I, Maltseva O, Palomo A, Fernández-Jiménez A. Hybrid alkaline cements. Part I:
- 2 Fundamentals. Rev Rom Mater 2012;42 (4):330–335.
- 3 [13] Granizo ML, Alonso S, Blanco-Varela MT, Palomo A. Alkaline Activation of Metakaolin: Effect of
- 4 Calcium Hydroxide in the Products of Reaction. J Am Ceram Soc 2002;85 (1):225–31.
- 5 [14] Bernal SA, Gutierrez RM, Provis JL, Rose V. Effect of silicate modulus and metakaolin
- 6 incorporation on the carbonation of alkali silicate-activated slags. Cement Concrete Res 2010;40:898–
 7 907.
- 8 [15] Jang JG, Lee NK, Lee HK. Fresh and hardened properties of alkali-activated fly ash/slag pastes
- 9 with superplasticizers. Constr Build Mater 2014;50:169–176.
- 10 [16] Dombrowski K, Buchwald A, Weil M. The influence of calcium content on the structure and
- 11 thermal performance of fly ash based geopolymers. J Mater Sci 2007;42:3033–3043.
- 12 [17] Lee NK, Kim HK, Park IS, Lee HK. Alkali-activated, cementless, controlled low-strength materials
- 13 (CLSM) utilizing industrial by-products. Constr Build Mater 2013;49:738–746.
- 14 [18] Yusuf MO, Johari MAM, Ahmad ZA, Maslehuddin M. Strength and microstructure of alkali-
- 15 activated binary blended binder containing palm oil fuel ash and ground blast-furnace slag. Constr
- 16 Build Mater 2014;52:504–510.
- 17 [19] Kourti I, Rani DA, Deegan D, Boccaccini AR, Cheeseman CR. Production of geopolymers using
- 18 glass produced from DC plasma treatment of air pollution control (APC) residues. J Hazard Mater
- 19 2010;176:704–709.
- 20 [20] Sun Z, Cui H, An H, Tao D, Xu Y, Zhai J, Li Q. Synthesis and thermal behavior of geopolymer-
- 21 type material from waste ceramic. Constr Build Mater 2013;49:281–287.
- 22 [21] Khater HM. Effect of Calcium on Geopolymerization of Aluminosilicate Wastes. J Mater Civ Eng
- 23 2012;24 (1):92–101.
- 24 [22] Puertas F, García-Díaz I, Barba A, Gazulla MF, Palacios M, Gómez MP, Martínez-Ramírez S.
- 25 Ceramic wastes as alternative raw materials for Portland cement clinker production. Cement
- 26 Concrete Comp 2008;30 (9):798-805.
- 27 [23] Reig L, Tashima MM, Soriano L, Borrachero MV, Monzó J, Payá J. Alkaline Activation of Ceramic
- 28 Waste Materials. Waste Biomass Valor. <u>http://dx.doi.org/10.1007/s12649-013-9197-z</u>.
- 29 [24] Stock D. World production and consumption of ceramic tiles. Tile Today 2011;73:50–58.

- 1 [25] Puertas F, Barba A, Gazulla MF, Gómez MP, Palacios M, Martínez-Ramírez S. Residuos
- 2 cerámicos para su posible uso como materia prima en la fabricación de clínker de cemento Portland:
- 3 caracterización y activación alcalina. Mater Construcc 2006;56 (281):73-84.
- 4 [26] Pereira-de-Oliveira LA, Castro-Gomes JP, Santos PMS. The potential pozzolanic activity of glass
- 5 and red-clay ceramic waste as cement mortars components. Constr Build Mater 2012;31:197-203.
- 6 [27] Medina C, Juan A, Frías M, Sánchez-de-Rojas MI, Morán JM, Guerra MI. Characterization of
- 7 Concrete made with Recycled Aggregate from Ceramic Sanitary Ware. Mater Construcc. 2011;61
- 8 (304):533-546.
- 9 [28] Zanelli C, Raimondo M, Guarini G, Dondi M. The vitreous phase of porcelain stoneware:
- 10 Composition, evolution during sintering and physical properties. J Non-Cryst Solids 2011;357:3251–
- 11 3260.
- 12 [29] García Ten F.J. Descomposición durante la cocción del carbonato cálcico contenido en el soporte
- 13 crudo de los azulejos. Tesis de doctorado, Departamento de Ingeniería química, UJI; 2005.
- 14 [30] Reig L, Tashima MM, Borrachero MV, Monzó J, Cheeseman CR, Payá J. Properties and
- 15 microstructure of alkali-activated red clay brick waste. Constr Build Mater 2013;43:98–106.
- 16 [31] García-Lodeiro I, Fernández-Jiménez A, Palomo A, Macphee DE. Effect of Calcium Additions on
- 17 N–A–S–H Cementitious Gels. J Am Ceram Soc 2010;93 (7):1934–1940.
- 18 [32] Provis JL, Harrex RM, Bernal AS, Duxson P, van Deventer JSJ. Dilatometry of geopolymers as a
- 19 means of selecting desirable fly ash sources. J Non-Cryst Solids 2012;358:1930–1937.
- 20 [33] Duxson P, Fernández-Jiménez A, Provis JL, Lukey GC, Palomo A, van Deventer JSJ.
- 21 Geopolymer technology: the current state of the art. J Mater Sci 2007;42 (9):2917–93.
- 22 [34] Criado M, Fernández-Jiménez A, Palomo A. Alkali activation of fly ash: effect of the SiO₂/Na₂O
- ratio Part I: FTIR study. Micropor Mesopor Mater 2007;106:180–91.
- 24 [35] Rees CA, Provis JL, Lukey GC, van Deventer JSJ. Attenuated total reflectance fourier transform
- infrared analysis of fly ash geopolymer gel aging. Langmuir 2007;23:8170–9.
- 26 [36] Zaki MI, Knözinger H, Tesche B, Mekhemer GAH. Influence of phosphonation and phosphation
- 27 on surface acid-base and morphological properties of CaO as investigated by in situ FTIR
- 28 spectroscopy and electron microscopy. J Colloid Interface Sci 2006;303:9–17.
- 29 [37] Tatzber M, Stemmer M, Spiegel H, Katzlberger C, Haberhauer G, Gerzabek MH. An alternative
- 30 method to measure carbonate in soils by FTIR spectroscopy. Environ Chem Lett 2007;5:9–12.
- 31

1 LIST OF FIGURES:

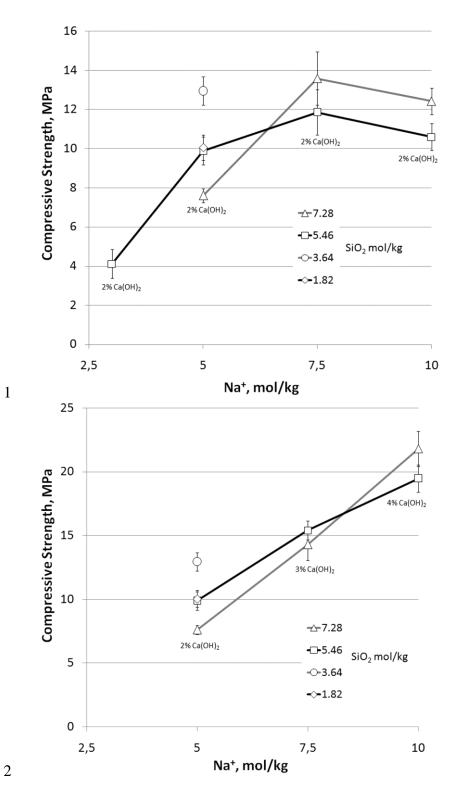
2

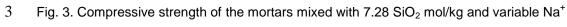




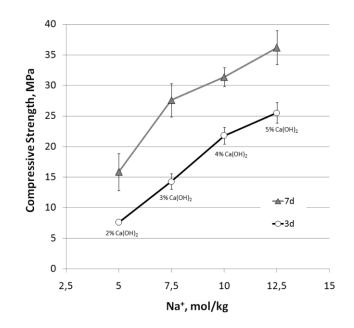
5 Fig. 2. Compressive strength of the mortars mixed with variable SiO_2 and Na^+ concentrations: a)

6 Constant 2% $Ca(OH)_2$ in substitution; b) Variable percentages of $Ca(OH)_2$ in substitution

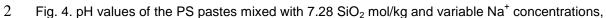


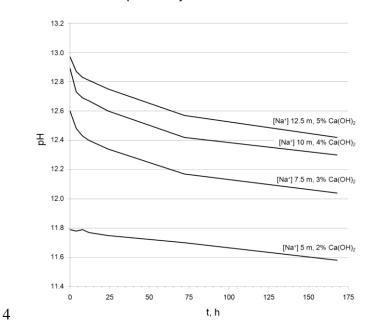


4 concentrations, cured for 3 and 7 days at 65°C








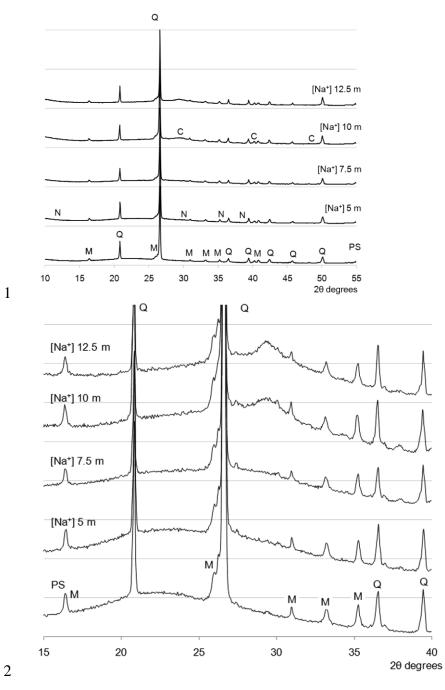


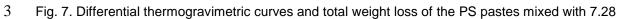
3 cured at 65°C up to 7 days

Fig. 5. Scanning electron microscope images of the PS alkali-activated pastes, mixed with 7.28 SiO2
mol/kg and variable Na⁺ concentrations, cured for 7 days at 65°C: a) Na⁺ 5 mol/kg, 2% Ca(OH)₂; b)
Na⁺ 7.5 mol/kg, 3% Ca(OH)₂; c) Na⁺ 10 mol/kg, 4% Ca(OH)₂; d) Na⁺ 12.5 mol/kg, 5% Ca(OH)₂

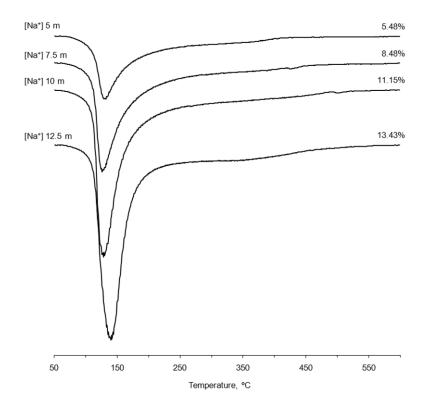


- 3 Fig. 6. X-ray diffractograms of raw material and alkali-activated pastes after curing at 65°C for 7 days:
- 4 Q quartz, M mullite, N natrite, C calcite: a) general view; b) magnification of the 15 to 40 2θ degree
- 5 area.





4 SiO₂ mol/kg and variable Na⁺ concentrations, cured at 65°C for 7 days



- 2 Fig. 8. FTIR spectra of the PS and alkali-activated pastes mixed with 7.28 SiO₂ mol/kg and variable
- 3 Na⁺ concentrations, cured at 65°C for 7 days

