Document downloaded from:

http://hdl.handle.net/10251/63085

This paper must be cited as:

Mariola Sansano Tomás; Juan Borras, MDS.; Escriche Roberto, MI.; Andrés Grau, AM.; Heredia Gutiérrez, AB. (2015). Effect of Pretreatments and Air-Frying, a Novel Technology, on Acrylamide Generation in Fried Potatoes. Journal of Food Science. 80(5):1120-1128. doi:10.1111/1750-3841.12843.



The final publication is available at https://dx.doi.org/10.1111/1750-3841.12843

Copyright Wiley

Additional Information

1	
2	EFFECT OF PRE-TREATMENTS AND AIR-FRYING, A NOVEL
3	TECHNOLOGY, ON ACRYLAMIDE GENERATION IN FRIED POTATOES
4	Sansano, M., Juan-Borrás, M., Escriche, I., Andrés, A., Heredia, A.*
5	Institute of Food Engineering for Development, Universitat Politècnica de València,
6	P.O. Box 46022 Valencia, Spain
7	* Corresponding author. Tel.: +34 963877365; fax: +34 963877369
8	E-mail address: anhegu@tal.upv.es
9	
10	Short tittle: Acrylamide generation in air-frying
11	
12	Section: Toxicology and Chemical Food Safety
13	

14 Abstract

15 This paper investigated the effect of air-frying technology, in combination with a pre-16 treatment based of soaking the samples in different chemical agent solutions (citric acid, 17 glycine, calcium lactate, sodium chloride or nicotinic acid (vitamin B3)), on the 18 generation of acrylamide in fried potatoes. The influence of reducing sugars on the 19 development of surface's color was also analyzed. The experiments were conducted at 20 180 °C by means of air-frying and deep oil-frying, as a reference technology. Based on 21 the evolution of colour crust with frying time, it could be concluded that the rate of 22 Maillard reaction decreased as the initial reducing sugars content increased in the raw 23 material, and was also lower for deep-oil frying than for air-frying regardless of pre-24 treatments applied. Air-frying reduced acrylamide content by about 90% compared with 25 conventional deep-oil frying without being necessary the application of a pre-treatment. However, deep-oil fried potatoes pre-treated with solutions of nicotinic acid, citric acid, 26 27 glycine at 1% and NaCl at 2% presented much lower acrylamide levels (up to 80-90% 28 reduction) than non-pretreated samples.

29

30 Keywords: acrylamide, air-frying, additives, reducing sugars, color

32 Introduction

33 In June 2010, the European Union published recommendations for the control of 34 acrylamide content in food (2010/307/UE). This publication was the result of the 35 adventitious discovery of the excessive incidence of acrylamide in different foods, 36 mainly submitted to frying and baking, by researchers of the Stockholm University and 37 the publication of analytical data of various foods on the web site of the Swedish National Food Agency in 2002 (Rosén and Hellenäs 2002). According to 38 39 epidemiological studies, the toxicity of acrylamide, a probable carcinogenic compound 40 for humans classified in Group 2A (IARC), it is not only due to its consumption, but 41 also to its role as a precursor in the development of other compounds during hepatic 42 metabolism e.g. glycidamide (Blank 2005).

Acrylamide is an early product in Maillard reaction which is produced by the reaction between the amino acid asparagine and reducing sugars (glucose, fructose etc.) when food is subjected to temperatures above 120 ° C in processes such as frying or baking (Yaylayan and others 2003). Acrylamide generation is especially relevant in processed potato products due to the high presence of the precursors (asparagine and reducing sugars) in the matrix. The presence of the precursors can vary depending on the variety, soil conditions and postharvest storage conditions (Kumar and others 2004).

The influence of the main frying variables (oil temperature, frying time, potato:oil ratio, surface:volume ratio, etc.) on acrylamide generation has been extensively studied over the past ten years (Bråthen, and Knutsen 2005; Gökmen, and Palazoglu 2009), as well as its relationship with potato properties such as pH, water activity, capillarity and porosity (Low and others 2006). It has been reported that the higher the frying temperature and the lower the moisture content in the potato, the higher the acrylamide content in the fried product (Pedreschi and others 2005). Some alternatives such as low 57 pressure-frying (Troncoso and Pedreschi 2009; Dueik and others 2012), microwave 58 assisted frying or microwave pre-thawing (Ngadi and others 2009; Tuta and others 59 2010), and pre-drying (Pedreschi and Moyano, 2005) have been studied in order to 60 obtain healthier fried products in terms of fat and/or acrylamide content. Air-frying is a 61 technology which permits the reduction of fat content in fried products by 90% (Andrés 62 and others 2012). The technology consists of direct contact between the product and a 63 dispersion of oil droplets in hot air in a frying chamber. The product is constantly in 64 motion to promote homogeneous contact between both phases. In this way, the product 65 is dehydrated and the typical crust of fried products gradually appears (Andrés and others 2012). To the authors' knowledge, no publication provides scientific information 66 67 about the impact of this technology on acrylamide generation.

68 The application of a treatment prior to frying for acrylamide reduction has raised 69 interest in recent years. Some pre-treatments based on the immersion of the product in 70 solutions with chemical agents in order to mitigate acrylamide generation during frying 71 could be grouped according to the following objectives: (I) to reduce the content of 72 asparagine and reducing sugars in the raw material e.g. by blanching (Pedreschi and 73 others 2005); (II) to enzymatically hydrolize asparagine i.e. asparaginase (Zyzak and 74 others 2003, Ciesarova and others 2006, Pedreschi and others 2011); (III) to add amino acids (e.g. glycine (Low and others 2006)) or cations (e.g. Ca²⁺ or Na⁺: (Gökmen and 75 76 Senyuva 2007) able to compete with asparagine in Maillard reaction and (IV) to 77 kinetically control the rate of acrylamide formation by pH reduction (Stadler and Scholz 78 2004) or by lactic acid fermentation (Anese and others 2009; Bartkiene and others 79 2012). The criteria taken into account to select the substances employed in this study to 80 perform pre-treatments were mainly two: (i) the number of studies in which the 81 substance was used and its effectiveness. This is the case of blanching, citric acid or sodium chloride; (ii) the functionality of the substance. In this sense, the incorporation
of a bioactive compound such as glycine, nicotinic acid (vitamin B3) or calcium during
pre-treatment could contribute to the functionality of the final fried product.

Moreover, it is important to point out that the majority of published studies concerning the effect of pre-treatments by immersion in different additives to reduce acrylamide have been carried out in model systems, but not in real foods in which the structure could play an important role. In this study, the advantages of the application of these different pre-treatments could accurately be established because of all of them are applied at the same frying conditions and raw material.

91 The main objective of this study was to evaluate the effect of air-frying, in combination
92 with different chemical pre-treatments, on acrylamide reduction in a real food matrix
93 such as fried potato.

94

95 Materials and Methods

96 Reagents

97 Citric acid, nicotinic acid and acrylamide standard (\geq 99%) were obtained from Merck 98 (Darmstadt, Germany), calcium lactate and sodium chloride from Scharlab (Barcelona, 99 Spain). Glycine, L (+) potassium sodium tartrate tetrahydrate, formic acid (99-100%) 100 purity) and magnesium sulfate were purchased from VWR (Fontenay-sous-Bois, 101 France). 3.5-dinitrosalicylic acid (DNS) and hexane were from Panreac (Barcelona, 102 Spain). Primary secondary amine (PSA) was obtained from Supelco (Bellefonte). 103 Double distilled water was prepared for chromatographic use (Milli-Q, Millipore Corp., 104 Bedford, MA). All chemicals used were analytical grade, and those used for 105 chromatographic analysis were HPLC grade. The acrylamide standard was purchased 106 from Merck (Germany), the stock solution (1 mg mL^{-1}) was prepared by dissolving 100 mg of the acrylamide in 100 mL of acetonitrile, and was kept at 4°C until use. All
working solutions were prepared daily by serial dilution in acetonitrile.

109 Raw material

110 The potatoes (Solanum tuberosum L., Frisia variety) were provided by a local supplier. 111 This variety was chosen because of its availability during all the year in Spain. This 112 variety is characterized by yellow skin, light yellow-white flesh and oval shape. The 113 potatoes were sorted, washed, peeled, cut into 7 mm thick slices and cored with a 114 stainless steel core borer (25 mm in diameter) to produce discs. The experiments were 115 performed in two different periods of time: March-April and May-June being necessary 116 to analyze the total reducing sugars content of potatoes used in each period due to the 117 relevance of these compounds in acrylamide generation as well as color changes along 118 frying.

119 Experimental Methodology

120 Pre-treatments

The potato discs were subjected to various treatments prior to frying. Specifically, samples were blanched at 85 °C for 5 minutes or immersed in solutions of different chemical agents: citric acid, glycine, calcium lactate, sodium chloride or nicotinic acid at 1 and 2% for 60 minutes at room temperature. Likewise, a control consisting of dipping the samples in distilled water at room temperature for 60 minutes was also performed. In all cases, the potato:solution ratio was 1:5 (w/w).

127 The potato discs were removed from the solution and the excess liquid was soaked up128 with absorbent paper for two minutes prior to frying.

129 Frying Step

130 The experiments were carried at a fixed frying temperature of 180 °C in a commercial

131 deep oil fryer (model: FM 6720 Ideal 2000 Professional, Solac with a nominal power of

132 2,000 W) and hot air frying equipment (model: AH-9000 Actifry, Tefal with a nominal 133 power of 1,400 W). For deep oil experiments, a potato-to-oil ratio of 1:20 (w/v) was 134 used. Therefore, a total amount of 2 L of oil was employed to deep-oil fry 100 g of 135 potatoes. Commercial sunflower oilseed was used in all frying experiments. This ratio 136 was large enough to avoid important changes in terms of product-to-oil ratio and 137 therefore in the oil composition and temperature. The oil was renewed every 2 138 experiments. For hot air frying experiments, 0.003 kg of oil per kilogram of potatoes 139 was added to the air chamber according to the specifications of the equipment, i.e. a 140 total amount of 0.3 g of oil per 100 g of potatoes. A constant frying temperature was 141 confirmed by means of two PT-100 temperature sensors (model: TF101K) located at the 142 top and the bottom of each fryer. Samples were immersed in the fryers when the initial 143 frying temperature of 180 °C was achieved. Each experiment was conducted in 144 triplicate.

145 The concentration of reducing sugars was determined in raw potatoes in order to 146 evaluate its influence on color development. Color development was based on the CIEL*a*b* colorimetric characteristics of fried potatoes. A reference frying time was 147 148 complementary established based on a visual evaluation of color on the surface and the 149 external (crispy outer crust) and internal cooking level of the samples. For this purpose, 150 samples were removed from the fryers for color determination at different time intervals 151 depending on the frying technology and initial reducing sugars content. Concurrently, 152 samples with low reducing sugar content were removed every 2 minutes until 16 153 minutes and at minute 26 for deep oil-frying conditions, and every 2 minutes until 24 154 minutes and at minute 34 for air frying. Samples with high reducing sugar content were 155 removed every minute until minute 7 for deep oil-frying, and every 2 minutes until 156 minute 20 for air frying. The sampling time was chosen according to a previous study

on mass and heat transfer phenomena for both frying technologies (Andrés and others
2012). Before the analytical determinations, the excess oil was removed from the
samples with absorbent paper.

160 Determination of the acrylamide contents was only carried out at the reference frying161 time.

162 Analytical Determinations

163 All determinations were carried out in triplicate.

164 Optical properties

165 The determination of the optical properties of the potato disks in each experiment and 166 frying time was carried out on the surface of the samples by means of a 167 spectrocolorimeter (MINOLTA, mod. CM-3600d). The color space coordinates 168 CIEL*a*b* were obtained from the absorption spectrum between 380 and 770 nm by reflectance with the reference system: D65 illuminant and 10 ° observer, and a 7 mm 169 170 lens. Previously, samples were measured with both black and white calibration tiles in 171 order to study the possible translucency of the samples. Since the same spectrum was 172 obtained with the black and white tiles, the opacity of the samples was confirmed, and only data corresponding to the black tile were analyzed. 173

174 Reducing sugars content

The reducing sugars content was determined by spectrophotometry (model V-630; Jasco Inc., Tokyo (Japan) according to the protocol described by Miller (1959). This colorimetric method is based on the reduction of acid 3.5-dinitrosalicylic by reducing sugars. 90 g of Rochelle salt (L (+) potassium sodium tartrate tetrahydrate) were added to 210 mL of dinitrosalicylic acid solution (2.3 % of NaOH and 1.4 % dinitrosalicylic acid (w/w) in distilled water) and made up to 300 mL. In order to carry out the determinations, 0.3 g of homogenized potato sample was mixed with 1 mL of distilled 182 water and 2 mL of dinitrosalicylic acid solution. A blank consisting of 1mL of distilled 183 water and 2 mL of dinitrosalicylic acid solution was also prepared. After that, the mix 184 was heated for 5 minutes in boiling water and then cooled at room temperature for 10 185 minutes. Finally, 1 mL of the mix was diluted in 4 mL of distilled water and the 186 absorbance determined at 546 nm. The quantification of reducing sugars content (g/100 187 g of potatoes) was calculated using equation 1:

188 Reducing sugars (g/100 g of potatoes)=(Absorbance - 0.00385) x 1.07893 eq. (1)
189 Analysis of acrylamide

190 The acrylamide content determinations were carried out using the method of dispersive 191 solid phase extraction called QuEChERS, originally designed for pesticide analysis in 192 food and modified by Mastovska and Lehotay (2006) for the extraction of acrylamide, 193 following the method described by Al-Tasher (2011) (Agilent Technologies, Note of 194 Application) with some modifications. Three potato disks were ground in a blender and 195 a sub-sample (2 g) of potato was placed in a 50mL Falcon tube and 5 mL of n-hexane 196 was added. The tube was shaken in a vortex for 30 seconds and after that 10 ml 197 bidistilled water, 10 mL acetonitrile, 4 g MgSO4 and 0.5 g NaCl were added and stirred 198 in the vortex for one minute. The suspension was then centrifuged at 2026 RCF 199 (Centronic BL II (Selecta, Spain)) for 5 minutes, the hexane layer (upper phase) was 200 discarded and 1mL of the acetonitrile phase, containing the acrylamide, was transferred 201 to a 2 mL polypropylene tube containing 50 mg PSA and 150 mg MgSO4, and stirred 202 for 30 seconds. The homogenate was centrifuged at 2697 RCF (Labofuge 200 (Heraeus, 203 Germany)) for 1 minute and the supernatant was transferred to a vial for analysis by 204 LC/MS/MS. The vials were amber type with a 1.5 mL of capacity.

The chromatographic analysis was performed with an Agilent 1200 Series HPLC system coupled to an Agilent 6410 triple quadrupole mass spectrometer (Agilent

207 Technologies Inc., CA, USA) with an electrospray type ionization source. The column 208 used in this study was a Zorbax Eclipse XDB C-18 (2.1mmx50mm, 1.8µm). The mobile 209 phase used consisted of 2.5% methanol and 97.5% aqueous formic acid (0.1%) (A) and 210 methanol (B). The elution gradient was as follows: 0-4 min 100% of A; 4.1-6 min 70% 211 A; 6.1 min 100% A, with 2 min post-time to equilibrate the column and the total run 212 time was 8 min. The column oven temperature was set at 30°C, the flow was maintained 213 at 0.2 mL/minute, and the injection volume was 10μ L; after each injection a needle 214 wash was performed.

The electrospray operated in positive ion mode. The conditions used in the ionization source were: 350°C at 12 L/min for the drying gas (N₂), a nebulizer pressure of 40 psi and a capillary voltage of 4000 V. Identification and quantification of acrylamide in the samples was performed using the multiple reaction monitoring (MRM) mode, and the two most abundant ions, m/z 72 > 27 and m/z 72 > 55.2, were studied respectively.

220 Before analysis, the chromatography method was validated according to the directive 221 2002/657/CE. The validation included the determination of linearity, recovery, 222 precision (repeatability and reproducibility), LOD (limit of detection) and LOQ (limit of 223 quantification). The linearity and matrix effect of the analytical procedure were studied 224 using calibration standards prepared in neat solvent and in fortified samples submitted 225 to QuEChERS extraction. The five-point-calibration curves (10, 20, 50, 100, and 200 µg kg⁻¹) in solvent and in fortified raw and fried potatoes were constructed and compared. 226 227 The slope ratios (slope matrix/slope solvent) were < 1 in all cases. This indicated that a 228 matrix effect existed with a suppression of ionization (Cuadros-Rodriguez and others 2003). Therefore, acrylamide content ($\mu g k g^{-1}$) in fried potatoes was quantified from the 229 "fried matrix curve"; whereas acrylamide content ($\mu g k g^{-1}$) in pre-treated samples was 230 231 quantified from the "raw matrix curve". The presence of Maillard reaction products in

fried potato matrices leads to a different MS/MS response than in raw potatoes samplesin which no Maillard reaction products exist (Zhang and others 2011).

The accuracy of both the fried and raw matrix was evaluated through recovery experiments by fortifying an appropriate sample at three different levels (10, 50 and 100

- 236 $\mu g k g^{-1}$), with six replicates at each level (n=6).
- 237 Repeatability was calculated from the analysis of six blank samples fortified at each one

of the three specified levels of fortification (10, 50 and 100 μ g kg⁻¹), and performed by

the same operator on the same day. To evaluate reproducibility the analyses were

240 repeated on three consecutive days by two different operators.

241 The LOD and LOQ of the method were obtained by fortifying samples with acrylamide

at different concentrations. The values were determined as the amount of analyte forwhich signal-to-noise ratios (S/N) were higher than 3 and 10, respectively.

244 2.3.4. Statistical analysis

Statistical analysis of variance (ANOVA) was performed by Statgraphics Centurion to estimate the effect of process variables (reducing sugars content in raw material, type of pre-treatment and frying technology) on the obtained results. Evaluations were based on a 95% significance level.

249

250 **Results and Discussion**

251 Influence of frying technology, pre-treatment and initial reducing sugars content on252 color changes during frying

It is well known that browning reactions induce changes in the crust of fried products. The kinetics of Maillard reaction depends on several factors such as precursor concentrations in raw material, pre-treatments, frying technology and frying variables (De Wilde and others 2005). Additionally, a correlation between acrylamide development and reducing sugars content in raw material has been reported in previousstudies (Williams 2005; De Wilde and others 2005).

259 Statistical analysis showed (Table 1) that frying technology, initial reducing sugars in 260 raw potatoes, and their interaction, had a significant influence on the evolution of 261 CIEL*a*b* parameters with frying time. Moreover, frying technology was the factor 262 which most influenced the evolution of color parameters during frying (higher value of 263 F-ratio), and especially on a^{*}. Pre-treatment was not found to have a significant effect 264 which means that it is possible to apply pre-treatments without affecting the color of fried potatoes. Figures 1, 2 and 3 show the evolution of lightness (L*), a* and b* with 265 266 regard to air and deep-oil frying time, of untreated, control and blanched samples as 267 well as after dipping them in 1 and 2% of citric acid. The authors do not consider it 268 necessary to show the results corresponding to all pre-treatments in Figures 1-3. On one 269 hand, the results showed that the higher the initial reducing sugars content, the faster the 270 rate of browning reactions. Color changes in potato products are the direct consequence 271 of non-enzymatic browning reactions which reducing sugars (i.e. glucose and fructose) 272 participate in (Manzoco and others 2011). On the other hand, frying technology clearly 273 affected the kinetic of color changes. In fact, Maillard reaction was much faster for 274 deep-frying than air-frying. This is due to differences between both technologies in 275 terms of mass and heat transport kinetics, even if the temperature of the external 276 medium (air or oil) was 180 °C in both cases. The thermal properties of oil favor heat 277 transport by convection from the external medium to the potato surface, and lead to a 278 faster frying process (Andrés and others 2012).

For oil-frying, lightness (L*) increased initially but tended to decrease with time resulting in a darkening of the fried potatoes; while it almost remained constant in samples submitted to air-frying (Figure 1). Browning was directly reflected in a gradual

increase of the a* color parameter. As it can be observed in Figure 2, a* values 282 283 gradually increased from negative values to positive ones. Finally, the CIE b* parameter 284 (related to yellow tint when positive) experimented a notable increase during frying, regardless of frying technology (Figure 3). Samples submitted to oil-frying reached 285 higher b* values than air-fried potatoes and the rate of changes of b* and a* was faster 286 287 in fried potatoes with high initial reducing sugars content. The frying time required to 288 achieve positive values of a* in fried potatoes with low initial reducing sugars content 289 was 26 and 34 min for oil and air-frying conditions; while the time at which samples 290 with high initial reducing sugars content was 7 and 20 min in oil and air-frying, respectively. The reference frying times, those at which a* values were lower than 0, 291 292 were 16 and 24 minutes in samples with low reducing sugars content for oil and air-293 frying, respectively; whereas 5 and 16 minutes were required in samples with high 294 reducing sugars content for oil and air-frying, respectively. It is important to point out 295 that the reference time varied depending on each technology and the initial reducing 296 sugars content, but not on the type of additives used for pre-treatment.

297 Validation of the analytical method for acrylamide determination

298 As there is no official methodology described for the analysis of acrylamide, validation 299 of the analytical procedure was carried out as first step in order to ensure the quality of 300 the obtained results. The calibration curves for raw and fried samples were linear in the range 10-200 μ g kg⁻¹, with a correlation coefficient (R²) of 0.9926 and 0.9986, 301 302 respectively. The recoveries, performed by adding known quantities of acrylamide were 303 in the range 97 to 108 % for raw matrix and 98 to 116 % for the fried one. The relative 304 standard deviation for recovery data ranged from 4.4 to 15.5 % and 4.8 to 16.0 %, 305 respectively.

306 Repeatability and reproducibility, expressed as the relative standard deviation, were 0.5-

307 3.5 and 0.5-12.8 % for the raw matrix, whereas for the fried matrix they were 2.6-15.6

308 and 4.1-14.6 %, respectively. All the relative standard deviations are in agreement with

309 the 2002/657EC Directive, which permits up to 20 %. The limit of quantification of the 310 method assayed, in both cases, was 10 μ g kg⁻¹.

The results of validation demonstrate that the method used is accurate and precise, and therefore it can be concluded that this analytical procedure guarantees the quantification of acrylamide in the samples.

314 Influence of frying technology and pre-treatment on reducing sugars content and 315 acrylamide generation

The effectiveness of pre-treatment in initial reducing sugars lixiviation as well as the influence of chemical agents involved in the pre-treatments and the frying technology on acrylamide reduction at reference frying time were also studied. This analysis was only conducted in samples with high initial reducing sugars (0.203±0.005 %), as this condition is the most disadvantageous for acrylamide formation.

Table 2 shows the reducing sugars content of the samples after pre-treatment. The results have been expressed as g of reducing sugars per 100 g of fresh potatoes in order to compare the effect of pre-treatment. For this purpose, the net mass variation occurring under the different experimental conditions (data not shown) was taken into account. The relative variation of initial reducing sugars content (%) taken place during pre-treatment was also calculated.

On one hand, pre-treatment by immersion in different chemical agents, as well as blanching, resulted in a statistically significant loss of the initial reducing sugars of the raw potatoes. It is important to point out that placing the samples in water alone for 60 min (control) resulted only in a 6% reduction, therefore it could be considered that no 331 reduction took place under control conditions; while the presence of a solute in the 332 external immersion medium produced reductions of over 22%, excepting in 1% of 333 NaCl. In fact, the presence of a solute in the immersion medium generates a mild 334 chemical potential gradient acting as a driving force for mass fluxes, leading to an 335 exchange of soluble solutes between the potato tissue and the surrounding solution 336 (Pointing 1973). Concretely, there is an intake of the chemical agent, from the external 337 solution to the potato tissue, at the same time as a partial removal of native hydrosoluble 338 solutes, such as reducing sugars and asparagine, from the liquid phase of the potato to 339 the external solution (Wicklund and others 2006). However, an increase of solute concentration in the external solution did not significantly affect the variation of 340 341 reducing sugars (Table 2); whereas some chemical agents such citric acid, glycine or 342 calcium lactate and sodium chloride at 2% improved the reducing sugars lixiviation. 343 The results also demonstrated the advantage of applying short high-temperature 344 treatments (blanching) instead of long low-temperature ones (control). In this way, 345 blanching (5 min at 85 °C) resulted in a 26% loss of reducing sugars instead of 6% for 346 control conditions (60 min at room temperature). Pedreschi and others (2004) reported 347 similar levels of reduction after blanching potatoes of Tivoli var.; whereas Mestdagh 348 and others (2008a) reported lower values of reduction. During blanching, the alteration 349 of amylaceous tissue takes place resulting in a higher migration of acrylamide 350 precursors (Pedreschi and others 2005).

Previous studies reported that lixiviation of reducing sugars in raw materials and acrylamide generation on frying are linked, since reducing sugars content is one of the main limiting acrylamide precursors in potato products (Amrein and others 2003; De Wilde and others, 2005). In this study, the roles of different chemical agents and frying technologies in inhibiting acrylamide formation were also studied. The acrylamide

content (µg Kg⁻¹) of pretreated deep-oil fried and air-fried potatoes at their respective 356 357 reference frying times (5 min and 16 min in deep-oil frying and air-frying, respectively) 358 is shown in Figure 4. Air-frying resulted in a 77% reduction in acrylamide formation for 359 unpretreated samples in comparison to deep-oil fried ones. Therefore, the application of 360 a pre-treatment with the aim of reducing this toxic compound is not necessary for air-361 frying. The effectiveness of air-frying in limiting acrylamide formation could be related 362 to the higher relative humidity of the product/external medium interphase for air-frying 363 compared to deep-oil frying. Moreover, Gökmen and Palazoglu (2009) reported that a 364 certain amount of acrylamide formed in potatoes during frying is lost through 365 evaporation. In fact, the higher fluxes of water from the core of the product to the 366 surface and finally to the air, linked to the long frying time during air-frying (Andrés 367 and others 2012), prolonged the constant-rate frying step characterized by the saturation 368 of the product surface with water. On the other hand, deep-oil frying mainly occurs at a 369 falling-rate. It is well known that the presence of water on the potato surface prevents 370 acrylamide formation in fried products.

371 Surprisingly, samples pre-treated with 1% of NaCl or Calcium lactate presented higher 372 acrylamide content than the control and the unpretreated air-fried samples. The presence of any of these mono o divalent cations, Ca²⁺ or Na⁺, at the product surface could 373 374 diminish the water activity of the surface and favor acrylamide formation in the fried 375 product. This result revealed a strong interaction between the frying technology and 376 type of pre-treatment as these cations reduced acrylamide formation for deep-oil frying. 377 In addition, pre-treatments with blanching, nicotinic acid, citric acid, glycine at 1% and 378 NaCl at 2% limited acrylamide generation in deep-oil fried potatoes. Zeng and others 379 (2009) previously reported that nicotinic acid was the most effective water soluble 380 vitamin in the inhibition of acrylamide with up to 70% mitigation. Moreover, since no

381 undesirable flavor was found in fried potatoes after treatment, nicotinic acid could be a 382 promising inhibitor of acrylamide formation in food processing. The effect of citric acid 383 (77 and 91% reduction at 1 and 2% of solution concentration, respectively) could be 384 attributed to both an important pH drop and a spatial hindrance which hinder the 385 reaction between acrylamide precursors (Mestdagh and others 2008b). The ability of 386 glycine to reduce the acrylamide content in fried potatoes compared to other amino 387 acids was previously reported in model systems (Bråthen and Knutsen, 2005; Low and 388 others, 2006) and blanched potato crisps (Kim and others 2005). Unexpectedly, a 389 reduction of 80 and 55% was found in this study at 1 and 2% of glycine, respectively. 390 Alternatively, concentrations above 1% of glycine in the soaking medium, i.e. in the 391 pretreated potato, did not result in a higher acrylamide reduction. The effectiveness of 392 glycine, and other free amino acids or proteins, was attributed to the promotion of 393 competitive reactions with asparagine to react with reducing sugars and/or by covalently 394 binding the formed acrylamide through Michael type addition reactions (Mestdagh and others 2008). The effect of mono and divalent cations Na^+ and Ca^{2+} at 2% gave as a 395 396 result significant acrylamide mitigation. A loss of 78 and 68% took place at this 397 concentration with NaCl and calcium lactate, respectively; whereas a reduction of $\approx 20\%$ 398 occurred at 1% with both cations. Mestdagh and others (2008) reported a maximum 399 reduction of 10% and 49% by adding 50 µmol/ g mixture of NaCl and 100 µmol/ g 400 mixture of calcium lactate to a model system. However, Gökmen and Senyuva (2007) found a complete prevention of acrylamide formation by Ca^{2+} , whereas monovalent 401 402 cations, such as Na⁺, almost halved the acrylamide formed in the model system. 403 Calcium lactate and NaCl, as food additives, are widely used as firming and 404 preservative agents in commercial foods and they could be also used by the food 405 industry to control the formation of acrylamide.

406 Finally, a correlation between reducing sugars content at the beginning of frying (Table 407 2) and acrylamide content (Figure 4) at the reference frying time was separately 408 performed for both frying technologies (data not shown). Results showed that reducing 409 sugars content at initial frying time had lack of correlation with acrylamide content $(R^2=0.648$ for deep-oil frying and 0.252 for air-frying). This fact again reflected that 410 411 acrylamide inhibition is a complex mechanism in which not only the amount of the 412 precursors (reducing sugars and asparagine) has a major role but also the interference of 413 additives in Maillard reaction and the kinetics and conditions of frying.

414

415 **Conclusions**

From the results obtained in this study, it could be concluded that the lower the initial reducing sugars content the higher the time required for reaching the typical tonality of fried potatoes. The rate of Maillard reaction during air-frying technology was much lower than for deep oil-frying conditions leading to a drastically acrylamide reduction (about \approx 90%) with compared with conventional frying even in unpretreated samples. This fact permits to affirm that air-frying technology is a promising technology for obtaining healthy fried products.

The application of a pre-treatment became an important step for acrylamide mitigation for deep-oil frying. In this sense, both the extraction efficiency of reducing sugars and the penetration of additives during pre-treatment played a combining role for acrylamide mitigation. Concretely, dipping the potatoes into a solution of nicotinic acid, citric acid, glycine at 1% or NaCl at 2% might be a viable approach for the minimization of acrylamide content. Nevertheless, the sensory repercussion of any strategy to reduce acrylamide generation should be evaluated before application.

431 Acknowledgments

- 432 Authors would like to thank Generalitat Valenciana (GV/2012/072) for the financial433 support given to this investigation.
- 434

435 Author Contributions

- 436 M. Sansano collected experimental data and drafted the manuscript
- 437 M. Juan-Borrás and I. Escriche performed method validation for LC/MS/MS
- 438 acrylamide analysis
- 439 A. Andrés planned the study and interprets the results
- 440 A. Heredia planned the study, interprets the results and draft the manuscript
- 441

442 **References**

- 443 Al-Tasher F. 2011. Analysis of Acrylamide in French Fries using Agilent sampliQ
- 444 QuEChERS AOAC kit and LC/MS/MS. Agilent Technologies. Available from :
- 445 http://www.chem.agilent.com/Library/applications/5990-5940EN.pdf
- 446 Amrein TM, Bachmann S, Noti A, Biedermann M, Barbosa MF, Biedermann- Brem S,
- 447 and others. 2003. Potential of acrylamide formation, sugars, and free asparagine in
- 448 potatoes: A comparison of cultivars and farming systems. J Agric Food Chem 51:
 449 5556–5560.
- 450 Andrés A, Arguelles A, Castelló L, Heredia A. 2012. Mass transfer and volume changes
- 451 in french fries during air frying. Food Bioprocess Technol 6(8): 1917-1924.
- 452 Anese M, Bortolomeazzi R, Manzocco L, Manzano M, Giusto C, Nicoli MC. 2009.
- 453 Effect of chemical and biological dipping on acrylamide formation and sensory
- 454 properties in deep-fried potatoes. Food Research International, 42(1): 142-147.

- Bartkiene E, Jakobsone I, Joudeikiene G, Vidmantiene D, Pugrtkevics V. 2012. Study
 on the reduction of acrylamide in mixed rye bread by fermentation with bacteriocinlike inhibitory substances producing lactic acid bacteria in combination
 with *Aspergillus niger glucoamylase*. Food Control 30: 35-40.
- Blank A. 2005. Current status of acrylamide research in food: Measurement, safety
 assessment, and formation. Annual NY Academy Science 1043: 30-40.
- Bråthen E, Knutsen SH. 2005. Effect of temperature and time on the formation of
 acrylamide in starch-based and cereal model systems, flat breads and bread. Food
 Chem 92(4): 693-700.
- 464 Ciesarova Z, Kiss E, Boegl P. 2006. Impact of L-asparaginase on acrylamide content in
 465 potato products. Journal of Food and Nutrition Research, 45(4): 141-146.
- 466 Cuadros-Rodríguez L, García-Campaña AM., Almansa-López E, Egea-González F,
- 467 Castro Cano ML, Garrido Frenich A, Martínez-Vidal JL. 2003. Correction function
 468 on biased results due to matrix effects: Application to the routine analysis of
 469 pesticide residues. Anal. Chim. Acta 478(2): 81-301.
- 470 De Wilde T, De Meulenaer B, Mestdagh F, Govaert Y, Vandeburie S, Ooghe W and
- 471 others. 2005. Influence of storage practices on acrylamide formation during potato
- 472 frying. J. Agric. Food. Chem. 53: 6550–6557.
- 473 Dueik V, Moreno MC, Bouchon P. 2012. Microstructural approach to understand oil
 474 absorption during vacuum and atmospheric frying. J. Food Eng. 111: 528-536.
- 475 EFSA 2010. Results on acrylamide levels in food from monitoring year 2008. EFSA
 476 Journal 8(5): 1599.
- 477 Gökmen V, Palazoglu TK. 2009. Measurement of evaporated acrylamide during frying
 478 of potatoes: Effect of frying conditions and surface area-to-volume ratio. J. Food
 479 Eng. 93: 172-176.

- 480 Gökmen V, Senyuva HZ. 2007. Acrylamide formation is prevented by divalent cations
 481 during the Maillard reaction. Food Chem 103: 196–203.
- 482 Granvogl M, Jezussek M, Koehler P, Schieberle P. 2004. Quantitation of 3483 aminopropionamide in potatoes—a minor but potent precursor in acrylamide
 484 formation. J. Agric. Food. Chem. 52: 4751–4757.
- Haase NU, Matthaeus B, Vosmann K. 2003, Acrylamide formation in foodstuffs
 minimizing strategies for potato crisps. Deutsche Lebensm. Rund 99: 87–90.
- 487 Kumar D, Singh BP, Kumar P. 2004. An overview of the factors affecting sugar
 488 contents of potatoes. Ann. Appl. Biol 145: 247-256.
- 489 Kim CT., Hwang ES, Lee HJ. 2005. Reducing acrylamide in fried snack products by
 490 adding amino acids. J. Food Sci. 70: C354-358.
- 491 Low MY, Koutsidis G, Parker JK, Elmore JS, Dodson AT, Mottram DS. 2006. Effect of
- 492 citric acid and glycine addition on acrylamide and flavour in a potato model system.
- 493 J. Agric. Food. Chem 54: 5976–5983.
- 494 Manzocco L, Calligaris S, Mastrocola D, Nicoli MC, Lerici CR. 2001. Review of
- 495 nonenzymatic browning and antioxidant capacity in processed foods. Trends Food
 496 Sci. Technol. 11: 340–346.
- 497 Mastovska K, Lehotay ST. 2006. Rapid sample preparation method for LC-MS/MS or
- 498 GC-MS analysis of acrylamide in various food matrices. J. Agric. Food. Chem
 499 54(19): 7001 -7008.
- 500 Mestdagh F, De Wilde T, Fraselle S, Govaert, Y, Ooghe W, Degroodt JM, Verhé R,
- 501 Van Peteghem C, De Meulenaer B. 2008a. Optimization of the blanching process to
- reduce acrylamide in fried potatoes. LWT Food Sci. Technol 41: 1648-1654.

- 503 Mestdagh F, Maertens J, Cucu K, Delporte T, Van Peteghem C, De Meulenaer B
- 504 2008b. Impact of additives to lower the formation of acrylamide in a potato model
- 505 system through pH reduction and other mechanisms. *Food Chem 107(1)*: 26-31.
- 506 Miller GL. 1959. Use of dinitrosalicylic acid reagent for determination of reducing 507 sugar. Anal. Chem., 31(3): 426-428.
- 508 Ngadi MO, Wang Y, Adedeji AA, Raghavan GSV. 2009. Effect of microwave
- 509 pretreatment on mass transfer during deep-fat frying of chicken nugget. LWT Food
- 510 Sci. Technol, 4: 438–440
- 511 Pedreschi F, Kaack K, Granby K. 2004. Reduction of acrylamide formation in potato
 512 slices during frying. LWT Food Sci. Technol *37 (6):* 679-685.
- 513 Pedreschi F, Moyano P, Kaack K, Granby K. 2005. Colour changes and acrylamide
- 514 formation in fried potato slices. Food Res. Int *38:* 1-9.
- 515 Pedreschi F, Moyano P. 2005. Effect of pre-drying on texture and oil uptake of potato
 516 chips. LWT Food Sci. Technol 38(6): 599-604.
- 517 Pedreschi F, Mariotti S, Granby K, Risum J. 2011. Acrylamide reduction in potato chips
- 518 by using commercial asparaginase in combination with conventional blanching.
- 519 LWT Food Sci. Technol 44: 1473-1476.
- 520 Pointing JD. 1973. Osmotic dehydration of fruits: Recent modifications and
 521 applications. Process Biochem 8(12): 12–22.
- 522 Rosén J, Hellenäs KE. 2002. Analysis of acrylamide in cooked foods by liquid
 523 chromatography tandem mass spectrometry. Analyst 127, 880-882.
- 524 Stadler RH, Scholz, G. 2004. Acrylamide: an update on current knowledge in analysis,
- levels in food, mechanisms of formation, and potential strategies of control.
 Nutrition Reviews 62: 449–467.

- 527 Troncoso E, Pedreschi F. 2009. Modeling water loss and oil uptake during vacuum
 528 frying of pre-treated potato slices. LWT Food Sci. Technol 42(6), 1164–1173.
- Tuta S, Palazoğlu TK, Gökmen V. 2010. Effect of microwave pre-thawing of frozen
 potato strips on acrylamide level and quality of French fries. J. Food Eng. 97: 261266.
- 532 Wicklund T, Østlie H, Lothe O, Halvor Knutsen S, Bråthen E, Kita A. 2006.
- Acrylamide in potato crisp—the effect of raw material and processing. LWT Food
 Science and Technology, 39(5): 571-575
- Williams, JSE. 2005. Influence of variety and processing conditions on acrylamide
 levels in fried potato crisps. Food Chem 90: 875-881.
- 537 Yaylayan, VA, Winorowski A, Perez Locas C. 2003. Why asparagine needs
 538 carbohydrates to generate acrylamide. J. Agric. Food. Chem 51: 1753-1757.
- 539 Zeng X, Ka-Wing Cheng KW, Jiang Y, Lin ZX, Shi JJ, Oud S, Chen F, Wang M. 2009.
- 540 Inhibition of acrylamide formation by vitamins in model reactions and fried potato541 strips. Food Chemistry Journal, 116: 34-39.
- 542 Zhang Y, Ren Y, Jiao J, Li D. 2011. Ultra High-Performance Liquid Chromatography-
- 543 Tandem Mass Spectrometry for Simultaneous Analysis of Asparagine, Sugars and
- 544 Acrylamide in Maillard Reactions. Anal. Chem. 83: 3297-3304.
- 545 Zyzak DV, Sanders RA, Stojanovic M, Tallmadge DH, Eberhart BL, Ewald DK,
- 546 Gruber DC, Morsch TR, Strothers MA, Rizzi GP, Villagran MD. 2003. Acrylamide
- 547 formation mechanism in heated foods. Journal of Agricultural and Food Chemistry,
- 548 51: 4782-4787.

549

550

Table 1. Values of F-ratio and level of significance from ANOVA multifactor of the influence of the main effects (pre-treatment, frying technique and initial reducing sugars) on the CIEL*a*b* changes along frying.

		F-ratio	
Main effects	L^*	a*	b*
A: Pre-treatment	1.77 NS	1.60NS	1.76NS
B: Frying Technique	19.61**	50.09**	192.47**
C: Initial Reducing sugars	4.29*	7.17**	81.36**
Interactions			
AB	1.42NS	1.64NS	3.99**
BC	3.80NS	10.45**	35.32**

** Statistical significance \geq 99% (p-value \leq 0.01); * Statistical significance \geq 95% (p-value \leq 0.05); NS (not statistical significance, p-value > 0.05)

Pre-treatment	Reducing sugars content (g/100g fresh potato)	Variation of initial Reducing sugars (%)
Raw potatoes	0.203(0.005)d	
Control	0.20(0.03)d	-6.54(1.03)
Blanching	0.15(0.03)bc	-26(5)
Nicotinic acid 1%	0.146(0.016)bc	-31(6)
Nicotinic acid 2%	0.156(0.009)bc	-23(5)
Citric acid 1%	0.133(0.013)abc	-35(6)
Citric acid 2%	0.1237(0.0112)abc	-39(6)
Glycine 1%	0.13(0.02)bc	-39(5)
Glycine 2%	0.118(0.013)ab	-42(6)
NaCl 1%	0.21(0.02)d	1.3(1.4)
NaCl 2%	0.097(0.015)a	-55(5)
Calcium lactate 1%	0.158(0.006)c	-22(3)
Calcium lactate 2%	0.130(0.005)abc	-36(2)

Table 2. Reducing sugar content (g/ 100 g fresh potato) of the samples after pretreatments and variation of initial reducing sugars (%) as a consequence of pretreatments.

 abcd different letters indicate differences between homogeneous groups at a 95% of significance level (p-value ≤ 0.05))

Mean (standard deviation)

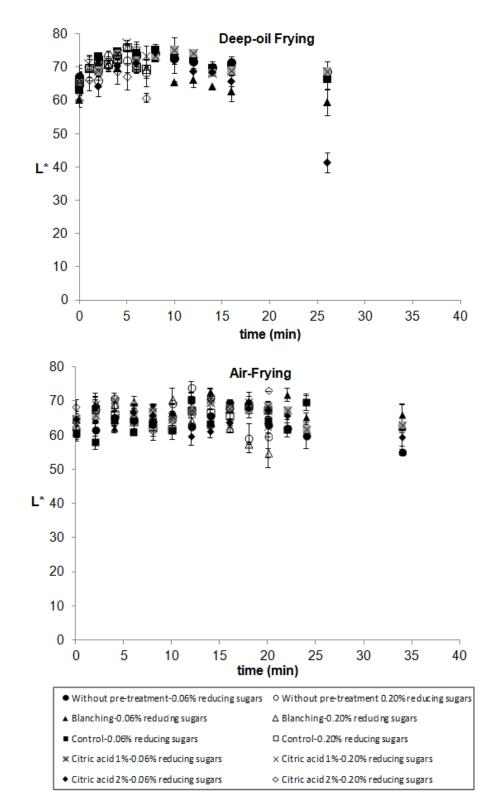




Figure 1. Evolution of lightness (L*) along deep-oil and air-frying of unpretreated (without any pre-treatment), control (60 min at room temperature in distilled water), blanched and dipped in citric acid at 1 and 2% samples with low and high-medium initial reducing sugars content in raw potatoes.

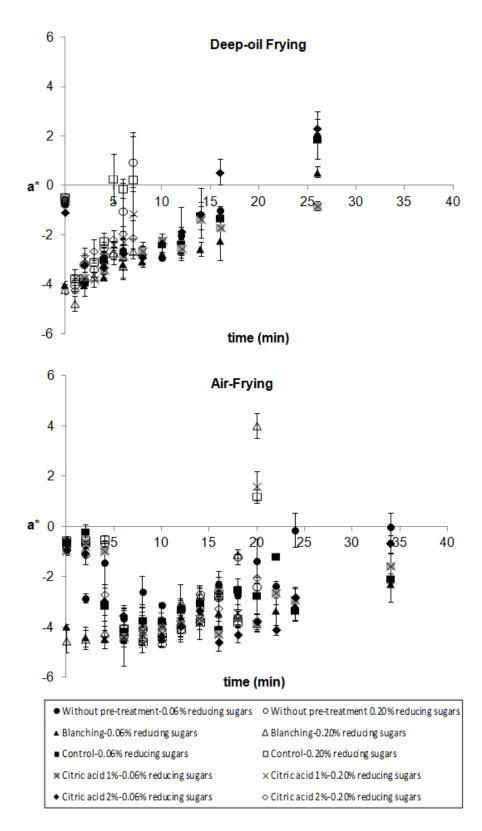




Figure 2. Evolution of a* colorimetric parameter along deep-oil and air-frying of unpretreated (without any pre-treatment), control (60 min at room temperature in distilled water), blanched and dipped in citric acid at 1 and 2% samples with low and medium-high initial reducing sugars content in raw potatoes.

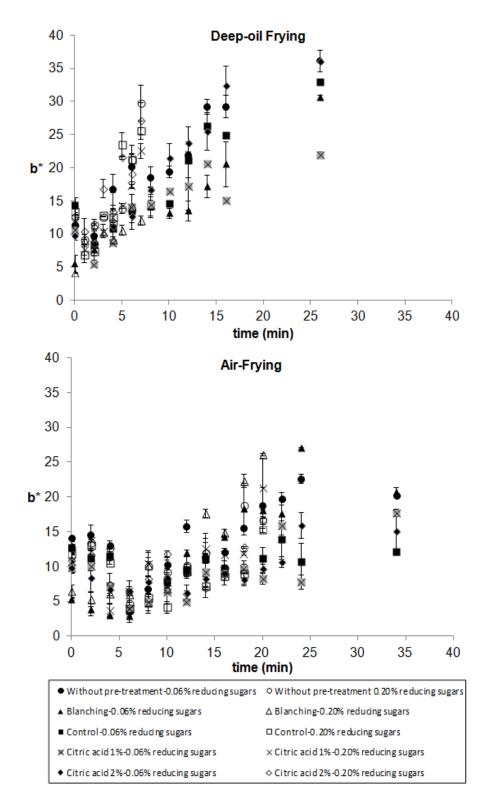




Figure 3. Evolution of b* colorimetric parameter along deep-oil and air-frying of unpretreated (without any pre-treatment), control (60 min at room temperature in distilled water), blanched and dipped in citric acid at 1 and 2% samples with low and medium-high initial reducing sugars content in raw potatoes.

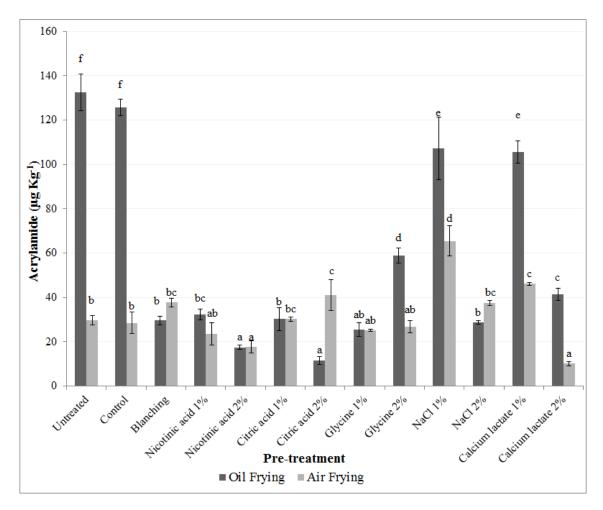


Figure 4. Acrylamide content (µg kg⁻¹) of fried potatoes submitted to the different
studied pre-treatments and at the reference frying time of deep-oil frying and air-frying.
These values correspond to fried potatoes with medium-high initial reducing sugars
content in raw potatoes.