Document downloaded from:

http://hdl.handle.net/10251/70547

This paper must be cited as:

García Fayos, B.; Arnal Arnal, JM.; Sancho Fernández, MP. (2015). Alternatives to the use of synthetic organic coagulant aids in drinking water treatment: improvements in the application of the crude extract of Moringa oleifera seed. Desalination and Water Treatment. 55(13):3635-3645. doi:10.1080/19443994.2014.939487.



The final publication is available at http://dx.doi.org/10.1080/19443994.2014.939487

Copyright Taylor & Francis

Additional Information

Alternatives to the use of synthetic organic coagulant-aids in drinking water treatment: improvements in the application of the crude extract of Moringa oleifera seed

B. García-Fayos^{1*}, J.M. Arnal¹, L. Monforte-Monleon², M. Sancho¹

¹ISIRYM research institute. Universitat Politècnica de València. Camino de Vera s/n. 46022 Valencia (Spain). Phone: 0034963879633. Fax: 0034963877639. e-mail: beagarfa@iqn.upv.es ²Aguas de Valencia (AVSA). Valencia. Spain

Abstract:

Drinking water treatment is a process based on multiple stages that has as main objective to provide water safe enough to be consumed by humans. Coagulation-flocculation is used to remove colloidal and suspended solids. This process improves the performance of subsequent stages (as sedimentation or filtration) as well as the water quality with a desired end-use. For many years, inorganic and organic synthetic polyelectrolytes have been used in coagulationflocculation processes. However, its use has been deeply studied recently to determine the potential impact of residual concentration of these substances over human health and the environment. Strict regulations limit the concentration of free residual monomer after the addition of Polyacrylamide (PAM) in drinking water treatment and study the effect of the interaction of the residues with disinfection products. Therefore, in the last years there has been a resurgence of interest to use natural materials with the same performance that synthetic, but with lower hazard for the environment and humans. This work studies the use of the flocculant extracted from *Moringa oleifera* seed, in combination with Polyaluminum Chloride (PAC). The performance is compared with the combination PAC-PAM in terms of coagulant activity and physical-chemical quality of the water treated. Jar test were carried out using two types of natural water (with presence of bentonites) and different combinations of coagulant and flocculants. Results show that coagulant activity of PAC-Moringa combination is comparable with the results obtained with PAC-PAM, reducing initial turbidity up to 90% in all the tests. With regard to physical-chemical quality of the treated water, PAC-Moringa produces values under the drinking water quality standards for all the parameters analyzed. It is remarkable the decrease of 50% in the trihalomethanes formation potential rate shown for PAC-Moringa combination, observed when treating natural water with presence of bentonites. Therefore, the results obtain in this work encourage the use of Moringa oleifera extract as a natural, low cost, effective and low toxicity alternative to the use of synthetic organic polyelectrolytes as polyacrylamide for drinking water treatment.

Keywords: organic polyelectrolites, Moringa, drinking water treatment, coagulation, coagulant-aids

1. Introduction

Water purification is a comprehensive process based on multiple stages that has the purpose of obtaining an effluent with suitable quality for human consumption. The number and sequence of stages depend on the quality and quantity of the effluent to be treated, on the effluent to obtain, as well as its end use. Figure 1 shows a scheme of a general sequence of water purification.

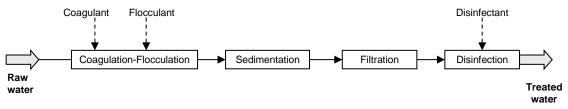


Figure 1. General scheme of drinking water treatment

The raw surface water may contain large amount of natural matter in suspension such as clays, silica, micro-organisms or algae that can settle or not, depending on their size. The matter in solution or in colloidal form (less than 10^{-4} mm size) usually forms dispersions/suspensions that do not settle and cannot be effectively treated by filtration. Such effluents require therefore a preliminary treatment for destabilizing the colloidal particles and for inducing them to aggregate in the form of flocs or larger particulates, prior to their separation. This treatment is known as flocculation.

The performance of this stage has a direct influence on the performance of subsequent stages such as sedimentation or filtration, which have an effect on the quality of the final effluent.

1.1 Coagulation and flocculation

Coagulation is the physical-chemical process of neutralization of the surface charge of suspension particles present in the raw water, with the aim to reduce the forces of separation between them, destabilizing them and facilitating their agglomeration. The main coagulants, used alone or in combination, are the following:

- inorganic coagulants such as simple aluminum salts (alumina sulfate or sodium aluminate) or polymerized salts (aluminum polychloride), iron salts (ferric sulphate or ferric chloride) or lime (Van Benchosten et al., 1990; Najm et al., 1998);
- natural organic coagulants, which can be cationic such as chitosan or starch, anionic as sulfated polysaccharides, or non-ionic such as some starch derivatives, cellulose derivatives or gelatin (Bolto, 1995);
- synthetic organic coagulants, being polyacrylamide one of the most commonly used.

Flocculation refers to the agglomeration of coagulated particles in flocs. Once colloids are destabilized, a smooth blend of particles is done to increase the rate of encounter or collisions between them. This stage should not break or disrupt pre-formed aggregates, but increase their size and facilitate their sedimentation or subsequent removal. Flocculants can be organic or inorganic, such as clay (bentonite), salts of calcium carbonate or activated carbon, alginates, starches, gums, pectins, or xanthates, among others.

1.2 Use of coagulants and flocculants: advantages and drawbacks

Inorganic coagulants have been traditionally used for their effectiveness. Currently, aluminum polibases, also known as polyaluminium chloride (PAC), are often used since they provide a lower concentration of residual aluminum in treated water. This point is very important in the treatment of drinking water, as there is some evidence about the relationship between high levels of residual aluminum in treated water with certain diseases such as Alzheimer's disease (Crapper et al., 1973; Alfrey et al., 1976; Crapper et al., 1980; Davidson et al., 1982; Gardner et al., 1991; Jekel, 1991; Rondeau et al., 2000 and 2001; Gauthier, 2000).

Organic polyelectrolytes have been widely used in the process of coagulationflocculation in the last 40 years (Kawamura, 1976). In comparison with the use of metal salts they show some advantages: lower doses of coagulant, easier settling and consistency of the flocs (Faust and Aly, 1983), lower volume of sludge, smaller increase of the ionic charge of the treated water, lower level of aluminum in treated water and costs reduction by 25-30%.

However, their use is increasingly most questioned due to:

- environmental problems (Christopher et al., 1995; Kaggwa et al., 2001), primarily for the generation of toxic sludge that cannot be used in agriculture;
- connection with cancer (Dearfield et al., 1964; McCollister et al., 1964; Mallevialle et al., 1984). Acrylamide, in particular, is classified as CMR substance (Carcinogenic, Mutagenic or Toxic for Reproduction) by health authorities.

In fact, some reports linked the presence of waste monomers from the use of organic polymers (especially the cationic ones), with possible toxic effects to humans and the environment (Bolto et al., 2007; WHO, 2008).

Within organic polyelectrolytes, anionic and non-ionic polymers have lower toxicity, in comparison with the cationic ones, especially for aquatic organisms, either flora or fauna (Hamilton et al., 1994). In fact, some countries such as Japan or Switzerland forbade the use of organic polyelectrolyte in the treatment of drinking water (Letterman et al., 1990), and others such as Germany and France have established strict limits for using organic polyelectrolytes due to their potential toxicity and their high impact on aquatic organisms such as fish or algae (Bolto et al., 2007).

On the other hand, since monomers are more toxic than polymers (Criddle, 1990), strict regulations have been adopted in terms of free monomer present in treated water, especially with products derived from acrylamide.

According to current legislation in Spain, to ensure that the monomer concentration is less than 0.1 mg/L in treated water (RD 140/2003), PAM dosages must be in the range of 0.2 to 0.5 mg/L. The central value of this range (0.3 ppm) is usually taken as the reference dose of PAM so guarantees an adequate operation of coagulation-flocculation stage avoiding monomer concentrations higher than those required.

For drinking water production, the NSF (*National Sanitation Foundation*) of USA has recommended a maximum dose for the most commonly used commercial polymers, not exceeding 50 mg/L for the p-DADMAC and 1 mg/L for any type of polyacrylamide

(California Department of Public Health, 2006; US - EPA 2007). It has also been studied the interaction of the polymer remaining in the water and its reaction with components of water, which causes the formation of trihalomethanes (THMs) (Bolto, 2007; Hebert et al., 2010) or the disinfection by-products (Gerecke and Sedlak, 2003; Charrois et al., 2004; Bolto, 2007).

1.3. Potential of natural coagulants

Natural coagulants have been traditionally used to remove turbidity of the water in the domestic environment (Jahn, 1984; Jahn, 1986; Dorea, 2006). Natural coagulants are water soluble substances, coming from vegetable or animal materials (Kawuamura, 1991; Lee et al., 1995; Ganjidoust et al., 1997; Broekaert et al., 1997), that act similarly to synthetic coagulants, aggregating particles of small size, present in the suspension of the raw water, facilitating its sedimentation and reducing water initial turbidity.

Some of the most commonly used natural coagulants are chitosan, modified starch or sodium alginate. Within natural coagulants, the primary vegetable coagulant most studied nowadays due to its great potential is *Moringa oleifera* seed. It has a high-efficiency as primary natural coagulant, achieving a high reduction of turbidity (between 92-99%) (Jahn, 1988; Muyibi et al., 1995), and producing lower sewage sludge than that produced by aluminum sulfate (Ndabigengesere et al., 1995).

The main drawback of *Moringa oleifera* and other natural coagulants is a consequence of being added to water as powdered seeds. As a result of this, they cause a significant increase of the organic load of water (up to 90%) due to the organic substances coming from seeds that do not act as flocculating agents (Jahn, 1988; Ndabigengesere et al., 1995; Okuda et al., 2001). This fact prevents storing treated water for more than 24-48 hours (Jahn, 1988). In fact, some research about *Moringa* is focused on the purification of the active compound by simple methods (Ghebremichael et al., 2005; Sanchez-Martin et al., 2010), in order to avoid such inconvenience.

However, they are very interesting compounds because of low cost, natural origin and less impact on the environment and the human being. These advantages have resulted in increasing research on them. This paper studies the application of the coagulant extracted from *Moringa oleifera* in natural water, comparing its effectiveness and the physical-chemical quality of the treated water with that obtained using PAC as coagulant and PAC/PAM as coagulant-flocculant. Two types of raw water, with and without presence of bentonite, have been used.

2. Materials and methods

2.1. Coagulant preparation

2.1.1 PAC coagulant preparation

Aluminium polychloride (PAC) used in this work is the commercial product called PAX XL-63 (KEMIRA). It is diluted at 1% (w/v) in tap water for use in the jar test. The solution must be prepared again after 24 hours.

2.1.2. Moringa oleifera crude extract preparation

Moringa oleifera seeds (MO) were collected from the surroundings of Ressano Garcia (Mozambique). Pods and shells were removed manually, and the kernels were ground in a domestic blender (Elma) and sieved through a 600 μ m stainless steel sieve. Approximately 50 g of *Moringa oleifera* crushed seeds were fed to a lab-scale Soxhlet extractor fitted in a 500 mL round bottom flask with 350 mL of solvent (ethanol, Panreac SA). Extraction time was 6 hours, and 20 cycles were performed. A protein extract was prepared with defatted seeds and local tap water in a 5% (w/v) suspension, which was mixed with a magnetic stirrer for 60 minutes and left to settle for 20 minutes. The *Moringa oleifera* crude extract was then filtered through a 0.45 μ m cellulose acetate filter (Spartan 30 B, VWR International).

2.1.3. PAM preparation

In the case of polyacrylamide, the commercial product is the CROSEFLOC A-200 supplied by KEMIRA. Solutions of 1 mg/mL with tap water were used. The useful life of the solution is 24 hours, after which a new dilution is prepared.

2.2. Coagulant activity test

Jar tests were carried out in 1 L beakers to determine the effective dosage of coagulant or coagulant-flocculant that is able to reduce the turbidity of the sample. Conditions for Jar test are specified in Table 1.

	High stirring speed/time	Speed reduction	Flocculant addition	High speed/time	Low stirring speed/time	Settling time
Coagulant	250 rpm/	40 rpm	No	250 rpm/	40 rpm/	15 min
test	1 min	40 ipin	1 min	15 min	15 11111	
Coagulant +	250 rpm/	40 rpm	Yes	250 rpm/	40 rpm/	15 min
flocculant test	1 min	40 Ipili	105	1 min	15 min	15 11111

Table 1. Jar test conditions

After settling time, supernatant was collected from each beaker, and the turbidity was measured by using a D 112 turbidimeter (DINKO Instruments).

The residual turbidity was used as a basis for comparing the coagulant activity (in percentage), calculated with equation 1:

Coagulant activity (%) =
$$\frac{\text{(Initial turbidity-Residual turbidity)}}{\text{Initial turbidity}} \cdot 100$$
(1)

Each test series includes a control or blank corresponding to a sample of water without addition of coagulant or flocculant, but perform with the same conditions of agitation and settling to samples containing coagulant.

Jar tests were performed using two types of water:

- Type 1: natural water of low turbidity collected from Turia River, which supplies water to the water treatment plant "La Presa" located in Manises (Valencia).
- Type 2: natural water of medium turbidity, collected from the vicinity of the River Turia which contains natural bentonite in a concentration range between 200 300 mg/L.

2.3. Physical-chemical analysis of water samples

Once each test is performed, a sample of supernatant is taken for analyzing the main physicochemical characteristics of the blank and of each of the tested samples. The results obtained are compared with the limit established in Spanish RD 140/2003 legislation that sets the guidelines for drinking water.

3. Results and discussion

3.1. Results of Jar test for type 1 water

Firstly, the results of Jar test made with raw water from the River Turia (type 1 water) are shown. These results show the curves of settling expressed as coagulant activity versus the concentration of coagulant or coagulant-flocculant used.

3.1.1. Results with PAC

Figure 2 shows the results obtained with the coagulant PAC. It can be observed the low turbidity of raw water in all samples, with values lower than 6 NTU.

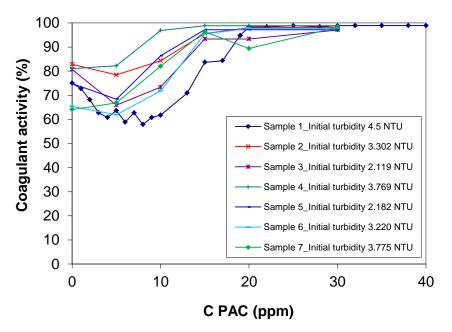


Figure 2. Results of Jar test using PAC as coagulant with type 1 water

In all the tests, the settling rate is above 85% for doses of PAC of 15 ppm and 93% for the doses of PAC of 20 ppm. The turbidity value obtained for this concentration is nearly the same than the one of distilled water and less than 1 NTU (the limit set by RD 140/2003 for drinking water).

3.1.2. Results with PAC-MO

Figure 3 shows the results obtained with the coagulant PAC and *Moringa* as coadjuvant. The best results according to the results of Figure 2 have been selected, i.e. those obtained with 15 to 20 ppm of PAC.

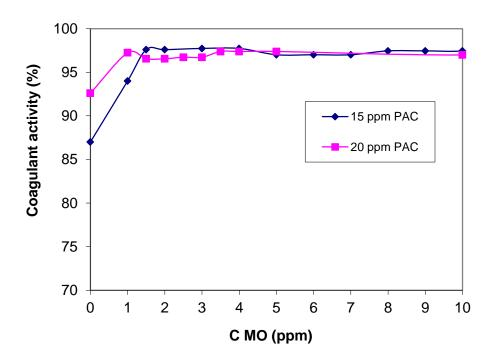


Figure 3. Results of Jar test using PAC and Moringa in type 1 water

It is observed that the coagulant activity is above 85% in all cases. This activity is not significantly increased with the addition of *Moringa*. Furthermore, significant differences in the coagulant activity are not appreciated with concentrations of PAC-MO of 15 ppm and 20 ppm.

On the other hand, it might be said that in waters with very low initial turbidity (as those tested), the effect of the addition of *Moringa* does not show an improvement in turbidity removal. However, it is observed an improvement in the size of the flocs, which are larger as the concentration of *Moringa* increases.

3.1.3. Results with PAC-PAM

Figure 4 shows the results obtained with the coagulant PAC and the coadjuvant PAM. The figure shows that the percentage of coagulant activity increases by increasing the concentration of PAC, resulting in values higher than 70% in all cases. The highest value (99.8%) is obtained for PAC concentration of 20 ppm.

As it happened in the case of the MO, the addition of PAM does not show an improvement of the coagulant activity with the addition of PAC alone, since the initial turbidity of the water is very low. But there is an increase in the size of the observed flocs.

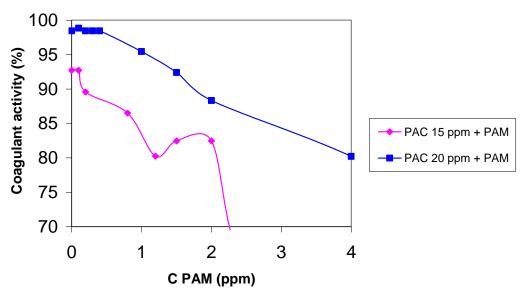


Figure 4. Results of Jar test using PAC and PAM in type 1water

3.2. Physical-chemical quality of treated water from type 1 water tests

Table 2 shows the results of the physicochemical analysis of samples selected from the Jar test with type 1 water:

- In the case of PAC, concentrations of 15 and 20 ppm have been selected since they are those that have provided the highest values of coagulant activity.
- In the case of the combination of PAC-PAM, 20 ppm of PAC and 0.3 ppm of PAM have been selected, as they showed higher percentages of coagulant activity and larger size of the flocs.
- In the case of the combination of PAC-MO, 15 and 20 ppm of PAC have been selected. Concentrations of MO were: 5-10 ppm for 15 ppm of PAC, and 3 and 8 ppm for 20 ppm of PAC. These MO concentrations were selected in order to observe the effect of the addition of various concentrations of this extract on the quality of the treated water.

As it can be seen in Table 2, the results obtained for all parameters measured in this physical-chemical analysis are below the legal limit established according to the RD 140/2003, except for the case of the THMs formation potential, which is not met for any of the samples (including blank).

In greater detail, it is observed that:

- For all samples treated with coadjuvant turbidity, pH, conductivity, nitrites and ammonia have similar values to the blank and are below the limit established by the RD 140/2003.

- Oxidability to permanganate and absorbance at 254 nm of the water treated with *Moringa* are below the limit established by RD 140/2003, but they are higher than the values of the same parameters for blank and above the values obtained in the water treated with PAC-PAM. This would be indicative of the organic content of the water, which logically increases as a consequence of the addition of *Moringa* extract. This trend is observed in four of the samples treated with *Moringa*, but it is much less relevant in the case of 20 ppm of PAC with 0.3 ppm of MO.
- In all samples treated with MO, THMs formation potential is increased in comparison to blank. The samples treated with PAM or with PAC alone show values below those of blank, but in all cases above the limit established by RD 140/2003.
- For residual aluminum, it can be seen that samples treated with *Moringa* show values of this parameter below the ones of the samples treated with coagulant.

Concentration (ppm)									
PAC	0	15	20	20	15	15	20	20	Limit RD
Coad.	0	0	0	0.3	5	10	3	8	140/2003
Coud.	Ŭ	0	0	PAM	MO	MO	MO	MO	110/2005
Turbidity	5.53	0.9	0.35	0.45	0.54	0.44	0.43	0.5	1
(NTU)	5.55	0.9	0.55	0.45	0.54	0.11	0.45	0.5	1
Color	2.6	2.4	1.7	1.8	3.2	3.2	3	4.3	15
(mg/L Pt-Co)	2.0	2.4	1.7	1.0	5.2	5.2	5	4.5	15
pH	8.5	8.2	8.2	8.2	8.3	8.2	8.2	8.2	6.5-9.5
Conductivity	999	985	988	980	1007	1001	992	995	2500
(µS/cm)	,,,,	700	700	700	1007	1001	<i>,,,</i>	,,,,,,,,,,,,,,,,,,,,,,,,,,,,,,,,,,,,,,,	
KMnO ₄									
Oxidability	< 0.2	< 0.2	< 0.2	< 0.2	1.3	1	0.3	1	5
$(mg O_2/L)$									
Nitrites	0.01	0.01	0.01	0.01	0.02	0.02	0.01	0.01	0.1
(mg/L)									~~
Amonium	0.1	0.1	0.1	0.1	0.1	0.2	0.1	0.1	0.5
(mg NH ₄ /L)									
Aluminium	<25	142	152	138	124	120	138	162	200
(µg/L)		1.2	102	100	12.	120	100	102	
Absorbance	0.024	0.029	0.022	0.023	0.037	0.040	0.026	0.052	
at 254 nm	0.02+	0.02)	0.022	0.025	0.007	0.010	0.020	0.052	
THMs (µg/L)	138	117	107	118	210	294	157	290	100

 Table 2. Physical-chemical quality of treated water (type 1)

According to the results obtained for the raw natural water type 1 it can be concluded that:

- The optimum concentration of PAC to treat low turbidity (less than 6 NTU) water is 20 ppm. This concentration results in values of turbidity similar to those of distilled water.
- The effect of coadjuvant in the decrease of water turbidity is practically insignificant. This difficulty is increased by the low turbidity of the water and the natural sedimentation that occurs over time in the original samples. As a consequence of this, the optimal dosage of coadjuvant to low turbidity water cannot be found.
- Concerning the physical-chemical quality of the treated water, it can be stated that the addition of coadjuvants (PAM and MO) does not alter the pH, conductivity, nitrites and ammonia of the water. PAM decreases the THMs formation potential by 15%, as well as the absorbance at 254 nm and the oxidability to permanganate. Whereas, *Moringa* increases all these parameters, but they are in any case below the limit established by RD 140/2003, with the exception of THMs formation potential. THMs formation potential is over the limit established by RD 140/2003 for all the tested samples, including the blank.
- The increase of absorbance at 254 nm and oxidability to permanganate observed for samples treated with *Moringa* is due to the contribution of organic matter of the extract.
- For residual aluminium, it can be seen that the samples treated with *Moringa* show values of this parameter lower than the samples treated with coagulant (PAC) and similar to those treated with PAC and PAM.

3.3. Results of Jar test for type 2 water

Results of the Jar test carried out with raw water type 2 are shown following. Results show the curves of settling expressed as coagulant activity versus the concentration of coagulant or coagulant and coadjuvant used.

3.3.1. Results with PAC

Figure 5 shows the Jar test results for type 1 and type 2 raw water, using PAC as coagulant. First of all, it can be seen that type 2 water has a higher initial turbidity value, which is close to 14 NTU (in comparison of 2 NTU of type 1 raw water). This allows to more easily observing the effect of coadjuvant in flocs as well as in the turbidity of treated water.

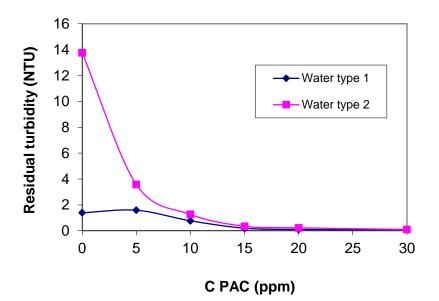


Figure 5. Results for Jar test with water type 1 and water type 2

Furthermore, it can be observed that the optimal concentrations of PAC coagulant to achieve residual values below 1 NTU (limit set by RD 140/2003) must be higher than 15 ppm in both cases (water type 1 and type 2).

3.3.2. Results with PAC-PAM

Figure 6 shows the results obtained for the Jar test using PAC as coagulant and PAM as coadjuvant. Different concentrations of PAM were tested (results not shown). The best results were obtained for concentrations of this coadjuvant of 0.3 ppm and higher. However, since 0.3 ppm is the representative value of the range of doses used to ensure that the monomer concentration does not exceed the limit established by legislation, the best results obtained for this concentration of 0.3 ppm are shown.

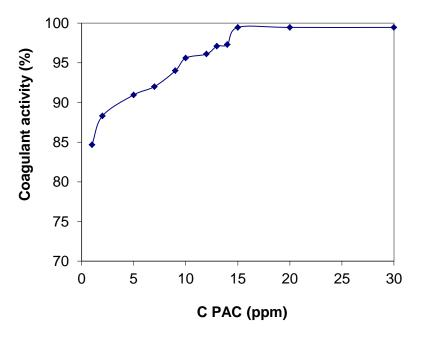


Figure 6. Jar test results for type 2water, using PAC as coagulant and 0.3 ppm of PAM

It is observed that, in all cases, coagulant activity values are above 85%. The maximum values of coagulant activity are achieved for concentrations of PAC from 15 and 20 ppm. These results agree with those obtained with the raw water type 1 shown in paragraph 3.1. These optimal values will be selected for the physical-chemical analysis of samples.

3.3.3. Results with PAC and MO

Figure 7 shows the results for the Jar tests using PAC as coagulant and MO as coadjuvant. It is observed that values of coagulant activity above 97% are reached for 15 and 20 ppm of PAC. Regarding the addition of *Moringa*, values of coagulant activity are hardly improved by the addition of *Moringa* extract at concentrations below 10 ppm, being even reduced from that concentration. However, the floc size observed is increased with the addition of coagulant-flocculant in comparison with the addition of coagulant alone.

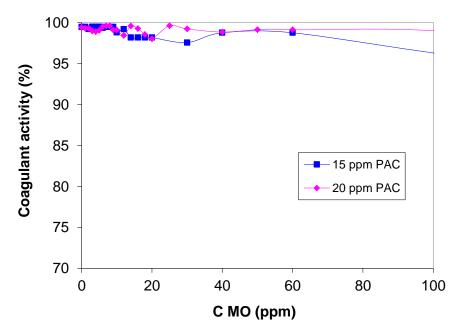


Figure 7. Jar test results for water type 2, using PAC as coagulant and a MO as coadyuvant

3.4. Physical-chemical quality of treated water from type 2 water tests

Results of Table 3 show the physical-chemical analysis performed to samples selected as best in previous trials of Jar test.

Firstly, it is observed that the presence of bentonite in type 2water increases the final turbidity in the supernatant and also parameters like color, oxidability to permanganate, aluminium concentration, absorbance at 254 nm and the potential for formation of THMs. All of these parameters are below the limits set by the RD 140/2003, except the turbidity and the potential of THMs, which are above the limit, as it happened with the type 1 raw water.

On the other hand, the addition of PAC allows to decrease the color, the absorbance at 254 nm, maintains pH, conductivity, nitrates and ammonia, increases the oxidability to

permanganate, the concentration of aluminum, and slightly the potential of THMs formation. All values remain below the limit set by the RD 140/2003, except turbidity and THMs formation potential.

Concentration (ppm)							
PAC	0 ⁽¹⁾	0 ⁽²⁾	15	20	Limit RD		
Coad.	0	0	0	0	140/2003		
Turbidity (NTU)	5.53	6.6	6.8	5.3	1		
Color (mg/L Pt-Co)	2.6	8	4	4	15		
рН	8.5	8.4	8.2	8.2	6.5-9.5		
Conductivity	999	986	981	978	2500		
(µS/cm)	,,,,	980			2000		
KMnO ₄							
Oxidability	< 0.2	1.28	1.51	1.91	5		
$(mg O_2/L)$							
Nitrites	0.01	0.03	0.02	0.02	0.1		
(mg/L)	0.01	0.03					
Amonium	0.1		<0.2	<0.2	0.5		
(mg NH ₄ /L)	0.1	< 0.2			0.5		
Aluminium (µg/L)	<25	59	174	199	200		
Absorbance at 254 nm	0.024	0.061	0.016	0.016			
THM's (μg/L)	138	141.9	152.5	157.5	100		

Table 3. Physical-chemical quality of water type 1, water type 2 and water type 2 treated with PAC

⁽¹⁾ Water type 1; ⁽²⁾ Water type 2

Finally, Table 4 shows the results obtained with the combination of coagulant and coadjuvant. First of all, it is observed that the residual turbidity values for all samples where coagulant and coadjuvant are added are below the limit set by RD 140/2003.

In relation to the addition of PAM with PAC, it is observed that all values remain similar to those of raw water type 2 and below the limit set by RD 140/2003, except for the concentration of aluminium that increases with the increase of PAC concentration, even reaching a value above the limit with 20 ppm of PAC. The addition of PAC and PAM decreases the potential of THMs formation between 9 and 20%, in comparison to the value of the raw water. This fact is not observed with the addition of coagulant alone.

PAC	0	15	20	15	15	20	Limit RD
Coad.	0	0.3 PAM	0.3 PAM	12 MO	7 MO	3 MO	140/2003
Turbidity (NTU)	1,3	0,35	0,32	0,98	0,6	0,58	1
Color (mg/L Pt-Co)	7	2	3	9	7	5	15
рН	8.4	8.2	8.1	8.0	8.1	8.1	6.5-9.5
Conductivity (µS/cm)	987	987	989	981	989	985	2500
KMnO₄ Oxidability (mg O₂/L)	1	1.3	1.2	4.9	3.7	3.1	5
Nitrites (mg/L)	0.02	0.02	0.02	<0.02	<0.02	0.03	0.1
Amonium (mg NH₄/L)	<0.1	<0.1	<0.1	<0.1	<0.1	<0.1	0.5
Aluminium (µg/L)	62	175	219	142	144	197	200
Absorbance at 254 nm	0.038	0.024	0.025	0.057	0.046	0.045	
THM's (µg/L)	162	129	147	62.5	66.5	96.4	100

Table 4. Physical-chemical quality of raw water type 2 and water treated with PAC-PAM and PAC-MO

In relation to the addition of MO with PAC, it can be seen that as concentration of PAC increases and concentration of MO decreases there is a decrease of color and turbidity. Although turbidity and color values decrease in comparison to blank, these values are higher than those obtained with the PAM-PAC combination. Anyway, they are in all cases below the limit set by the RD 140/2003.

Conductivity, pH, ammonia and nitrite values remain constant with regard to blank, and are below the limit set by the RD 140/2003. Values of permanganate oxidability and absorbance at 254 nm increase with respect to the blank, and with the increase in the concentration of *Moringa* extract added, as a consequence of the addition of organic matter coming from Moringa extract. In any case, values do not exceed the limits set by the RD 140/2003.

The value of the aluminium concentration increases with the increase of PAC concentration in the same way that happened in the case of PAC alone, or in the case of the PAM-PAC, and it is attributed to the aluminium present in PAC.

Finally, it should be noted that the combination of PAC-MO reduces the initial value of THMs formation potential of raw water, in percentages between 40.5 and 61.4%, being in all cases below the limit set by the RD 140/2003. The best results are achieved for concentrations of PAC of 15 ppm, and concentrations of *Moringa* extract of 12 and 7 ppm.

This result had not been observed in the tests made with type 1 water, nor with type 2 water. So it seems that the presence of natural betonita combined with *Moringa* extract decreases potential formation of THMs in water. This result is very useful because it allows to:

- remove the main problem associated with the use of this natural coagulant, which is the contribution of organic load to water, and which is responsible for the numerous present researches aimed to purify coagulating extract of *Moringa*.
- consider this coagulant natural as a low-cost, effective, low-toxicity alternative to the use of organic synthetic polyelectrolytes as PAM, whose use is more and more limited for the treatment of drinking water.

4. Conclusions

The main conclusions of this work are the following ones:

- Jar tests have allowed validating *Moringa oleifera* as an effective coagulant for the treatment of drinking water from natural waters.
- The increase in turbidity of raw water allows observing more clearly the effect that coagulant or coagulant/flocculant have on treated water.
- *Moringa* is less effective than PAM in the reduction of the initial turbidity of raw water and require higher concentration of PAC coagulant to produce comparable results of coagulant activity.
- In relation to the physical-chemical quality of the treated water, it is observed that tests with PAC and PAC-PAM enable to obtain (at optimum concentrations) water considered safe, with the exception of potential of trihalomethanes formation.
- Addition of PAC, bentonite or PAC-PAM combination increases or remains the potential of trihalomethanes formation in the raw water, with values above the limit set by the RD 140/2003.
- The presence of natural bentonite in water type 2 in combination with *Moringa* extract reduces the potential formation of trihalomethanes in water, up to values that allow meeting the RD 140/2003 and allows qualifying it as drinking water.

Acknowledgements

This research has been done in the framework of the project "Study of synthetic and natural coagulants susceptible of being used in the water treatment plant of "Ribarroja del Turia" (Valencia) as substitutes for polyacrylamide". The authors wish to thank the staff of the laboratory of the Department of Water Quality of the company "Aguas de Valencia" located in La Presa (Manises) for its collaboration in the water tests of this work.

References

Alfrey A.C., Legendre G.R., Kaehny W.D.; The dialysis encephalopathy syndrome, a possible aluminum intoxification. Journal of Medicinal Chemistry 294 (1976) 184-188

BOE, RD 140 /2003 Health criteria of the quality of water for human consumption in Spain. http://www.boe.es/diario_boe/txt.php?id=BOE-A-2003-3596

BOE, SCO/3719/2005 order. Spanish Ministry of Health and Consumption. Substances that can be used in drinking water treatment for human consumption. http://www.boe.es/boe/dias/2005/12/01/pdfs/A39473-39485.pdf

BOE, SAS/1915/2009 order. Spanish Ministry of Health and Social Policy. Substances that can be used in drinking water treatment for human consumption. http://www.boe.es/boe/dias/2009/07/17/pdfs/BOE-A-2009-11876.pdf

Bolto, B.A. Soluble polymers in water purification. Progr. Polym. Sci. 20 (6) 1995 987-1041

Bolto B., Gregory J. Organic polyelectrolites in water treatment. Water research 41 (2007) 2301-2324

Broekaert W.F., Cammue B.P.A., De Bolle M.F.C., Thevissen K., De Samblanx G. W., Osborn R. W. Antimicrobial Peptides from plants. Critical reviews in plant sciences 16 (1997) 297-323

California Department of Public Health. A Brief History of NDMA Findings in Drinking Water Supplies. 2006. http://ww2.cdph.ca.gov/certlic/drinkingwater/Pages/NDMAhistory.aspx.

Crapper D.R., Krishnan S.S., Dalton A.J. Brain aluminium distribution in Alzheimer's disease and experimental neurofibrillary degenaeration. Science 180 (1973) 511-513

Crapper M.D.R., Boni D.; Aluminum in human brains disease - an overview. Neurotoxicology and Teratology 1 (1980) 3-16

Charrois J.W., Arend M.W. Froese K.L., Hrudey S.E. Detecting N-nitrosamines in drinking water at nanogram per liter levels using ammonia positive chemical ionization. Environmental Science and Technology 38 (2004) 4835-4841.

Christopher, H. M., Michael P.S., Doyle G. G.; In vitro acrylamide exposure alerts growth cone morphology. Toxicology and Applied Pharmacology 131 (1995) 119-129

Criddle J. A review of the mammalian and aquatic toxicity of polyelectrolites. NR 2545 Medmenhan, Foundation for Water Research 1990

Davidson A.M., Walker G.S., Lewins A.M.; Water supply aluminum concentrations, dialysis dementia, and effects of reverse osmosis water treatment. Lancet 2 (1982) 785-787

Dearfield K.L., Abernathy C.O., Ottley S., Brantner J.H., Hayes P.F.; Acrylamide: its metabolism, developmental and reproductive effects, genotoxicity, and carcinogenicity. Mutation Research 195 (1964) 45-77

Dorea, C.C. Use of Moringa spp. seeds for coagulation: A review of a sustainable option. Water Sci. Technol. Water Supply 6(2006) 219-227

Faust A.D., Aly O.M. Chemistry of Water Treatment Butterworths, Boston (1983) pp 326-328

Ganjidoust H., Tatsumi K., Yamagishi T., Gholian R. N.; Effect of syntethic and natural coagulant on ligning removal from pulp and paper waste water. Water Science Technology 35 (1997) 286-291

Gardner M.J., Gunn A.M. (1991) Bioavailability of Al from food and drinking water. Proc. Royal Soc. Med. Round Table Series: Alzheimer's Diseases and the Environment, London, UK

Gauthier E., Fortier I., Courchesne F., Pepin P., Mortimer J., Gauvreau D. Forms in Drinking Water and Risk of Alzheimer's Disease Environmental Research 84 (2000) Section A 234-246

Gerecke A.C., Sedlak D.L. Precursors of N-nitrosodimethylamine in natural waters. Environmental Science and Tecnology 37 (2003) 1331-1336

Ghebremichael K. A., Gunaratna K.R., Henriksson H., Brumer H., Dalhammar G.; A simple purification and activity assay of the coagulant protein from Moringa oleifera seed. Water Research 39 (2005) 2338-2344

Hebert A., Forestier D., Lenes D., Benanou D., Jacob S., Arfi C., Lambolez L., Levi Y. Innovative method for prioritizing emerging disinfection-by-products (DBPs) in drinking water on the basis of their potential impact on public health. Water research 44 (2010) 3147-3165

Jahn S.A.A. Effectiveness of traditional flocculants as primary coagulants and coagulants aids for the treatment of tropical raw water with more than thousand-fold fluctuation in turbidity. Water supply 2 (1984) 8-10

Jahn S.A.A. Proper use of African natural coagulants for rural water supplies- Research in the Sudan and a guide for new projects. Deutsche Gesellschaft für Technische Zusammenarheit (GTZ). Eschborn (1986)

Jekel M.R.; (1991) Aluminum in water: How it can be removed? Use of aluminum salts in treatment. Proceedings of the International Water Supply Association. Copenhagen (Denmark)

Kaggwa R.C., Mulalelo C.I., Denny P., Okurut T.O. The impact of alum discharges on a natural tropical wetland in Uganda, Water Research 35 (2001) 795-807

Kawamura, S. Considerations on improving flocculation J. Am. Water Works Association 68 (1976) 328-336

Lee S. H., Lee S. O., Jang K. L. Lee T.H.; Microbial flocculant from Arcuadendron SP-49. Biotechnology Letters 17 (1995) 95-100

Mallevialle J., Bruchet A., Fiessinger F.; How safe are organic polymers in water treatment. Journal of American Water Works Association 76 (1984) 431-436

Mccollister D., Oyen E., Rowe V.K.; Toxicology of Acrylamide. Toxicology and Applied Pharmacology 6 (1964) 172-181

Muyibi S.A., Okuofu, C.A.; Coagulation of low turbidity surface water with Moringa oleifera seeds. International Journal of Environmental Studies 48 (1995a) 263–273

Ndabigengesere A., Narasiah K.S., Talbot B.G.; Active agents and mechanism of coagulation of turbid waters using Moringa oleifera. Water Research 29 (1995) 703-710

Njam I., Tate C., Selby D. Optimizing enhanced coagulation with PAC. A case of study. The journal of American Water Works Association 90 (1998) 88-95

Okuda T., Baes A. U., Nishijima W., Okada M.; Isolation and characterization of coagulant extracted from Moringa oleifera seed by salt solution. Water Research 35 (2001) 405-410

Rondeau V., Commenges D., Jacqmin-Gadda H. Relation between aluminium concentrations in drinking water and Alzheimer's disease: an 8-year follow-up study. American Journal of Epidemiology 152 (2000) 59–66

Rondeau V. Jacqmin-Gadda H., Commenges D. Dartigues J.F. Aluminum in drinking water and cognitive decline in elderly subjects: The Paquid Cohort American Journal of Epidemiology 154 (2001) 288-290

Sanchez-Martín J., Ghebremichael K., Beltrán-Heredia J.; Comparison of single-step and two-step purified coagulants from Moringa oleifera seed for turbidity and DOC removal. Bioresource technology 101 (2010) 6259-6261

U.S. Environmental Protection Agency. Unregulated Contaminant Monitoring Regulation (UCMR) for Public Water Systems Revisions. http://www.epa.gov/fedrgstr/EPA-WATER/2007/ January/Day-04/w22123.htm Van Benchosten., Edzwarld; Chemical aspects using aluminium salts. Hydrolytic reactions of alum and polyaluminium chloride. Water Research 24 (1990) 1519-1526

World Health Organization. (2006) Guidelines for drinking-water quality [Electronic resource]: incorporating first addeundum. In: Recommendations, third ed., Vol 1. World Health Organization, Geneva,