Document downloaded from:

http://hdl.handle.net/10251/75421

This paper must be cited as:


Casas Moreno, MDM.; Barreto Palacios, VJ.; González Carrascosa, R.; Iborra Bernad, MDC.; Andrés Bello, MD.; Martínez Monzó, J.; García-Segovia, P. (2015). Evaluation of Textural and Sensory Properties on Typical Spanish Small Cakes Designed Using Alternative Flours. Journal of Culinary Science and Technology. 13(1):19-28. doi:10.1080/15428052.2014.952475.



The final publication is available at https://dx.doi.org/10.1080/15428052.2014.952475

Copyright Taylor & Francis

Additional Information



# EVALUATION OF TEXTURAL AND SENSORY PROPERTIES ON TYPICAL SPANISH SMALL CAKES DESIGNED USING ALTERNATIVE FLOURS.

Journal:	Journal of Culinary Science & Technology
Manuscript ID:	Draft
Manuscript Type:	Original
Keywords:	Food product development, Culinary science, Sensory evaluation, Food science



### 1 ABSTRACT

The objective of this study was to evaluate the effect of wheat flour substitution by toasted corn, quinoa and sorghum flours on the overall perception and texture of typical Spanish small cakes named madeleine. In order to evaluate these characteristics, a Texture Profile Analysis (TPA) and a sensory analysis were carried out. TPA showed that the replacement of wheat flour by sorghum flour do not affected significantly texture parameters of cakes. Hedonic sensory tests were also conducted revealing that the cake prepared with sorghum flour was highly appreciated by the consumers as it got scores similar to traditional cakes made with wheat flour. 

Key words: Reformulated madeleine; consumer perception; texture; alternative

- 14 flour.

### **1. INTRODUCTION**

From a commercial perspective, the development of gluten-free cakes with texture and flavor properties similar to the conventional wheat flour may be an interesting objective. Bakery products, particularly cakes, represent as one of the most consumed foods around the world. Sponge cakes, cupcakes, muffins or traditional small cake (madeleine) are connected in the consumer's mind as a delicious product with particular organoleptic characteristics (Matsakidou et al., 2010). The worldwide market of cakes currently grows with about 1.5% a year. Challenges in this market include cost reduction, increased shelf life and quality control (Wilderjans et al., 2013). 

A cake batter is a complex colloidal system which is processed by being heat set.
The baking of cakes leads to a light, aerated structure as well as to the formation of
volatile compounds result of the Maillard reaction (Matsakidou et al., 2010).

Typical Spanish small cake (madeleine) formulation is composed of wheat flour, sugar, eggs, milk and oil. All these ingredients have different contributions to the sensory quality appreciated by consumers. Knowing interactions between ingredients is possible to predict changes on their characteristics or to reformulate new products (Baixauli Muñoz, 2007).

45 The liquid phase is an essential component of bakery products. Water is added by 46 means of milk (Chiech, 2006). The milk hydrates the starch of the flour, the swollen 47 granules began to expand and gelatinize when heated. Additionally, milk dissolves

2	
3	
5	
4	
5	
6	
7	
$\begin{array}{c} 2 \\ 3 \\ 4 \\ 5 \\ 6 \\ 7 \\ 8 \\ 9 \\ 10 \\ 11 \\ 2 \\ 3 \\ 4 \\ 5 \\ 6 \\ 7 \\ 8 \\ 9 \\ 10 \\ 11 \\ 2 \\ 12 \\ 2 \\ 3 \\ 2 \\ 2 \\ 2 \\ 2 \\ 2 \\ 2 \\ 2 \\ $	
8	
q	
10	
10	
11	
12	
40	
13	
14	
15	
10	
10	
17	
18	
10	
19	
20	
21	
22	
22	
23	
24	
25	
20	
26	
27	
20	
20	
29	
30	
21	
51	
32	
33	
24	
34	
35	
36	
27	
31	
38	
39	
10	
40	
41	
42	
43	
44	
45	
46	
47	
48	
49	
49	
50	
51	
-	
52	
53	
54	
55	
56	
57	
58	
59	
60	

48 other ingredients such as sugar, during whipping and baking (Baixauli Muñoz,49 2007).

In the baking industry, lipids provide characteristics such as tenderness, moist, mouth feel, lubricity, flavor, structure and shelf life (Baldwin et al., 1971; Stauffer, 1998; Wainwright, 1999; Ghotra et al., 2002; Rogers, 2004). The lipids promote the air incorporation during mixing, to give a softer structure and avoid a dry mouth feel. The trapped air bubbles accumulate water vapor and the gas provided by the dough improver expands (Stauffer, 1998; Lai and Lin, 2006; Oreopoulou, 2006).

56 Dough improvers are often added to flour to enhance dough elasticity and baking 57 quality, the most widely used id sodium bicarbonate. It reacts with acids to produce 58 carbon dioxide bubbles (Baixauli Muñoz, 2007).

59 Egg provides interesting functional properties, improving color and appearance to the60 final product (Conforti, 2006).

Sucrose has an important role to play in the development and maintenance of texture (Lindley, 1987). The concentration of sucrose solution in a recipe has a significant effect on the gelatinization temperature of the starch. This has been attributed to sucrose limiting water availability to starch granules and lowering of water activity (Beleia et al., 1996; Spies and Hoseney, 1982).

Flour provides structure, texture and flavor to baked products. Starch is one of the components in flour that strengthens the baked item through gelatinization (changes that starch undergoes when subjected to moist heat), and is one of the factors that contributes to crumb. Crumb is partially created during baking by the number and size of air cells produced the degree of starch gelatinization and the amount of protein coagulation (Jacobson, 1997).

Worldwide the most commonly flour used in the bakery industry is the wheat flour as its desirable baking characteristics have been attributed to gluten. In cake recipes, gluten is diluted with eggs, fat and sugar and is therefore less concentrated than in bread dough. Due to the lower viscosity of cake batter than of bread dough, less friction and thus, less energy is exerted on the gluten during mixing (Cauvain & Young, 2006). Most authors agree that in cake batter, gluten serves as a viscosity enhancing water binder (Donelson & Wilson, 1960; Wilderjans et al., 2008). Donelson and Wilson (1960) ascribed a greater importance to gluten proteins than to starch in the formation of cake structure. Although the development of a gluten network is limited in cake batter, gluten proteins may become important for cake structure during baking (Kiosseoglou & Paraskevopoulou, 2006; Wilderjans et al., 2008).

Substitution of wheat flour requires finding other flours from beans, rice and the "ancient grains" like amaranth, millet, quinoa, sorghum and teff which do not have gluten. Some of these flours such as teff, quinoa and bean do not generate the same texture, and these alternative flours can generate different flavor profiles (Wilson, 2012).

Currently, many of the gluten-free cakes that are available in the marketplace are of low quality, exhibiting poor mouth-feel and flavor (Peressini et al., 2012). The gluten- and allergen-free bakery industry typically must select from a broad range of ingredients to achieve the same level of functionality as in conventional formulas. During gluten-free baking, these ingredients need to replace the attributes that gluten lends to breads or baked products. When formulating products with gluten-free flour, moisture content is critical. If baking an item that is expected to rise and the dough is 96 dry, it will be too dense. If the dough is too moist, the rise will be good but it will
97 collapse during breaking (Martínez-Monzó et al., 2013).

In the current work the textural and sensory properties in reformulated typical small
Spanish cakes (madeleine) were studied with the aim to correlated consumer
preferences with objective physic-chemical properties.

## 102 2. MATERIALS AND METHODS

### **2.1.Flour for madeleine**

Sorghum, quinoa and toasted corn flours (Moli Muntada S.L., Barcelona, Spain)
were used like alternative flours. Wheat flour (Harinera Castellana, Medina del
Campo, Spain) was used as control.

**2.2.Batter Preparation and Baking** 

Batter was prepared from flour, sucrose (Azucarera Española, Valladolid, Spain), fresh whole milk (Grupo Leche Pascual S.A., Burgos, Spain), sodium chloride, refined vegetable oil (Koipesol, Madrid, Spain), whole eggs (La receta, Madrid, Spain) and baking powder (Martínez, Cheste, Spain). The ingredients were mixed in a Kenwood Major Classic mixer (New Lane, Havant, UK), as described by Sanz et al. (2009). The eggs white was initially whipped in the mixer for 2 min until stiff peaks form. In another bowl the egg yolk and sucrose was beaten until creamy smooth. The milk and oil were added and the batter was beaten for 2 minutes. Gradually the flour and baking powder were added to the batter. Finally the stiff egg white was added and the mixture. Baking was carried out at 150°C for 12 min in a mini combi oven steamer OES 6.06 (Convotherm, Manitowok, Eglfing, Germany). The procedure was replicated three times on separate days, and average values were Journal of Culinary Science & Technology

reported. Samples after baking were cooled to room temperature for about 1 h beforesensory and instrumental texture measurements.

### 2.3. Texture Profile Analysis (TPA)

TPA was performed using a Texture Analyzer Model TA-XTplus (Stable Micro Systems, Ltd., England). An aluminum cylindrical probe was used in a compression test to compress each sample to 35% of its original height with a cross head speed of 20 mm s-1, compression force of 10 N. The Texture Exponent Lite 32 (Vs. 4.9.8.0) software program was used to quantify parameters: hardness (g), adhesiveness (g x s), springiness, cohesiveness, gumminess and chewiness.

# 2.4.Sensory Analysis

On the sensory analysis, 87 panelists aged from 17 to 25 were recruited in
Universitat Politècnica de València. Panelists tasted and described attributes:
appearance, color, flavor, sponginess, texture, taste, after-taste, global acceptance.

For samples were examined (1 control and 3 alternative flours) in one hour session. Each attribute was rated on a nine-point hedonic scale ranging from 1 (dislike extremely) to 9 (like extremely). Madeleine samples were coded with 3-digit random numbers and presented monadically. Samples were presented following a balanced complete block design. Water was provided for rinsing during the session.

### 2.5.Statistical Analysis

All determinations were made in triplicate. Data were analyzed using one-way
analysis of variance. The mean comparison was carried out using Statgraphic
Centurion XVI (Statpoint Technologies, Inc., Warrenton, Virginia, USA).

#### **3. RESULTS AND DISCUSION**

URL: http://mc.manuscriptcentral.com/wcsc Email: rharring@uark.edu

# **3.1.Texture**

145 Changes in texture obtained from TPA of madeleine with wheat and alternative flour 146 are shown in Fig.1. Means with same letters in same attribute are not significantly 147 different (p>0.05). Each texture parameters were described separately and then a 148 comparison was made between madeleine prepared with wheat flour and those made 149 with alternative flours.

Springiness, noted as elasticity, reflects how much the structure of tested gel is broken down by the initial compression. High springiness gel results in few large pieces during the first TPA compression whereas low springiness gel results in more small pieces (Lau et al., 2000). Cohesiveness measures the difficulty of breaking down the internal structure of gel. Gumminess, as the product of hardness and cohesiveness, usually is a complementary parameter of hardness (Zhu et al., 2008).

156 The parameters hardness and gumminess did not result in statistically significant 157 differences (p>0.05) between different flours analyzed. Although, in both 158 parameters, the values were lower in sorghum formulations.

159 Quinoa flour showed significant differences ( $p \le 0.05$ ) in chewiness compared to 160 wheat.

161 Instrumental adhesiveness show statistically significant difference (p≤0.05) between
162 toasted corn and other flours.

163 Cohesiveness results showed significant differences ( $p \le 0.05$ ) for the different flours.

164 Toasted corn and sorghum madeleine were less cohesive than others; it would 165 explain the values obtained in the sensory results where these samples were less 166 valued in mouth texture. 167 Non-significant differences were found in all textural attributes between sorghum168 and control wheat madeleines.

**3.2.Sensory Analysis** 

170 In the sensory tests, fifty-four percent of the participants were female and the 171 subjects were between 17 and 25 years old. Table 1 presents the basic statistics 172 referring to the data collected using the 9-point scale.

173 In all attributes evaluated, wheat flour madeleine was the highest scored. Those 174 results were expected as wheat flour is widely used in the bakery industry and the 175 consumers are related with its sensory characteristics.

176 Organoleptic evaluation of madeleine, as shown in fig. 2, revealed that, to the global 177 acceptance, wheat madeleine achieved higher scores  $(7.01\pm1.44)$ , followed by 178 sorghum  $(5.85\pm1.41)$ , quinoa  $(5.79\pm1.66)$  and toasted corn  $(4.78\pm1.71)$ .

Sorghum was second on preference. This result must be correlated with obtained in
textural properties since the difference in the TPA between sorghum and wheat flour
did not reach statistical significance (p>0.05).

Color in sorghum flour madeleine was more dark brown than wheat flour. These differences were statistically significant (p < 0.05) by consumers. Dark colors from black or tannin-containing sorghum varieties might be advantageous in products for the health market (Rooney and Awika, 2005) or in countries where dark, rye-based bread is common (e.g. Germany or Eastern Europe). In such communities, usually "dark" is associated with "healthy" (Taylor et al., 2006). Brannan et al. (2001) found that consumers did accept the color and appearance of a lighter-colored sorghum muffin, resembling a plain or maize muffin as well as a dark brown one, resembling a chocolate, pumpernickel or dark bran muffin.

Whereas appearance, color and sponginess of quinoa and wheat formulations did not differ significantly (p>0.05), taste and after-taste were lower scored for quinoa. This flour has a characteristic flavor not easily recognized by the consumers. Mastromatteo et al. (2011) found that the quinoa constituents bring about a bitter taste that affects negatively the overall acceptability of non-conventional gluten-free fresh and dry pasta.

197 Panelist perceived significant differences (p>0.05) among sponginess provided by198 the different flours.

199 Consumers expressed their willingness to purchase, intention to consume and 200 recommend each muffin formulation using a dichotomy scale (Fig 3). Consumer 201 were more willing to consume and purchase wheat madeleine (71.3%), followed by 202 sorghum (35.6%), quinoa (31.0%) and toasted corn (14.9%). The highest percentage 203 of positive responses in alternative madeleines belongs to sorghum flour, additionally 204 to the highest overall sensory score by consumers and a similar texture than the 205 wheat madeleines.

### **4. CONCLUSIONS**

The obtained results seem to be a good compromise for the choice of products that bring benefits to sensible populations (as celiac). As substitutes of wheat flour in madeleines production, both sorghum and quinoa flours could be a suitable alternative to conventional madeleines based on their organoleptic and textural properties. These results suggest an opportunity for bakery industry to the introduction of new innovative health products through the use of sorghum flour and other alternative flours.

215	
216	5. ACKNOWLEDGEMENT
217	Authors want to acknowledge to Molí Muntada S.L (Barcelona, Spain) for their
218	collaboration in this work.
219	
220	6. REFERENCES
221	• Baixauli Muñoz, R. 2007. Influence of the addition of a functional ingredient
222	on the quality of a bakery product. Rheological and textural aspects and its
223	relation to the sensory acceptability. PhD Thesis, October 2007.
224	• Baldwin, R.R. Baldry, R.P. Johansen, R.G. (1971). Fat systems for bakery
225	products. Journal of the American Oil Chemists' Society, 49, 473-477.
226	• Beleia, A. Miller, R.A. Hoseney, R.C. (1996). Starch gelatinization in sugar
227	solutions. <i>Starch, 48</i> , 259-262.
228	• Brannan, G.L. Setser, C.S. Kemp, K.E. Seib, P.A. Roozeboom, K. (2001).
229	Sensory characteristics of grain sorghum hybrids with potential for use in
230	human food. Cereal Chemistry, 78, 693–700.
231	• Cauvain, S. P., & Young, L. (2006). Baked products: Science, technology and
232	practice. Oxford, UK: Blackwell Publishing.
233	• Chiech, C. (2006). Water. In: Hui. Y.H.(Ed) Bakery products: Science and
234	Technology (1st ed). Iowa: Blackwell Publishing
235	• Conforti, F.D. (2006). Cake Manufacture. In: Hui. Y.H.(Ed) Bakery products:
236	Science and Technology (1 <sup>st</sup> ed). Iowa: Blackwell Publishing.
237	• Donelson, D. H., & Wilson, J. T. (1960). Effect of the relative quantity of
238	flour fractions on cake quality. Cereal Chemistry, 37, 241-262.

	239	• Gallagher, E. Gormley, T.R. Arendt, E.K. (2004). Recent advances in the
	240	formulation of gluten-free cereal-based products. Trends in Food Science and
	241	Technology, 15, 143-152.
) 	242	• Ghotra, B.S. Dyal, S.D. Narine, S.S. (2002). Lipid shortenings: a review.
3	243	Food Research International, 35, 1015-1048.
+ 5 8	244	• Hager, A.S. Wolter, A. Czerny, M. Bez, J. Zannini, E. Arendt, E.K. Czerny,
3	245	M. (2012). Investigation of product quality, sensory profile and ultrastructure
)	246	of breads made from a range of commercial gluten-free flours compared to
2 2	247	their wheat counterparts. European Food Research and Technology, 235,
3 1 5	248	333-344.
) ) 7	249	• Jacobson, K.A. (1997). Whey protein concentrates as functional ingredients
3	250	in baked goods. Cereal Foods World, 42(3), 138-141.
)	251	• Kiosseoglou, V., & Paraskevopoulou, A. (2006). Eggs. In Y. H. Hui, H.
2 3 1	252	Corke, I. De Leyn, W. Nip, & N. Cross (Eds.), Bakery products: Science and
5	253	technology (pp. 161e172). Oxford, UK: Blackwell Publishing.
7 }	254	• Lai, H.M., Lin, T.C. (2006). Bakery products: science and technology. In:
) )	255	Hui. Y.H. (ed). Bakery products: Science and Technology.(1sted). Iowa:
 <u>2</u> 3	256	Blackwell Publishing.
, 1 5	257	• Lau, M.H. Tang, J. Paulson, A.T. (2000). Texture profile and turbidity of
) 7	258	gellan/gelation mixed gels. Food Research International, 33, 665-671.
3	259	• Lindley, M.G. (1987). Sucrose in baked products. Nutrition Bulletin, 12(1),
)   >	260	41-45.
- 3 4		
-		

1	
2	
3	
4 5	
3 4 5 6 7	
0 7	
/ 0	
8	
9	
10	
10	
12	
10	
14	
16	
17	
18	
19	
20	
21	
22	
23	
24	
9 10 11 12 13 14 15 16 17 18 19 20 21 22 32 4 25 26 27 28 9 30 132 33 4 35 36 37 38 39	
26	
27	
28	
29	
30	
31	
32	
33	
34	
35	
36	
37	
38	
39	
40	
41	
42	
43	
44	
45	
46	
47	
48	
49	
50	
51	
52	
53	
54	
55	
56	
57	
58	
59	
60	

261	•	Martínez-Monzó, J. García-Segovia, P. Alborns-Garrigos, J. (2013). Trends				
262		and innovations in bread, bakery and pastry. Journal of Food Science and				
263		Technology, 11(1), 56-65.				

264	•	Mastromatteo, M. Chillo, S. Iannetti, M. Civica, V. Del Nobile, M.A. (2011).
265		Formulation optimization of gluten-free functional spaghetti based on quinoa,
266		maize and soy flours. International Journal of Food Science and Technology,
267		46, 1201-1208.

- Matsakidou, A. Blekas, G. Paraskevopoulou, A. (2010). Aroma and physical
   characteristics of cakes prepared by replacing margarine with extra olive
   virgin olive oil. *Food Science and Technology*, 43(6), 949-957
- Oreopoulou, V. (2006). Fat replacers. En: Hui. Y.H. (Ed). *Bakery products: Science and Technology* (1<sup>a</sup> ed). Iowa: Blackwell Publishing.
- Peressini, D. Pin, M. Sensidoni, A. (2012). Rheology and breadmaking
   performance of rice-buckwheat batters supplemented with hydrocolloids.
   *Food Hydrocolloids*, 25, 340-349.
- Rogers, D. (2004). Functions of fats and oils in bakery products. *Inform AOCS*, *15*, 572-574.
- Rooney, L.W. Awika, J.M. (2005). Overview of products and health benefits
  of specialty sorghums. *Cereal Foods World*, 50, 109–115.
- Sanz, T. Salvador, A. Baixauli, R. Fiszman, S.M. (2009). Evaluation of four
   types of resistant starch in muffins. II. Effects in texture, color and consumer
   response. *European Food Research and Technology*, 229, 197-204.
- Spies, R. D. Hoseney, R. C. (1982). Effect of sugars on starch gelatinisation.
   *Cereal Chemistry*, 59, 128-131.

1		
2 3		
4	285	• Stauffer, C.E. (1998). Fats and oils in bakery products. Cereals Food World,
5	205	• Stauner, C.L. (1996). I als and ons in bakery products. Cereals roba worka,
6	286	<i>43</i> , 120-126.
7		
8 9	287	• Taylor, J.R.N. Schober, T.J. Bean, S.R. (2006). Novel food and non-food
9 10		- <b></b> ,
11	288	uses for sorghum and millets. Journal of Cereal Science, 44, 252-271.
12		
13	289	• Wainwright, B. (1999). Oil and fats for the baking industry. Cereal Foods
14		
15	290	World, 44, 16-19.
16 17		
18	291	• Wilderjans, E., Pareyt, B., Goesaert, H., Brijs, K., & Delcour, J. A. (2008).
19		
20	292	The role of gluten in a pound cake system: a model approach based on
21		
22	293	gluten-starch blends. Food Chemistry, 110, 909-915.
23 24		
25	294	• Wilderjans, E. Luyts, A. Brijs, K. Delcour, J.A. (2013). Ingredient
26	205	
27	295	functionality in batter type cake making. Trends in Food Science and
28	206	Technology 20 6 15
29 20	296	Technology, 30, 6-15.
30 31	297	• Wilson, R.L.W. (2012). How the cookie crumbles: a case of study of gluten-
32	291	• witson, K.L. w. (2012). How the cookie crumoles. a case of study of gruten-
33	298	free cookies and random utility. American Journal of Agricultural
34	290	nee cookies and fundom utility. Interican sournal of fighteananta
35	299	<i>Economics</i> , 94(2): 576-582.
36 37	_,,	
38	300	• Zhu, J.H. Yang, X.Q. Ahmad, I. Li, L. Wang, X.Y. Liu, C. (2008).
39		
40	301	Rheological properties of K-carrageenan and soybean glycinin mixed gels.
41		
42	302	Food Research International. 41, 219-228.
43 44		
45	303	
46		
47		
48		
49 50		
50 51		
52		
53		
54		
55 56		
56 57		
<u>.</u> .		

58 59


60

#### Table 1.- Sensory scores of madeleine formulated with different flours.

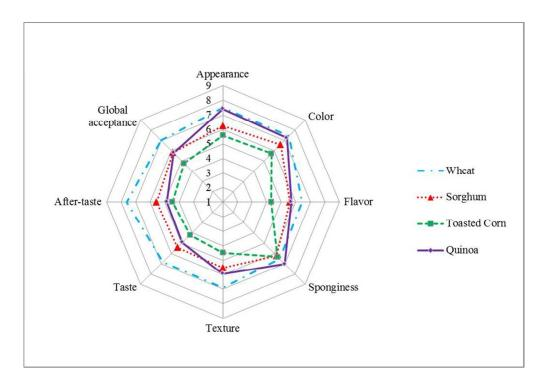
Attributes	Formulations			
Autodies	Wheat	Sorghum	Toasted corn	Quinoa
Appearance	$7.48 \pm 1.24^{a}$	6.25±1.59 <sup>b</sup>	5.59±1.66 <sup>c</sup>	7.41±1.28 <sup>a</sup>
Color	$7.40{\pm}1.26^{a}$	6.60±1.43 <sup>b</sup>	$5.72 \pm 1.82^{c}$	7.22±1.39 <sup>ab</sup>
Flavor	6.43±1.61 <sup>a</sup>	5.60±1.91 <sup>b</sup>	4.32±2.03 <sup>c</sup>	$5.69 \pm 1.94^{ab}$
Sponginess	$6.51 \pm 1.68^{abc}$	$6.21 \pm 2.02^{b}$	6.31±1.71 <sup>abc</sup>	7.01±1.75 <sup>c</sup>
Texture	6.91±1.63 <sup>a</sup>	5.51±1.89 <sup>b</sup>	4.47±1.96 <sup>c</sup>	$5.93 \pm 1.96^{b}$
Taste	6.83±1.80 <sup>a</sup>	5.40±1.90 <sup>b</sup>	4.20±2.12 <sup>c</sup>	4.94±2.19 <sup>bc</sup>
After-taste	6.68±1.75 <sup>a</sup>	5.56±1.90 <sup>b</sup>	4.46±2.20 <sup>cd</sup>	$4.84{\pm}2.15^{bd}$
Global acceptance	7.01±1.44 <sup>a</sup>	5.85±1.41 <sup>b</sup>	4.78±1.71 <sup>c</sup>	5.79±1.66 <sup>b</sup>

Means with the same letters in the same attributes indicate samples that do not differ 

significantly (p>0,05). These results were obtained using the One-Way ANOVA.







Radar chart of attributes evaluated 175x121mm (150 x 150 DPI)

URL: http://mc.manuscriptcentral.com/wcsc Email: rharring@uark.edu

